

# Product Review

CustomerNo

1STOP

20DAYS

56CORTA

58VWR

63BOOT

63R3LA

63R3SAF

63WHEAT

Q5TRAF

ProductLine

ACCS

ALWBND

APSM

FLG

GTR

HDW

JCKT

PNT

ItemCode - ...

#1A FLAG

#1B FLAG

#1C FLAG

#1D FLAG

/C

/CC FEE

/DROP SHIP FEES

/HOUSE

/INC

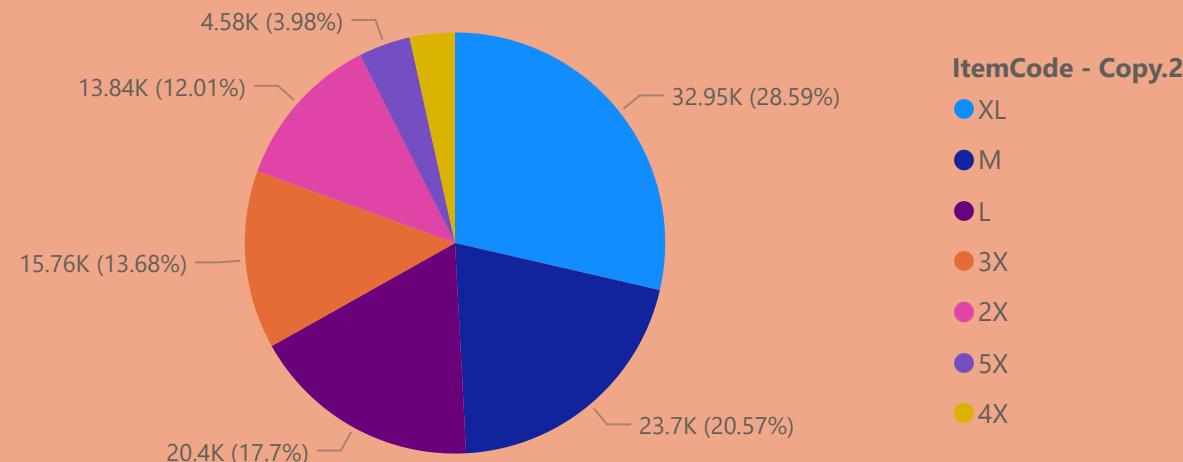
Year, Month

2020

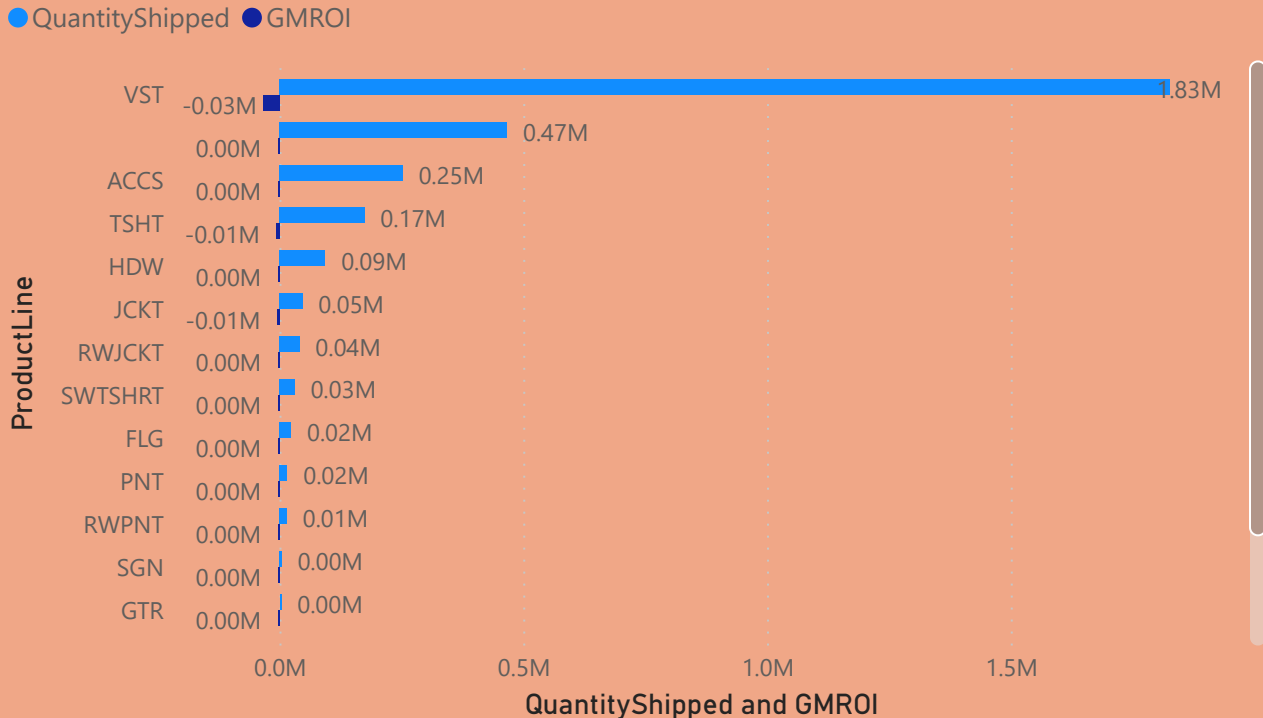
2021

2022

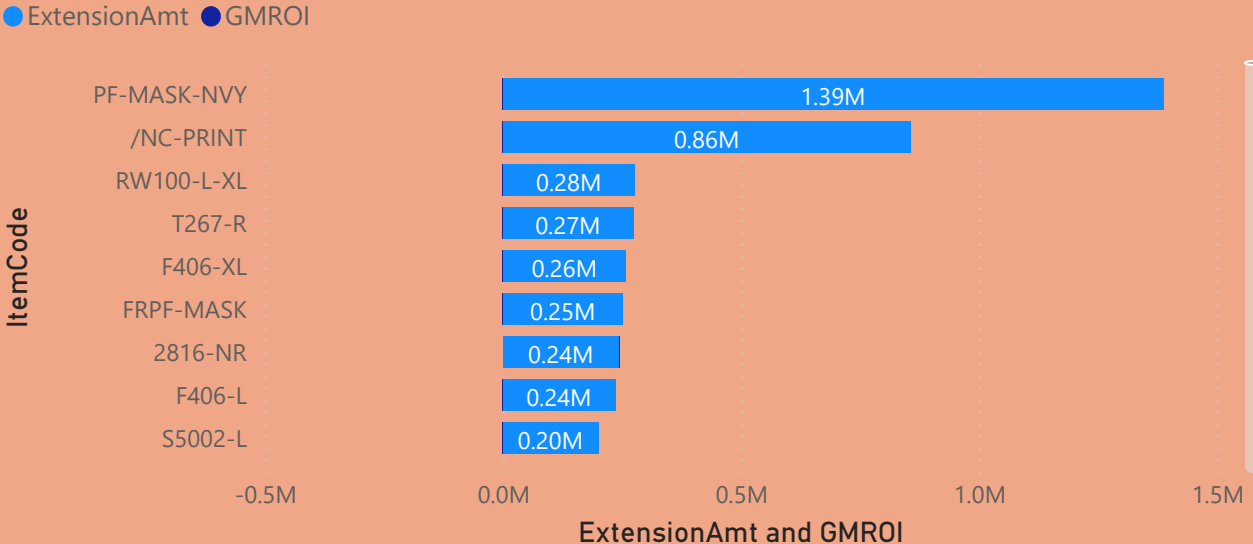
Count of ItemCode - Copy.2 and QuantityShipped by ItemCode - Copy.2



QuantityShipped, GMROI, Count of UnitPrice and Count of QuantityShipped by ProductLine



ExtensionAmt and GMROI by ItemCode



3002459

QuantityShipped

29,663,234

ExtensionAmt

# Product Review

CustomerNo

1STOP

20DAYS

316SOL

56CORTA

58VWR

63BOOT

63R3LA

63R3SAF

63R3SW

ProductLine

ACCS

ALWBND

APSM

FLG

GTR

HDW

JCKT

PNT

ItemCode - ...

#1A FLAG

#1B FLAG

#1C FLAG

#1D FLAG

/BILLTO

/C

/CC FEE

/DROP SHIP FEES

/HOUSE

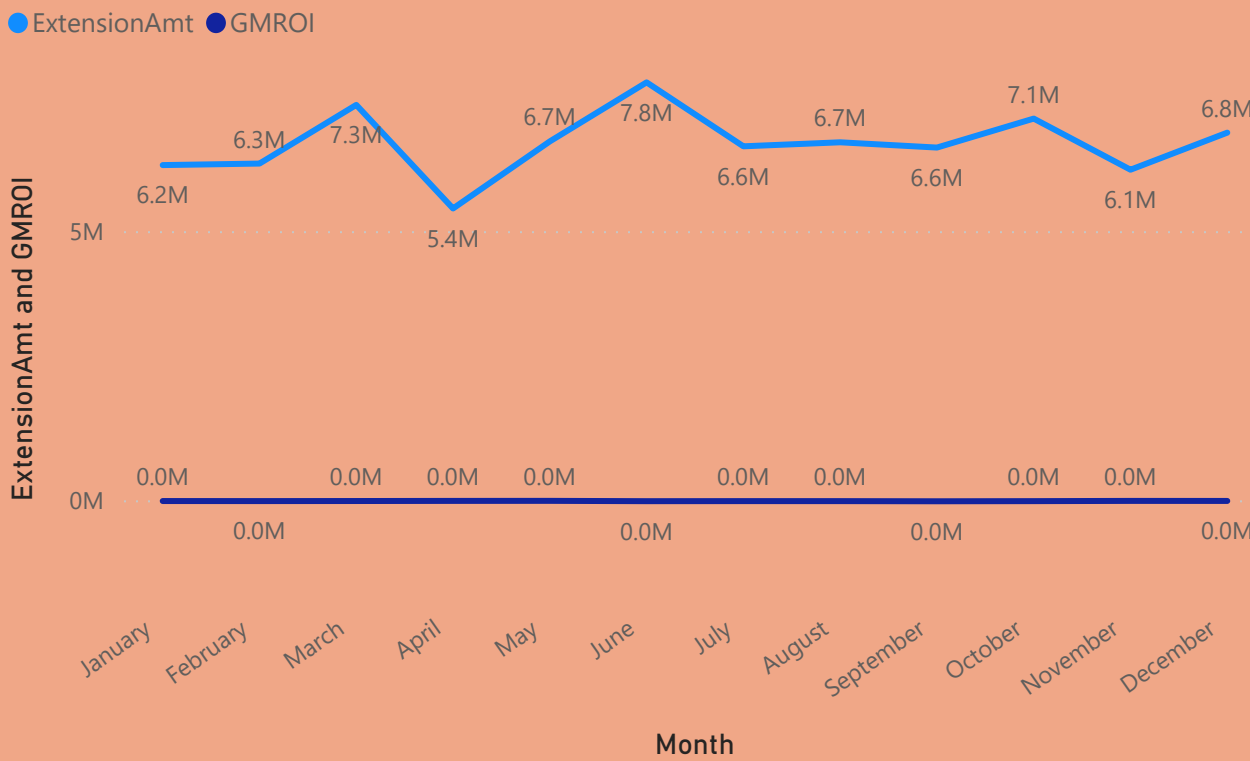
Year

2020

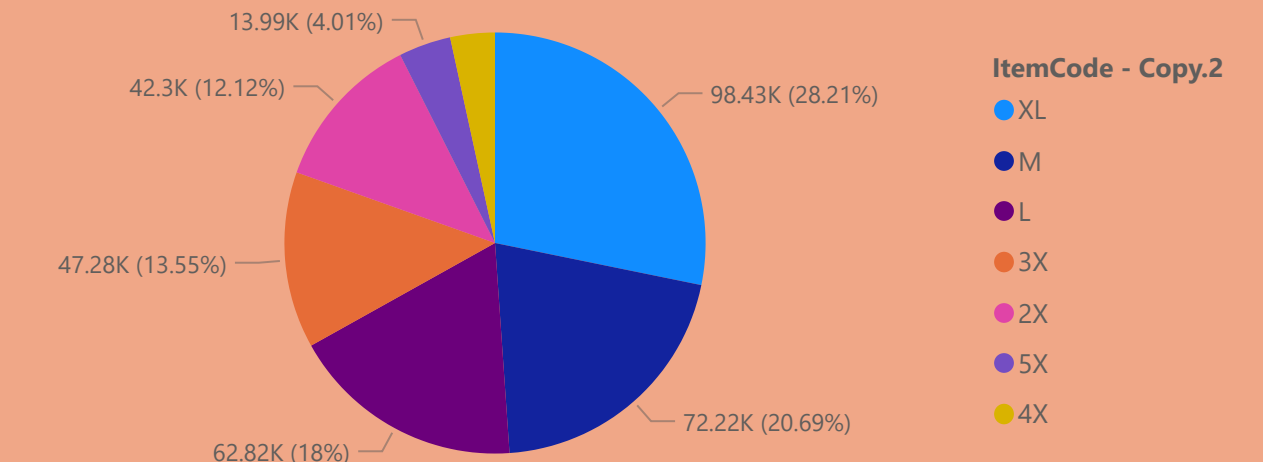
2021

2022

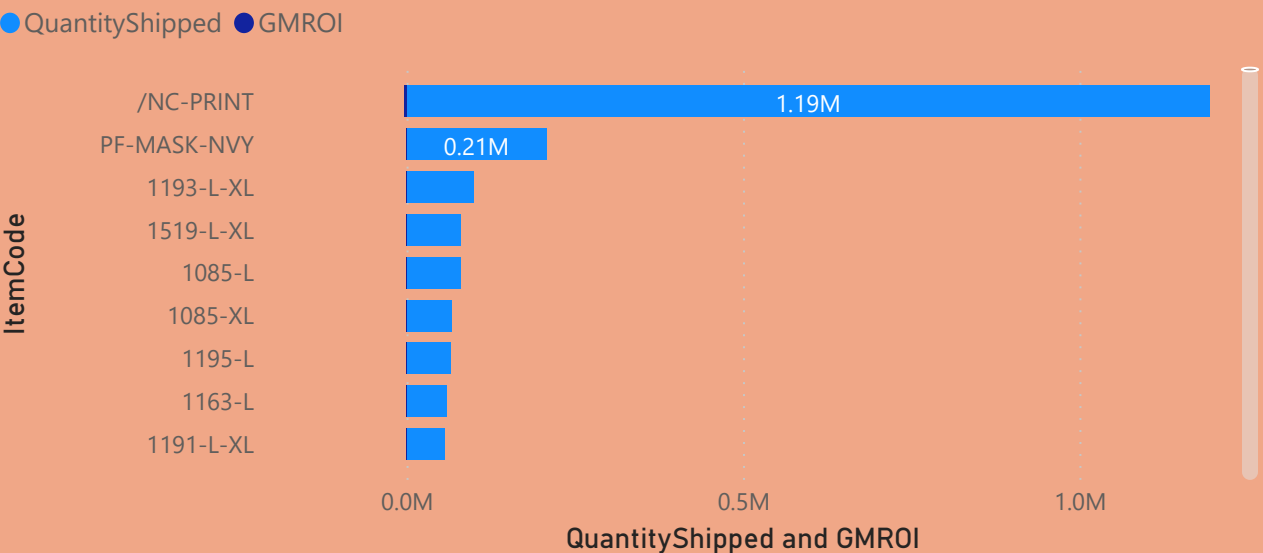
ExtensionAmt and GMROI by Month



Count of ItemCode - Copy.2 by ItemCode - Copy.2



QuantityShipped and GMROI by ItemCode



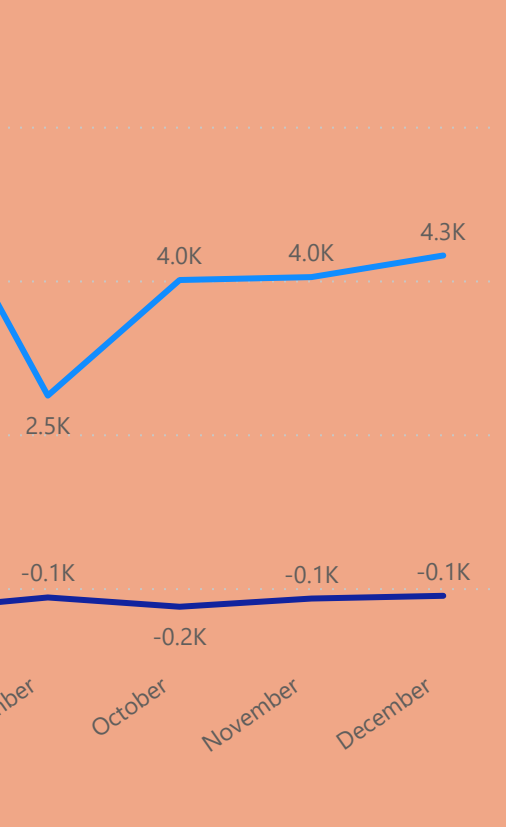
7540008  
QuantityShipped

79.52M  
ExtensionAmt

# Product Review

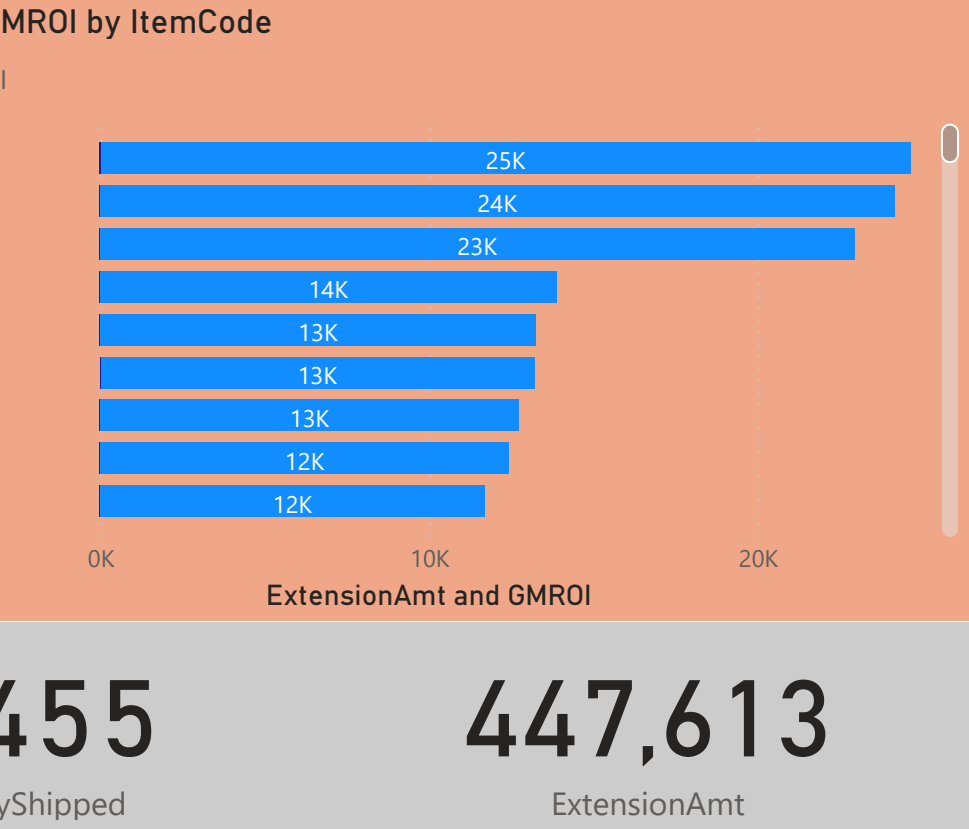
Month	QuantityShipped (K)	GMROI (K)
April	2.0K	0.0K
May	1.4K	-0.1K
June	3.9K	-0.2K
July	2.7K	-0.1K
August	5.6K	-0.3K
September	3.6K	-0.2K

ItemCode	Count	Percentage
1003	30.66%	30.66%
712	21.77%	21.77%
524	16.02%	16.02%
410	11.11%	11.11%
298	9.11%	9.11%
100	3.06%	3.06%




### ExtensionAmt and Count of ExtensionAmt by SKU

SKU	ExtensionAmt	Count	Percentage
JS152	86519.85	19.33%	19.33%
S5702	52596.47	11.75%	11.75%
1580	46365.45	10.36%	10.36%
F587	34704.2	7.75%	7.75%
1715	33917.11	7.58%	7.58%
S5008Z	33099.64	7.39%	7.39%
JS132	29724.11	6.64%	6.64%
B129	2465.11	5.52%	5.52%
3173	2109.11	4.71%	4.71%
15746.11	15746.11	3.52%	3.52%
14330.9	14330.9	3.2%	3.2%
11270.03	11270.03	2.52%	2.52%
5560.1	5560.1	1.24%	1.24%



ItemCode	ExtensionAmt (K)	GMROI
1580-L-XL	25K	0.05
JS152-XL	24K	0.05
JS152-L	23K	0.05
JS152-2X	14K	0.05
S5702-L	13K	0.05
F587-XL	13K	0.05
JS152-M	13K	0.05
S5702-XL	12K	0.05
B129-L-XL	12K	0.05



QuantityShipped

ExtensionAmt

# Product Review

Cust...

56CORTA

63R3SAF

95TRAFF

ABATIX2

ABCO

ACE

ACMECSC

ADFORM

AED

Product...

JCKT

SWTSHRT

TSHT

VST

SKU

1584

9700

9710

B108

B109

B110

B111

B150

B152

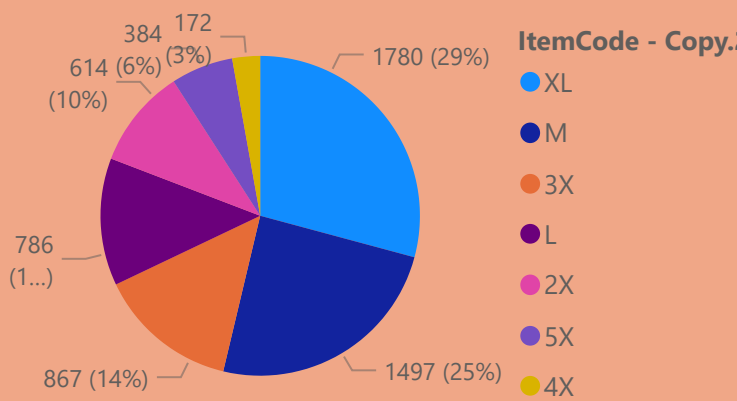
Year

2020

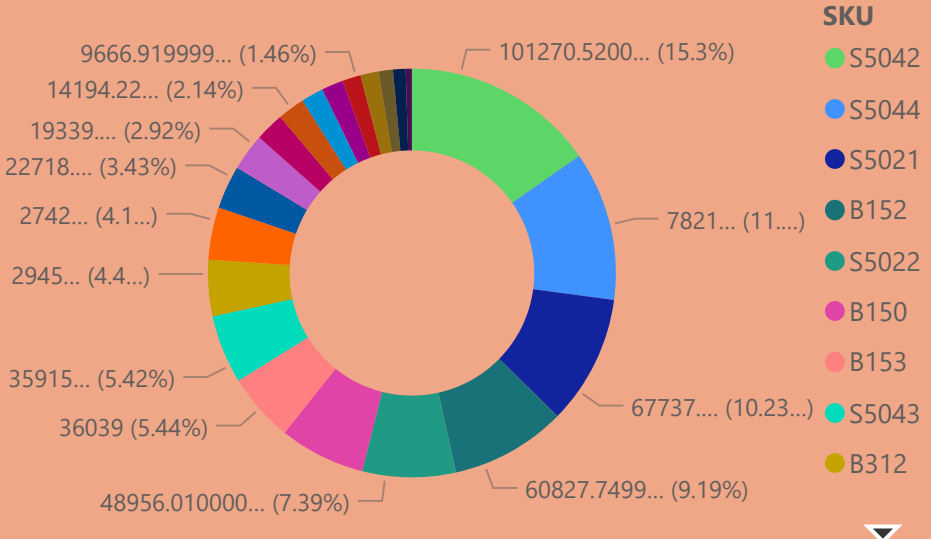
2021

2022

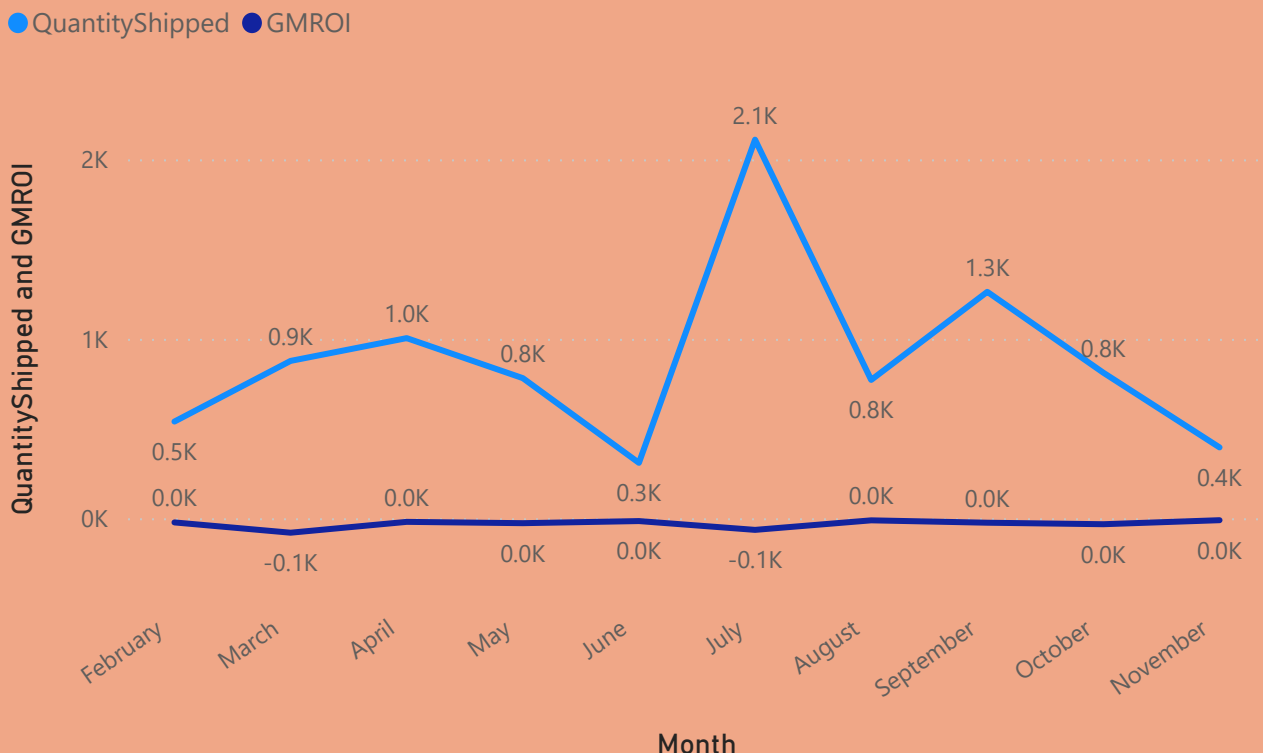
Count of ItemCode - Copy.2 by ItemCode - Copy.2



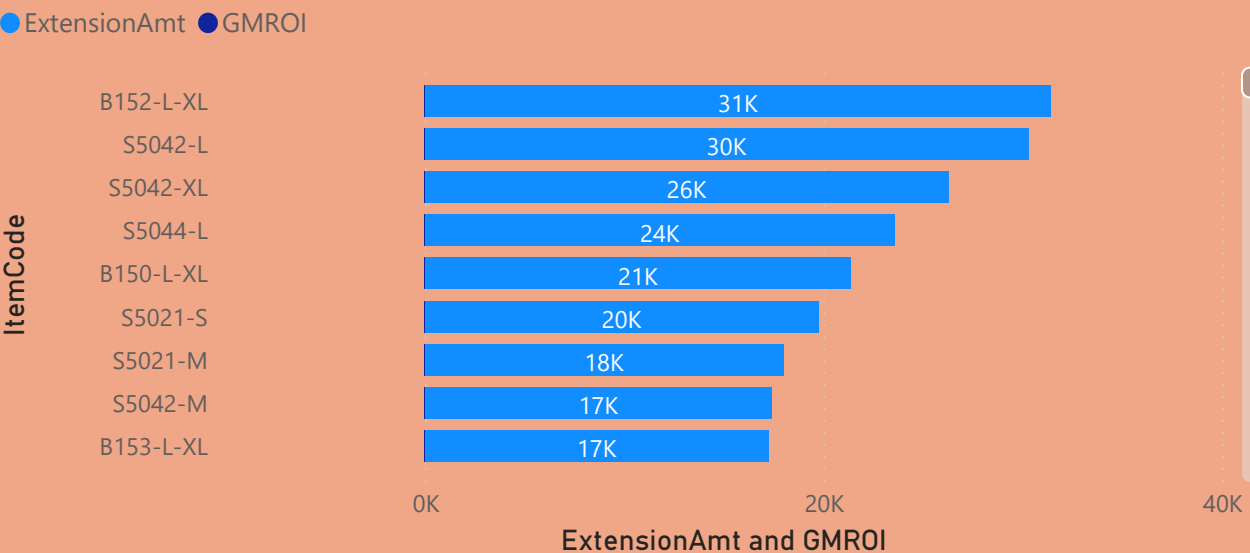
Revenue and Count of QuantityShipped by SKU



QuantityShipped and GMROI by Month



ExtensionAmt and GMROI by ItemCode



41585

QuantityShipped

662,057

ExtensionAmt

# Product Review

Year, M...

2020

2021

2022

Custo...

63R3SAF

ABCO

ADFORM

ADWEAR

AIA

AIRGAS5

AIRGAS6

ALASKAE

ALLIASA

Produ...

JCKT

PNT

RWPNT

SWTSHRT

TSHT

VST

SKU

1580

1581

1584

1715

3173

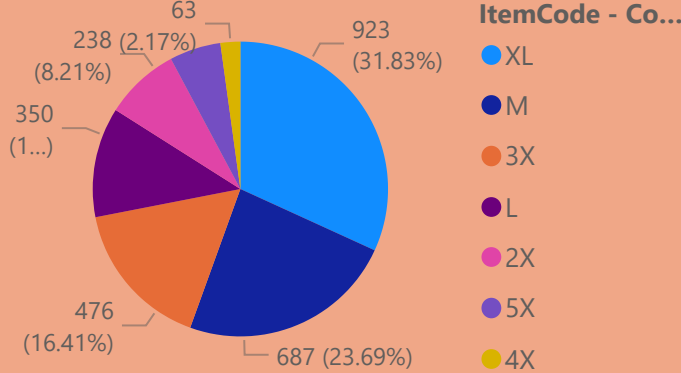
9700

9710

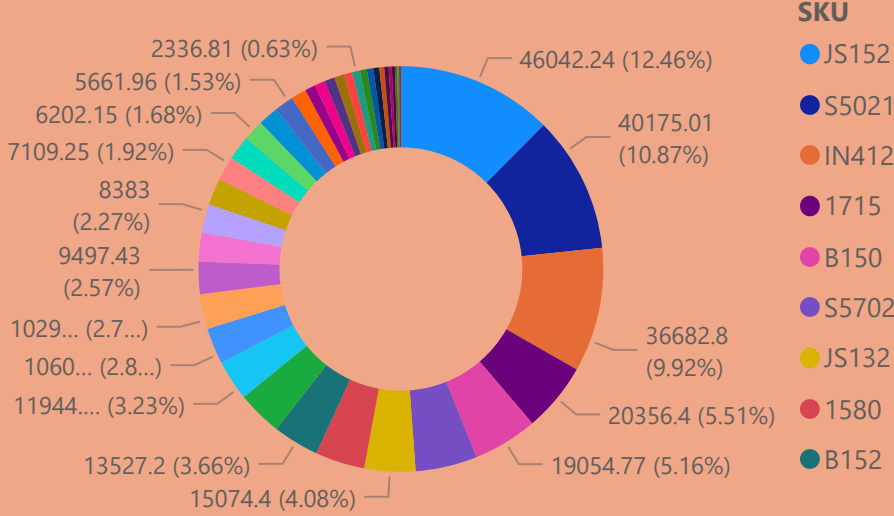
B108

B100

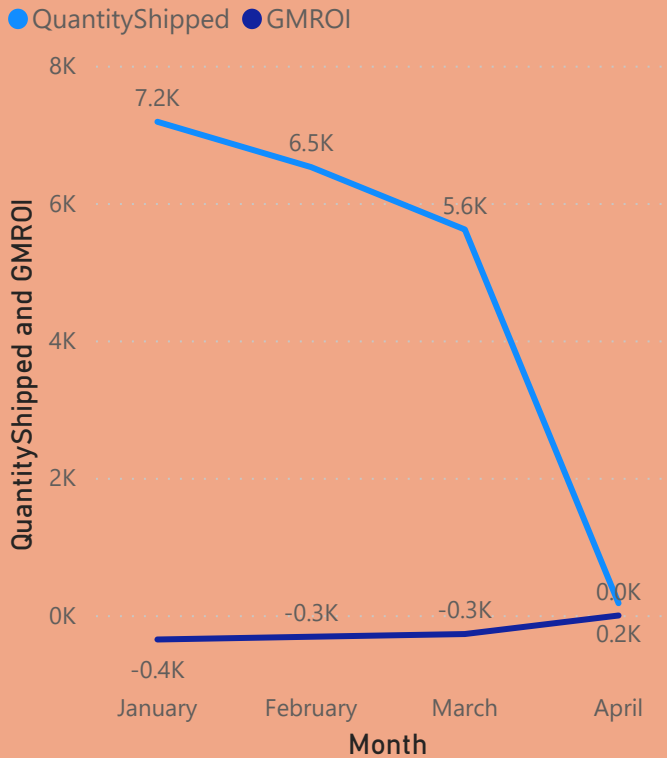
Count of ItemCode - Copy.2 by ItemCode - Copy.2



ExtensionAmt and Count of QuantityShipped by SKU

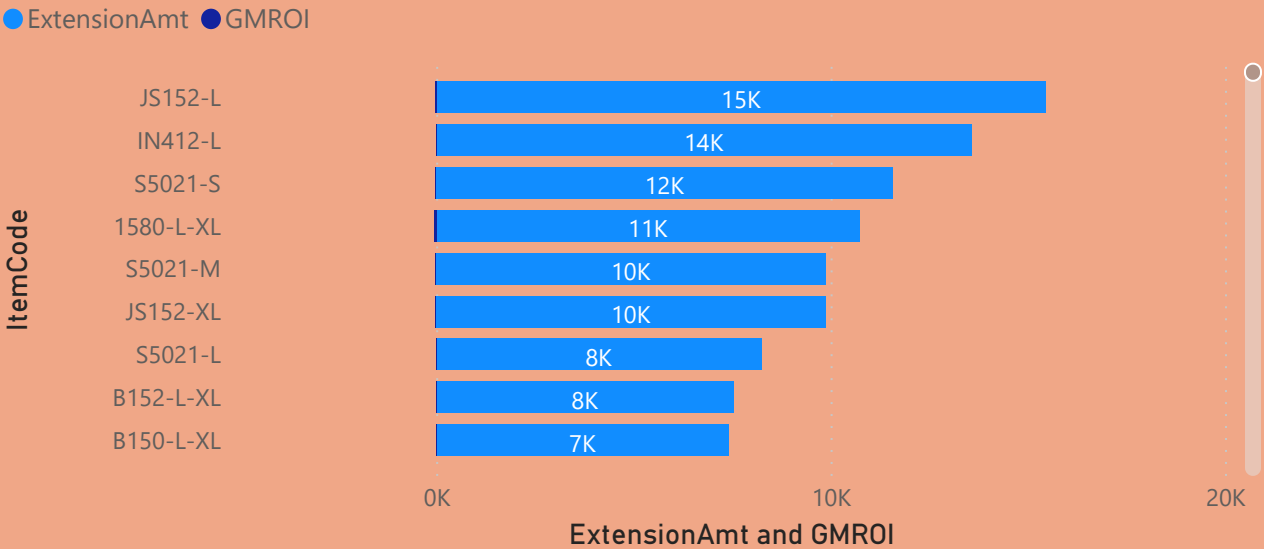


QuantityShipped and GMROI by Month



Year	Month	QuantityShipped
2022	April	174
2022	March	5615
2022	February	6523
2022	January	7183
Total		19495

ExtensionAmt and GMROI by ItemCode



19495

QuantityShipped

369,608

ExtensionAmt

# Product Review

Custo...

Produ...

SKU

56CORTA

JCKT

1580

63R3SAF

PNT

1581

95TRAFF

RWPNT

1584

ABATIX2

SWTSHRT

1715

ABCO

TSHT

3173

ACE

VST

9700

ACMECSC

9710

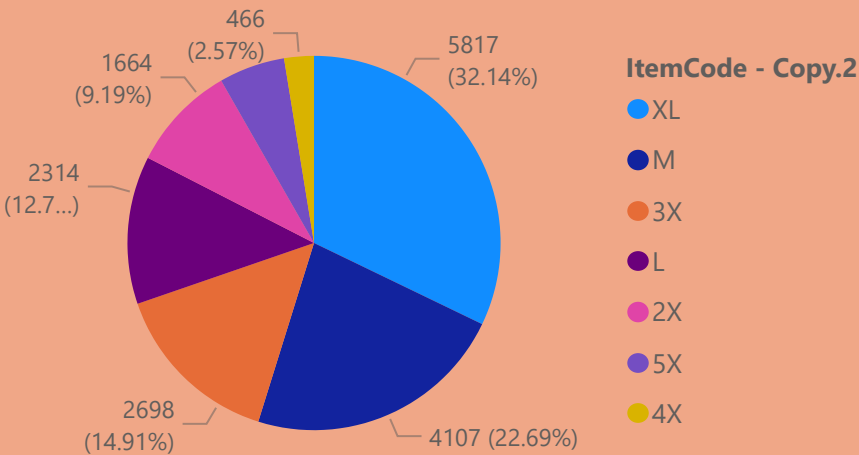
ADFORM

B108

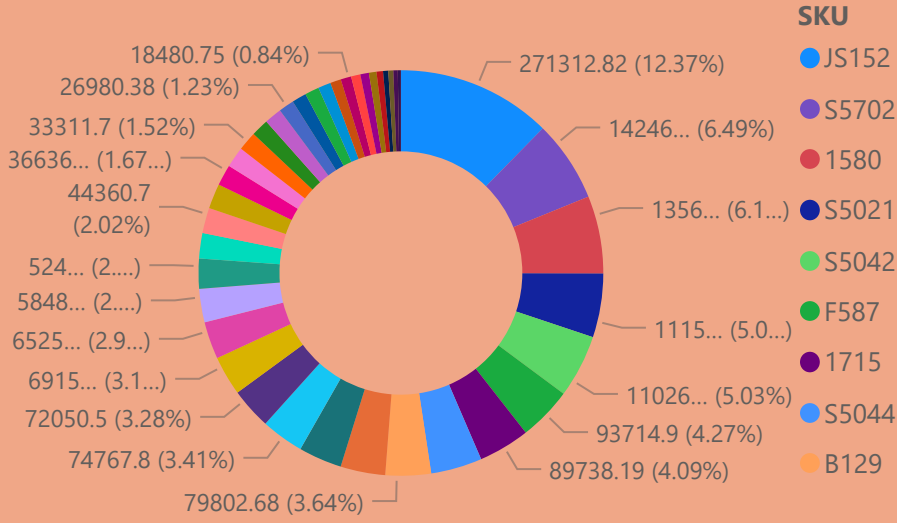
ADVCLIPP

B100

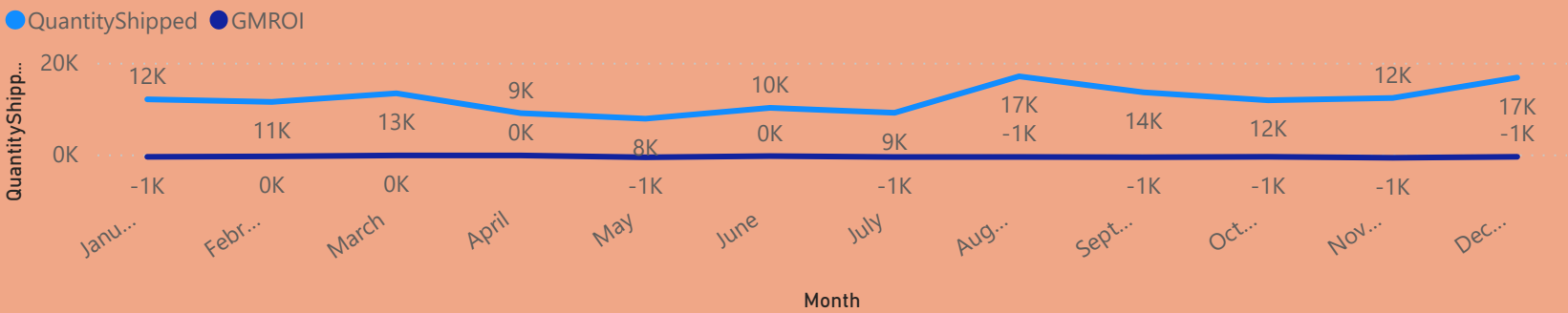
Count of ItemCode - Copy.2 by ItemCode - Copy.2



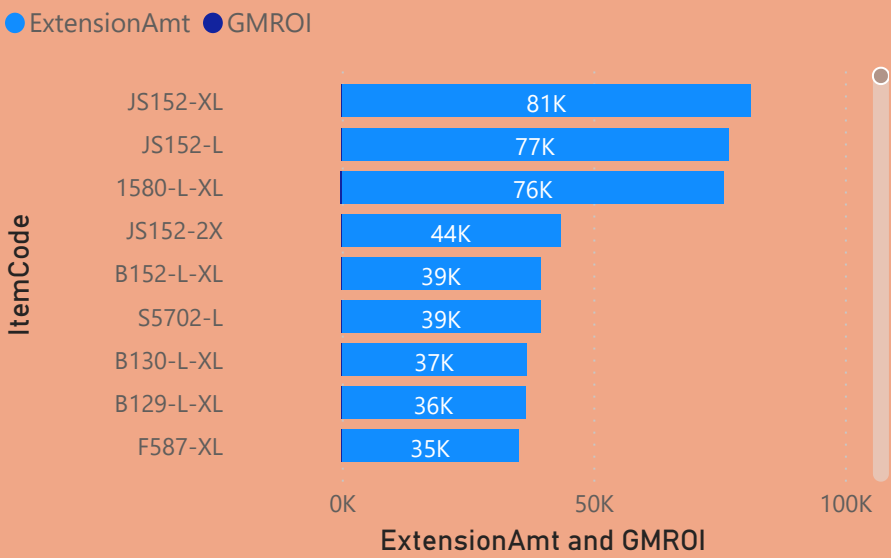
ExtensionAmt and Count of QuantityShipped by SKU



QuantityShipped, GMROI and ExtensionAmt by Month



ExtensionAmt and GMROI by ItemCode



Year	Month	QuantityShipped	ExtensionAmt	CostofSalesAmt	Gross Margin	Gross Margin(%)	Inventory Turns Ratio	Inventory
2020	April	2029	26,247.92	87,837.14	-61,589.22	-2.35	48.95	
2020	May	1358	14,654.73	114,238.22	-99,583.49	-6.80	63.67	
2020	June	3873	41,488.98	305,350.75	-263,861.77	-6.36	170.18	
2020	July	2672	37,306.03	197,491.00	-160,184.97	-4.29	110.07	
2020	August	5645	73,405.30	510,449.62	-437,044.32	-5.95	284.49	
2020	September	2838	42,144.94	242,759.66	-200,614.72	-4.76	135.30	
2020	October	4068	70,896.76	440,941.70	-370,044.94	-5.22	245.75	
Total		144155	2,194,084.54	10,871,812.98	-8,677,728.44	-3.96	6,059.27	

144155

QuantityShipped

2.19M

ExtensionAmt