



## MUFASA RESULT SHEET

TOTAL VOTERS: 58 *Voters*



**SYAKENGWA BRIAN(Chairperson)**

**Votes : 24**

41.38%



**NUWAMANYA AIVAN(Chairperson)**

**Votes : 34**

58.62%



MUGEMA BRIAN(Vice Chairperson)

Votes : 28

48.28%












MAZIMA WINNIE(Vice Chairperson)

Votes : 30

51.72%

UnOpposed Table

Candidate & Position	Total votes	Percentage (%)
 MUGISHA JOSHUA Speaker	52	89.66
 NAMULONDO FAITH Deputy Speaker	56	96.55
ARYAMWIJUKA NIMLORD	52	89.66

Candidate & Position		Total votes	Percentage (%)
	Finance Secretary		
	<b>ABER ZITA LOURDES</b> Public Secretary	52	89.66
	<b>KATITI MORIS MUGISHA</b> General Secretary	49	84.48
	<b>LWANGA ELYIN MUTEBI</b> Games and Entertainment	51	87.93
	<b>NUHIIRE FRANK</b> Projects Cordinator	50	86.21
	<b>TAYEBWA SANDRA</b> Deputy Projects Cordinator	54	93.10
	<b>BUKULU PAUL</b> REPRESENTATIVE OF PERSONS WITH SPECIAL NEEDS	54	93.10