
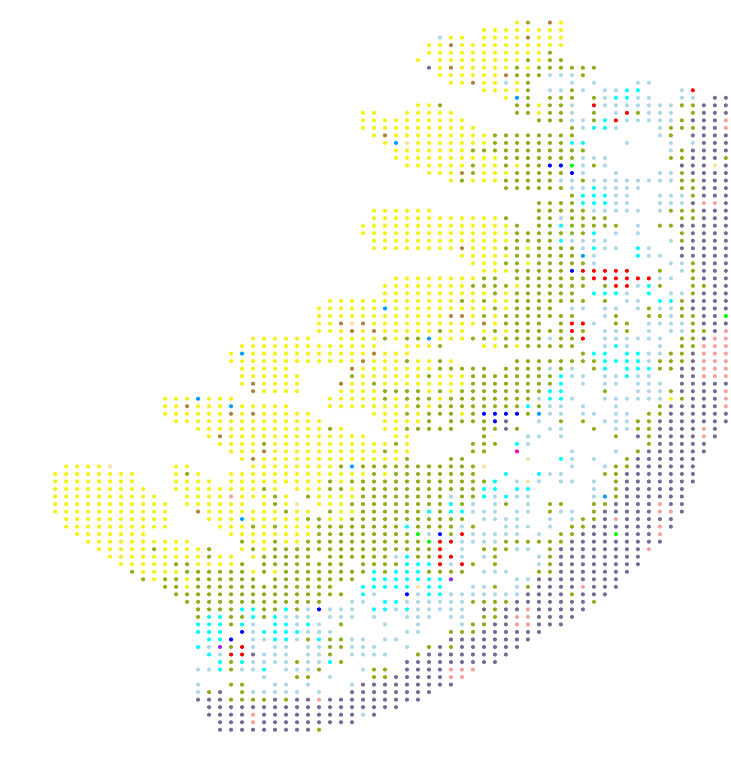


GF_iluem1




200 ..m

GF_ileum2




200 ..m

SPF_ileum1



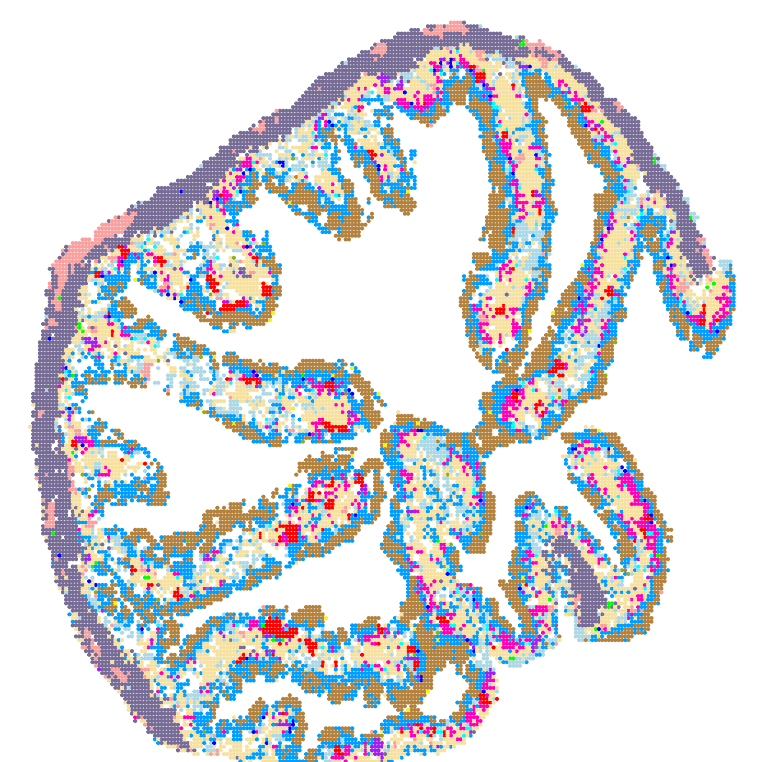
200 ..m

SPF_ileum2



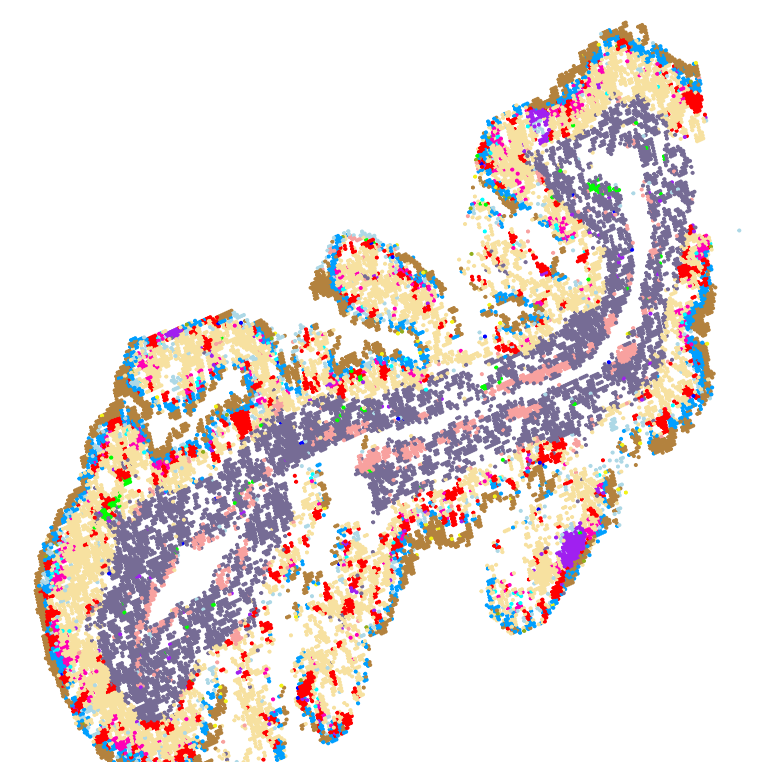
200 ..m

GF_colon




500 ..m

SPF_colon




500 ..m

GF_cecum



200 ..m

SPF_cecum



200 ..m

celltypes

- Apoa4 high mature epithelial
- Saa1 high mature epithelial
- Hmgcs2 high mature epithelial
- Camk1d high mature epithelial
- Antibacterial niche
- Stem cell niche
- Stem cell nich and immune enriched
- Secretory epithelial(Goblet enrich)
- Stroma and immune enriched
- Plasma cell enriched
- Innervated stroma
- Vasculature
- Crypt mesenchymal cell niche
- Smooth muscle