

MAX FDI

Sector	
SERVICES SECTOR (Fin.,Banking,Insurance,Non Fin..	32,918
CONSTRUCTION DEVELOPMENT: Townships, housi..	14,229
COMPUTER SOFTWARE & HARDWARE	13,354
TELECOMMUNICATIONS	13,237
CONSTRUCTION (INFRASTRUCTURE) ACTIVITIES	7,052

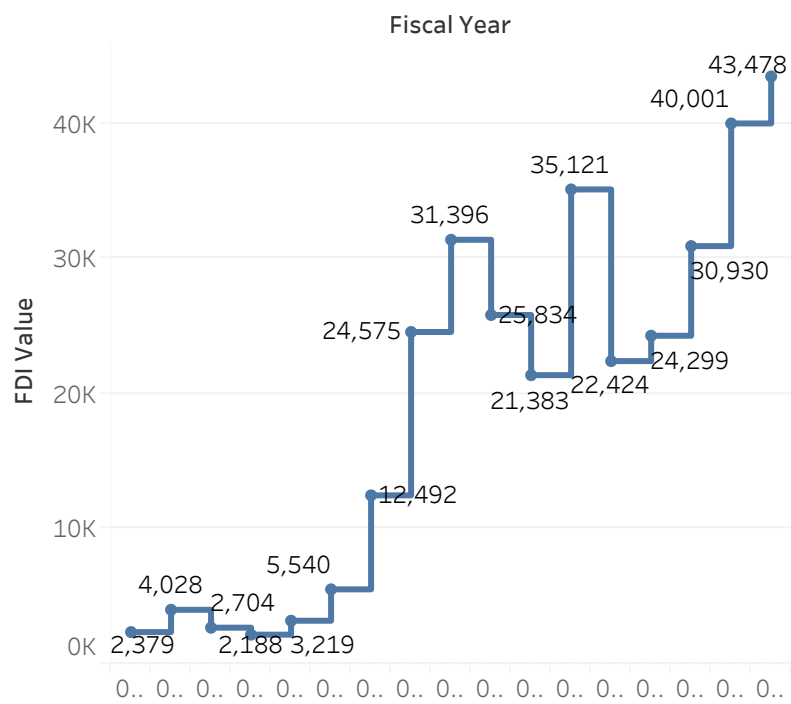
Sum of FDI Value broken down by Sector. The data is filtered on Fiscal Year, which keeps 01-01-2007, 01-01-2008, 01-01-2009, 01-01-2015 and 01-01-2016. The view is filtered on Sector, which keeps COMPUTER SOFTWARE & HARDWARE, CONSTRUCTION (INFRASTRUCTURE) ACTIVITIES, CONSTRUCTION DEVELOPMENT: Townships, housing, built-up infrastructure and construction-development projects, SERVICES SECTOR (Fin.,Banking,Insurance,Non Fin/Business,Outsourcing,R&D,Courier,Tech. Testing and Analysis, Other) and TELECOMMUNICATIONS.

MIN FDI

Sector	
INDUSTRIAL INSTRUMENTS	35.54
COAL PRODUCTION	14.30
MATHEMATICAL,SURVEYING AND DRAWING INST..	1.27
COIR	0.26
DEFENCE INDUSTRIES	0.10

Sum of FDI Value broken down by Sector. The data is filtered on Fiscal Year, which keeps 01-01-2007, 01-01-2008, 01-01-2009, 01-01-2015 and 01-01-2016. The view is filtered on Sector, which keeps COAL PRODUCTION, COIR, DEFENCE INDUSTRIES, INDUSTRIAL INSTRUMENTS and MATHEMATICAL,SURVEYING AND DRAWING INSTRUMENTS.

Overall Trends



The trend of sum of FDI Value for Fiscal Year. The marks are labeled by sum of FDI Value. The data is filtered on Sector, which keeps 63 of 63 members.

GROUPS

Sector

AGRICULTURAL MACHINE..	
AGRICULTURE SERVICES	1,472
AIR TRANSPORT (INCLUDI..	-906
AUTOMOBILE INDUSTRY	15,659
BOILERS AND STEAM GEN..	-16,479
CEMENT AND GYPSUM PR..	5,044
CERAMICS	-4,479
CHEMICALS (OTHER THAN..	12,533
COAL PRODUCTION	-13,265
COIR	-24
COMMERCIAL, OFFICE & H..	349
COMPUTER SOFTWARE & ..	24,316
CONSTRUCTION (INFRASTR..	-14,852
CONSTRUCTION DEVELOP..	14,476
CONSULTANCY SERVICES	-20,675
DEFENCE INDUSTRIES	-3,613
DIAMOND,GOLD ORNAME..	891
DRUGS & PHARMACEUTIC..	13,811
DYE-STUFFS	-14,619
EARTH-MOVING MACHIN..	301
EDUCATION	1,027
ELECTRICAL EQUIPMENTS	5,151
ELECTRONICS	-4,847
FERMENTATION INDUSTR..	768
FERTILIZERS	-1,922
FOOD PROCESSING INDU..	6,977
GLASS	-6,991
GLUE AND GELATIN	-423
HOSPITAL & DIAGNOSTIC ..	4,211
HOTEL & TOURISM	5,804
INDUSTRIAL INSTRUMEN..	-10,067
INDUSTRIAL MACHINERY	4,318
INFORMATION & BROADC..	2,100
LEATHER,LEATHER GOOD..	-6,327
MACHINE TOOLS	695
MATHEMATICAL,SURVEYI..	-854
MEDICAL AND SURGICAL ..	1,569
METALLURGICAL INDUST..	8,754
MINING	-8,059
MISCELLANEOUS INDUST..	7,772
MISCELLANEOUS MECHA..	-6,730
NON-CONVENTIONAL ENE..	1,868
PAPER AND PULP (INCLUD..	-3,890
PETROLEUM & NATURAL ..	5,565
PHOTOGRAPHIC RAW FIL..	-6,789
PORTS	1,570

Difference in FDI Value broken down by Sector.

GROUPS

Sector	
POWER	9,952
PRIME MOVER (OTHER TH..	-9,851
PRINTING OF BOOKS (INC..	-1,104
RAILWAY RELATED COMP..	164
RETAIL TRADING	190
RUBBER GOODS	1,358
SCIENTIFIC INSTRUMENTS	-2,092
SEA TRANSPORT	2,458
SERVICES SECTOR (Fin.,B..	56,764
SOAPS, COSMETICS & TOI..	-58,273
SUGAR	-999
TEA AND COFFEE (PROCE..	-93
TELECOMMUNICATIONS	23,835
TEXTILES (INCLUDING DY..	-21,475
TIMBER PRODUCTS	-2,314
TRADING	14,053
VEGETABLE OILS AND VA..	-13,513

Difference in FDI Value broken down by Sector.

Highest Growth

	Fiscal Ye..
Sector	2016
TELECOMMUNICATIONS	
SERVICES SECTOR (Fin.,B..	
CONSTRUCTION DEVELOP..	
AUTOMOBILE INDUSTRY	
COMPUTER SOFTWARE & ..	

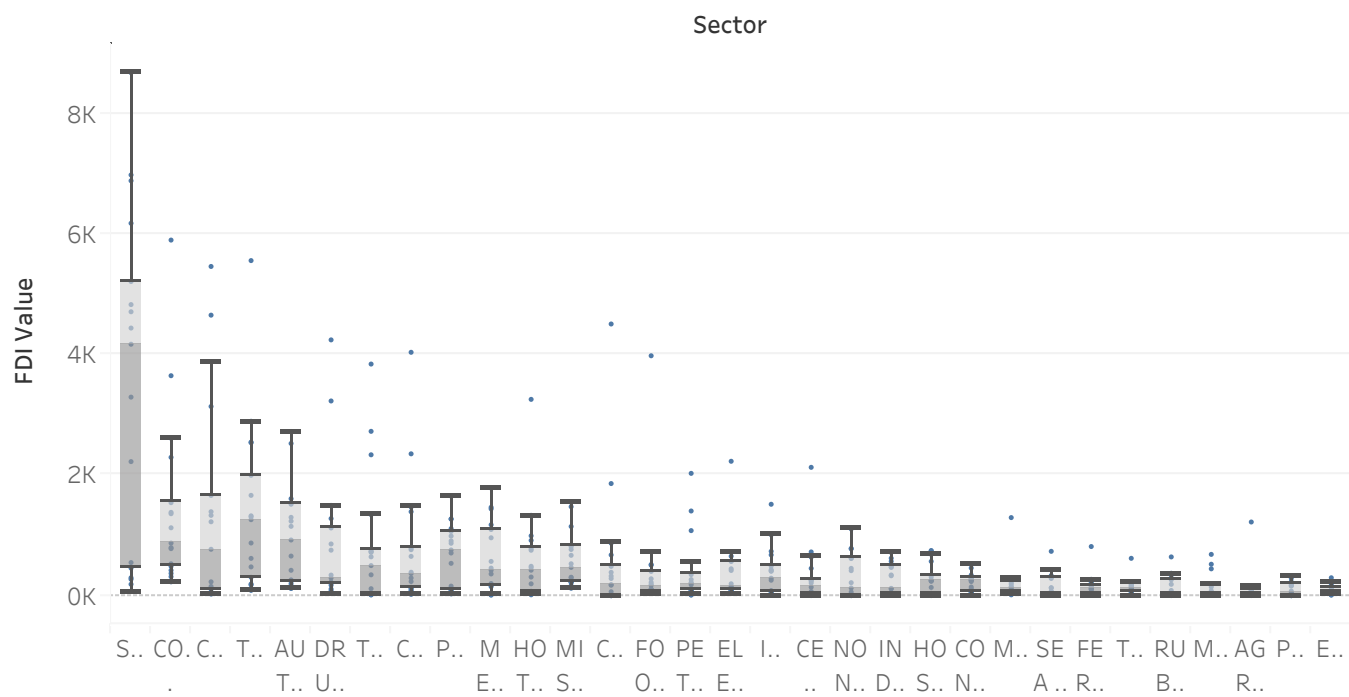
% Difference in FDI Value broken down by Fiscal Year Year vs. Sector. The view is filtered on Sector and Fiscal Year Year. The Sector filter keeps AUTOMOBILE INDUSTRY, COMPUTER SOFTWARE & HARDWARE, CONSTRUCTION DEVELOPMENT: Townships, housing, built-up infrastructure and construction-development projects, SERVICES SECTOR (Fin.,Banking,Insurance,Non Fin/Business,Outsourcing,R&D,Courier,Tech. Testing and Analysis, Other) and TELECOMMUNICATIONS. The Fiscal Year Year filter has multiple members selected.

Highest Decline

	Fiscal Ye..
Sector	2016
DEFENCE INDUSTRIES	
PHOTOGRAPHIC RAW FIL..	
MATHEMATICAL,SURVEYI..	
COIR	
COAL PRODUCTION	

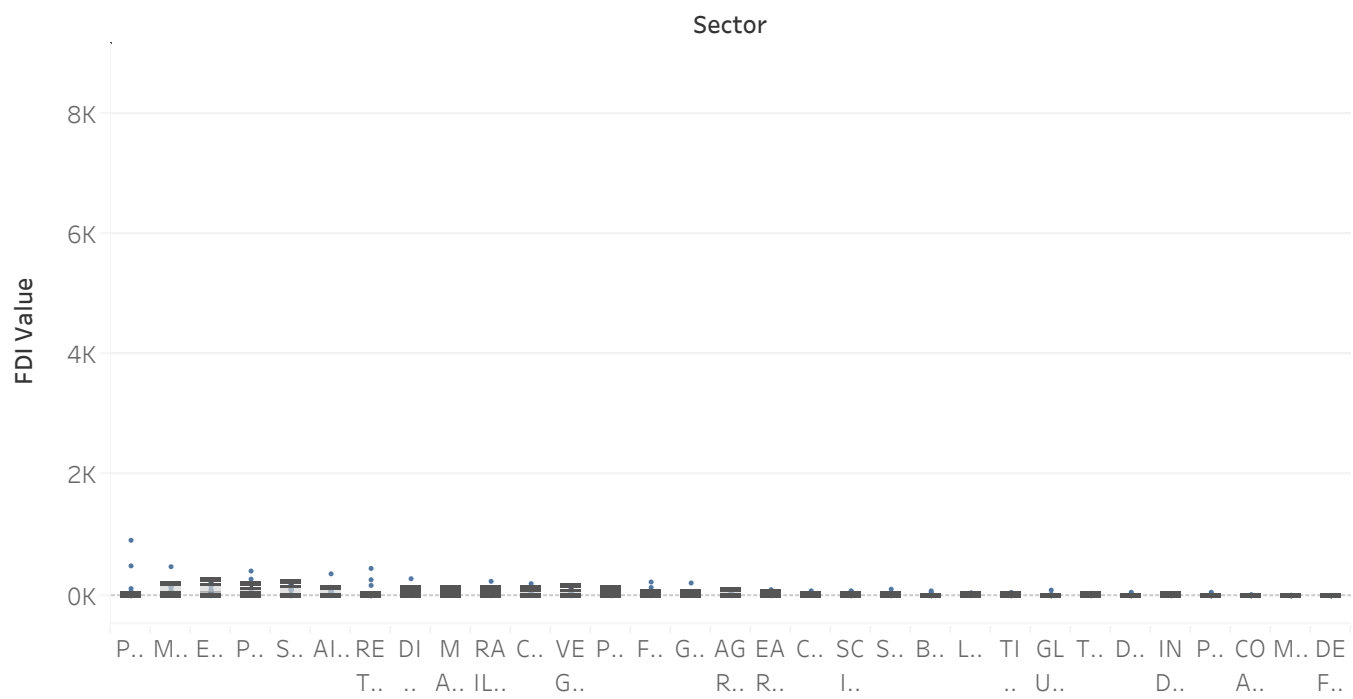
% Difference in FDI Value broken down by Fiscal Year Year vs. Sector. The view is filtered on Fiscal Year Year and Sector. The Fiscal Year Year filter has multiple members selected. The Sector filter keeps COAL PRODUCTION, COIR, DEFENCE INDUSTRIES, MATHEMATICAL,SURVEYING AND DRAWING INSTRUMENTS and PHOTOGRAPHIC RAW FILM AND PAPER.

Variance



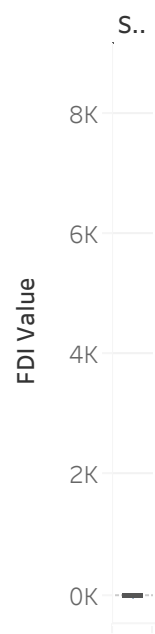
FDI Value for each Sector.

Variance



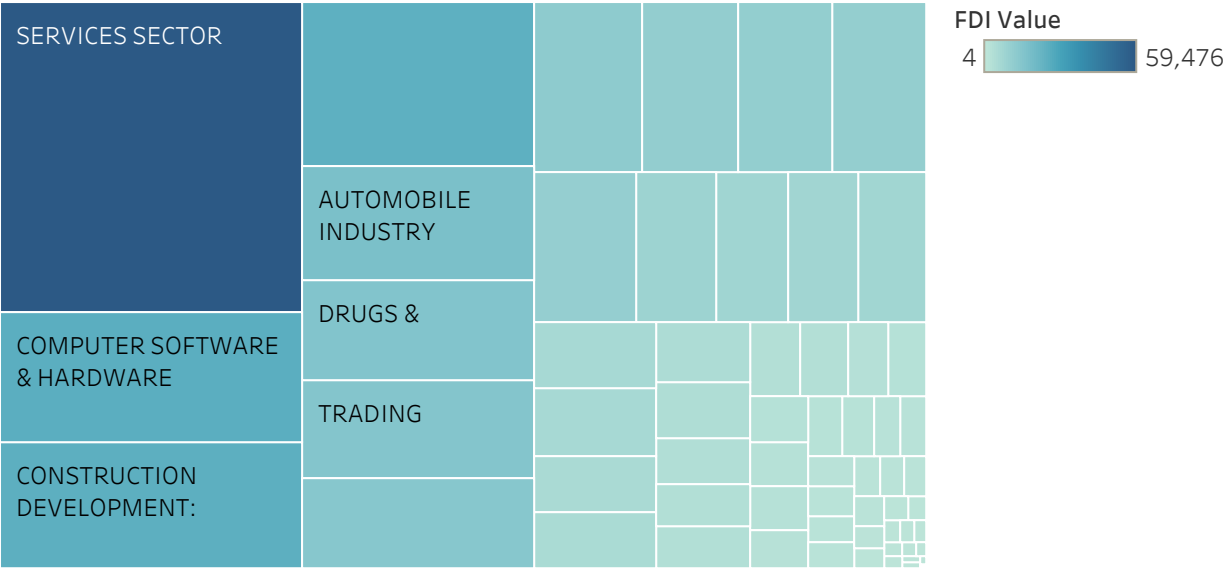
FDI Value for each Sector.

Variance



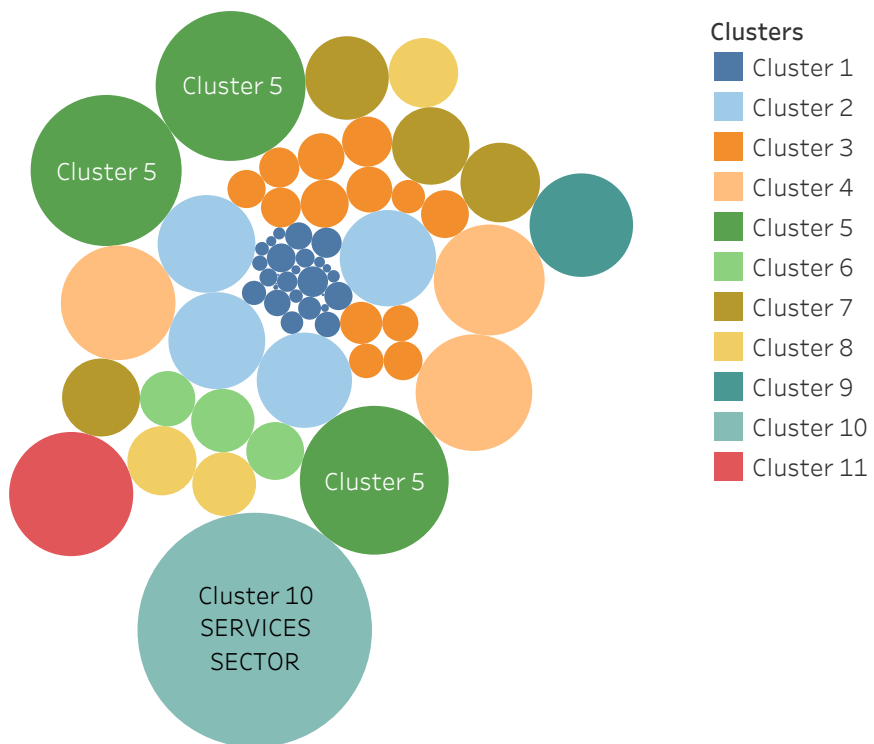
FDI Value for each Sector.

Proportion of FDI



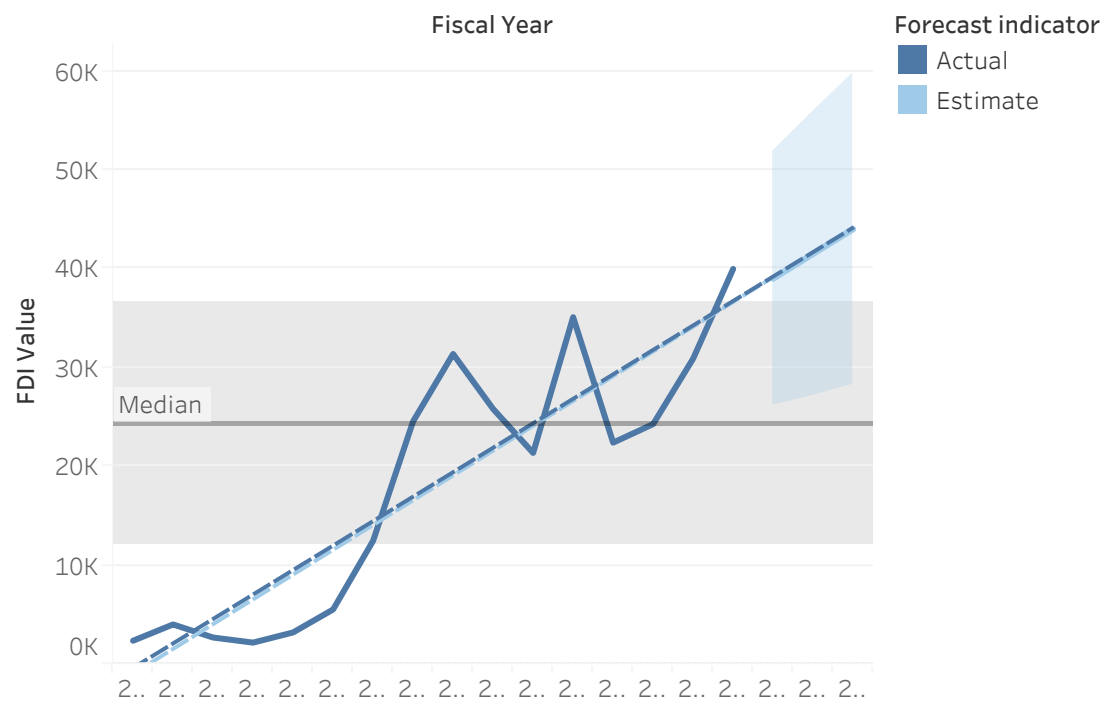
Sector. Color shows sum of FDI Value. Size shows sum of FDI Value. The marks are labeled by Sector. The data is filtered on Fiscal Year Year, which has multiple members selected.

Clusters



Clusters and Sector. Color shows details about Clusters. Size shows sum of FDI Value. The marks are labeled by Clusters and Sector.

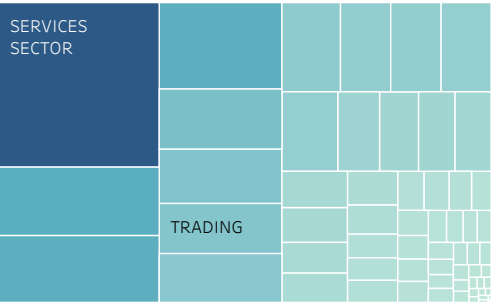
Trend Forecast



The trend of sum of FDI Value (actual & forecast) for Fiscal Year Year. Color shows details about Forecast indicator. The data is filtered on Sector, which keeps 63 of 63 members.

Insights on FDI Data

Proportion of FDI

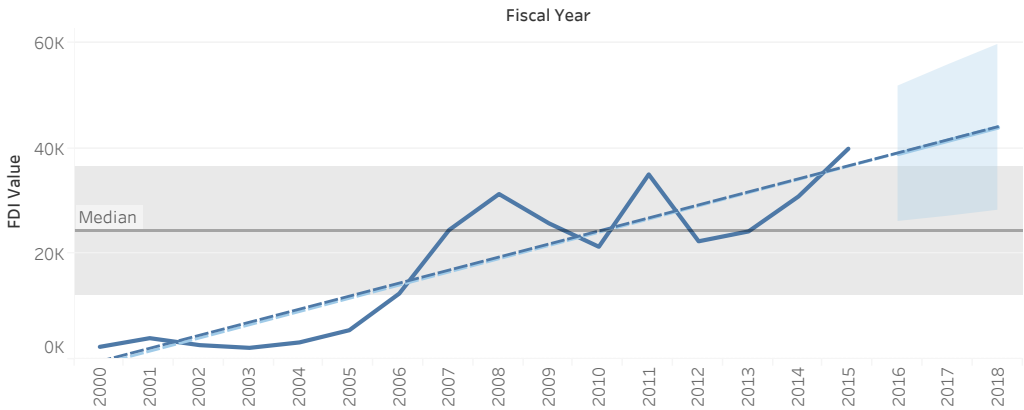


Clusters

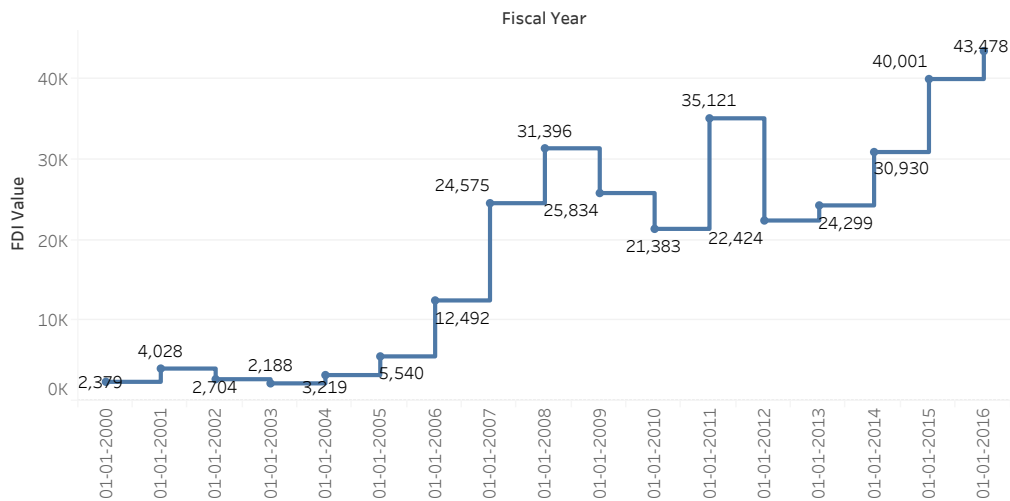


- Sector
- ✓ AGRICULTURAL MACHIN..
 - ✓ AGRICULTURE SERVICES
 - ✓ AIR TRANSPORT (INCLU..
 - ✓ AUTOMOBILE INDUSTRY
 - ✓ BOILERS AND STEAM GE..
 - ✓ CEMENT AND GYPSUM P..
 - ✓ CERAMICS
 - ✓ CHEMICALS (OTHER THA..
 - ✓ COAL PRODUCTION
 - ✓ COIR
 - ✓ COMMERCIAL, OFFICE & ..
 - ✓ COMPUTER SOFTWARE ..
 - ✓ CONSTRUCTION (INFRAS..
 - ✓ CONSTRUCTION DEVELO..
 - ✓ CONSULTANCY SERVICES
 - ✓ DEFENCE INDUSTRIES
 - ✓ DIAMOND, GOLD ORNAM..
 - ✓ DRUGS & PHARMACEUTI..
 - ✓ DYE-STUFFS

Trend Forecast



Overall Trends



Sector

- ✓ AGRICULTURAL MACHINERY
- ✓ AGRICULTURE SERVICES
- ✓ AIR TRANSPORT (INCLUDING AIR F..
- ✓ AUTOMOBILE INDUSTRY
- ✓ BOILERS AND STEAM GENERATIN..
- ✓ CEMENT AND GYPSUM PRODUCTS
- ✓ CERAMICS
- ✓ CHEMICALS (OTHER THAN FERTILI..
- ✓ COAL PRODUCTION
- ✓ COIR
- ✓ COMMERCIAL, OFFICE & HOUSEHO..
- ✓ COMPUTER SOFTWARE & HARDWA..
- ✓ CONSTRUCTION (INFRASTRUCTUR..
- ✓ CONSTRUCTION DEVELOPMENT: T..
- ✓ CONSULTANCY SERVICES
- ✓ DEFENCE INDUSTRIES
- ✓ DIAMOND, GOLD ORNAMENTS
- ✓ DRUGS & PHARMACEUTICALS
- ✓ DYE-STUFFS
- ✓ EARTH-MOVING MACHINERY
- ✓ EDUCATION
- ✓ ELECTRICAL EQUIPMENTS
- ✓ ELECTRONICS
- ✓ FERMENTATION INDUSTRIES
- ✓ FERTILIZERS
- ✓ FOOD PROCESSING INDUSTRIES
- ✓ GLASS
- ✓ GLUE AND GELATIN
- ✓ HOSPITAL & DIAGNOSTIC CENTRES
- ✓ HOTEL & TOURISM
- ✓ INDUSTRIAL INSTRUMENTS
- ✓ INDUSTRIAL MACHINERY
- ✓ INFORMATION & BROADCASTING (..
- ✓ LEATHER, LEATHER GOODS AND PI..
- ✓ MACHINE TOOLS
- ✓ MATHEMATICAL, SURVEYING AND ..
- ✓ MEDICAL AND SURGICAL APPLIAN..
- ✓ METALLURGICAL INDUSTRIES
- ✓ MINING
- ✓ MISCELLANEOUS INDUSTRIES
- ✓ MISCELLANEOUS MECHANICAL & E..
- ✓ NON-CONVENTIONAL ENERGY
- ✓ PAPER AND PULP (INCLUDING PAP..
- ✓ PETROLEUM & NATURAL GAS

Highest Growth

Sector	Fiscal Ye.. 2016
TELECOMMUNICATIONS	
SERVICES SECTOR (Fin.,B..	
CONSTRUCTION DEVELOP..	
AUTOMOBILE INDUSTRY	
COMPUTER SOFTWARE & ..	

Highest Decline

Sector	Fiscal Ye.. 2016
DEFENCE INDUSTRIES	
PHOTOGRAPHIC RAW FIL..	
MATHEMATICAL,SURVEYI..	
COIR	
COAL PRODUCTION	