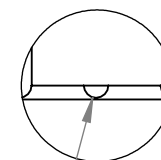
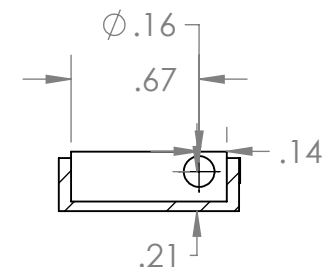


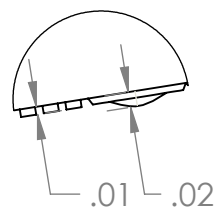
1

B

DETAIL B
SCALE 8 : 1



SECTION D-D



DETAIL C
SCALE 4 : 1

A

TRUCK MID RHD

SIZE A	DWG. NO. DRFT21- TRUCK MID RHD	REV —
SCALE: 2:1	WEIGHT: 0.04	SHEET 1 OF