

# SALES REPORT

Country

All

Category

All

year

All

MONTH NAME

Jan

Feb

Mar

Apr

May

Jun

Jul

Aug

Sep

Oct

Nov

Dec

1,26,014K

Sum of Total Revenue

86,888K

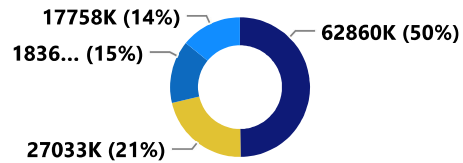
Sum of Gross Profit

4026K

Sum of Units

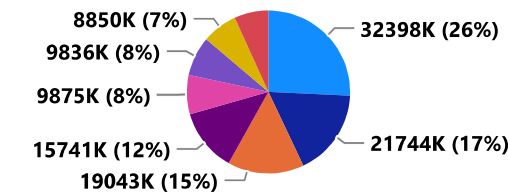
Sum of Total Revenue by SubCategory Name

SubC... ● Extra ● Super ● Micro



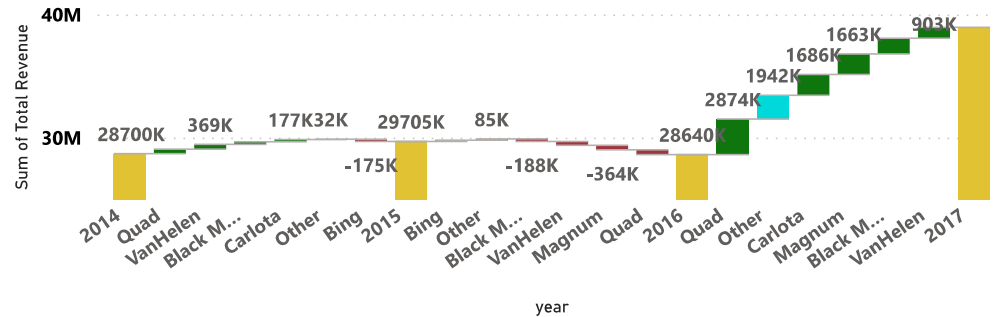
Sum of Total Revenue by ProductName

Produc... ● Quad ● Carlota ● Magnum

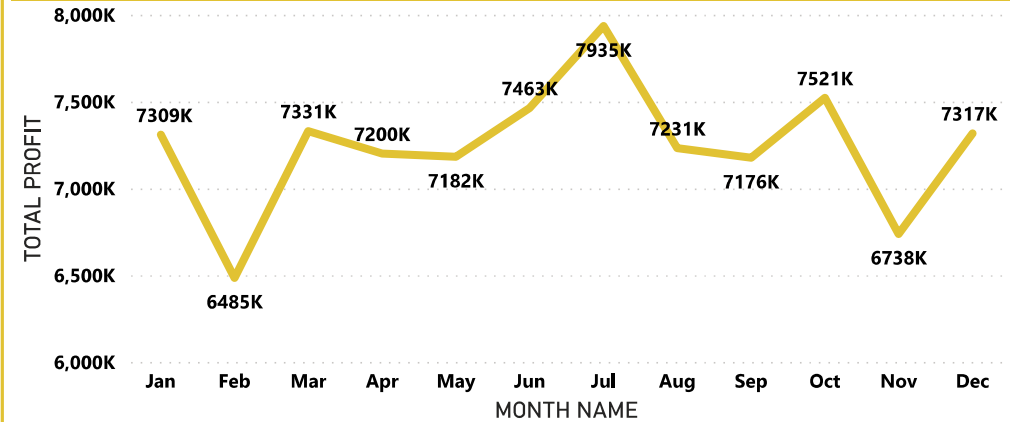


Sum of Total Revenue by year and ProductName

● Increase ● Decrease ● Total ● Other



TOTAL PROFIT and MoM GROWTH by MONTH NAME



Sum of Total Revenue by ProductName and SubCategory Name

SubCategory Name ● Extra ● Micro ● Regular ● Super

