

SALES DASHBOARD

Total Revenue

\$2.3M

Sales

Total Profit

286.40K

Profit

Total Quantity Sold

38K

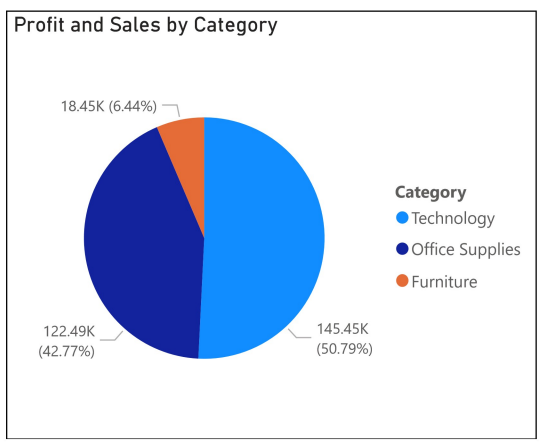
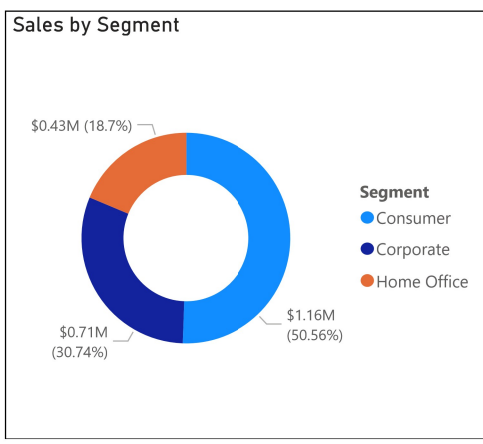
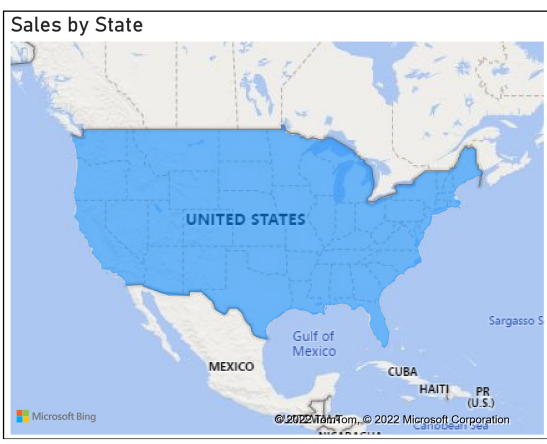
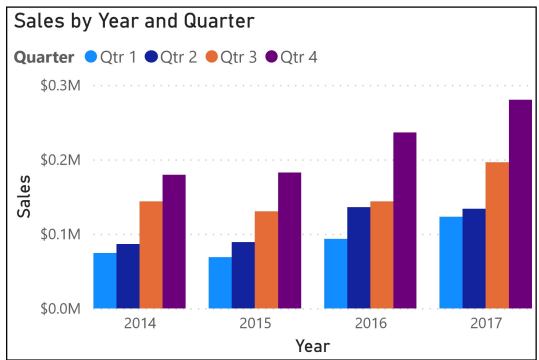
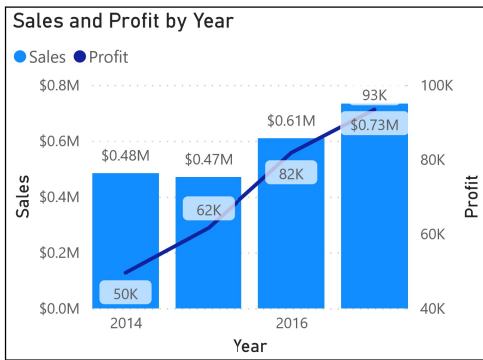
Quantity

Slicer by order date

Order Date

1/3/2014

12/30/2017



# Region and State level Analysis

Region

Central

East

South

West

State

Alabama

Arizona

Arkansas

California

Colorado

Year

2014

2015

2016

2017

City	Quantity	Profit
New York City	3417	62036.98
Los Angeles	2879	30440.76
Seattle	1590	29156.10
San Francisco	1935	17507.39
Detroit	441	13181.79
Lafayette	104	10018.39
Jackson	318	7581.68
Atlanta	156	6993.66
Minneapolis	80	6824.58
Total	37873	286397.02

