

BANK LOAN REPORT | SUMMARY



SUMMARY

OVERVIEW

DETAILS

STATE

All

GRADE

All

PURPOSE

All

Total Loan Applications

38.6K

MTD

4.3K

MoM

6.9%

Total Funded Amount

\$435.8M

MTD

\$54.0M

MoM

13.0%

Total Amount Received

\$473.1M

MTD

\$58.1M

MoM

15.8%

Avg Interest Rate

12.0%

MTD

12.4%

MoM

3.5%

Avg DTI

13.3%

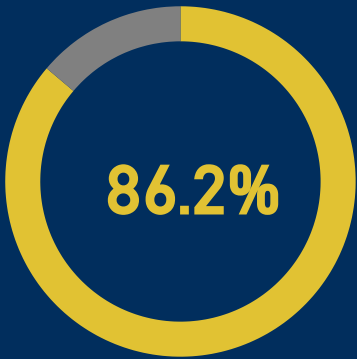
MTD

13.7%

MoM

2.7%

GOOD LOAN ISSUED



Good Loan Application

33.2K

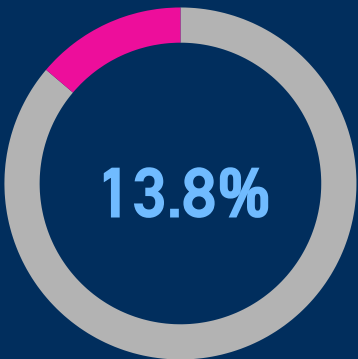
Good Loan Funded Amount

\$370.2M

Good Loan Received Amount

\$435.8M

BAD LOAN ISSUED



Bad Loan Application

5.3K

Bad Loan Funded Amount

\$65.5M

Bad Loan Received Amount

\$37.3M

LOAN STATUS

Loan Status	Total Loan Applications	Total Funded Amount	Total Amount Received	MTD Funded Amount	MTD Total Amount Received	Avg Interest Rate	Avg DTI
Fully Paid	32145	\$35,13,58,350	\$41,15,86,256	\$4,13,02,025	\$4,78,15,851	11.64%	13.17%
Charged Off	5333	\$6,55,32,225	\$3,72,84,763	\$87,32,775	\$53,24,211	13.88%	14.00%
Current	1098	\$1,88,66,500	\$2,41,99,914	\$39,46,625	\$49,34,318	15.10%	14.72%
Grand Total	38576	\$43,57,57,075	\$47,30,70,933	\$5,39,81,425	\$5,80,74,380	12.05%	13.33%



BANK LOAN REPORT | OVERVIEW

SUMMARY

OVERVIEW

DETAILS

Select Measure

Total Amount Received

State

All

Grade

All

Good Vs Bad Loan

All

Total Loan Applications

38.6K

MTD

4.3K

MoM

6.9%

Total Funded Amount

\$435.8M

MTD

\$54.0M

MoM

13.0%

Total Amount Received

\$473.1M

MTD

\$58.1M

MoM

15.8%

Avg Interest Rate

12.0%

MTD

12.4%

MoM

3.5%

Avg DTI

13.3%

MTD

13.7%

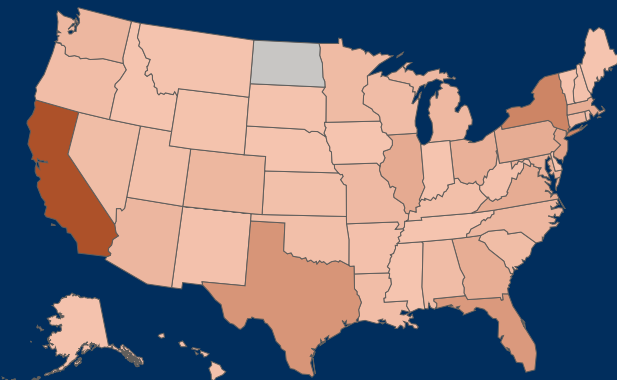
MoM

2.7%

Total Amount Received by Month



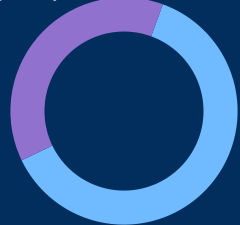
Total Amount Received by State



Total Amount Received by Term

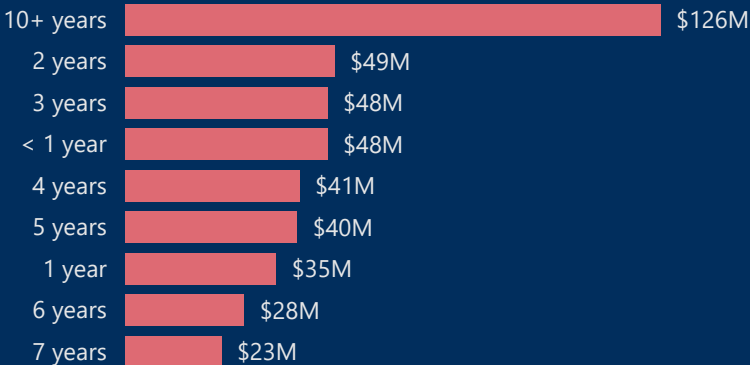
36 months 60 months

\$178.... (37....)

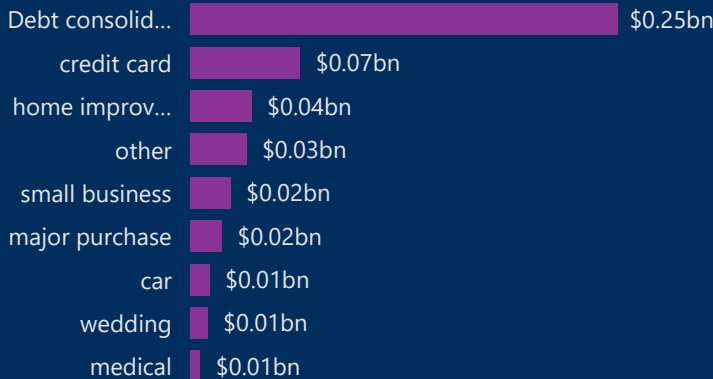


\$294.... (62.3%)

Total Amount Received by emp_length



Total Amount Received by Purpose



Total Amount Received by Home Ownership

MORTGAGE

\$238.47M

RENT

\$201.82M

BANK LOAN REPORT | DETAILS



Total Loan Applications

38.6K

MTD

4.3K

MoM

6.9%

Total Funded Amount

\$435.8M

MTD

\$54.0M

MoM

13.0%

Total Amount Received

\$473.1M

MTD

\$58.1M

MoM

15.8%

Avg Interest Rate

12.0%

MTD

12.4%

MoM

3.5%

Avg DTI

13.3%

MTD

13.7%

MoM

2.7%

SUMMARY

OVERVIEW

DETAILS

State

All

Grade

All

Good Vs Bad Loan

All

ID	Purpose	Home Ownership	Grade	Sub Grade	Issue Date	Funded Amount	Interest Rate	Installment	Amount Received
989285	Debt consolidation	RENT	G	G1	11 October 2021	\$35,000	0.23	981.45	\$58,564
812976	Debt consolidation	MORTGAGE	G	G2	11 August 2021	\$35,000	0.22	976.24	\$58,480
972576	credit card	MORTGAGE	F	F5	11 October 2021	\$35,000	0.22	973.64	\$57,835
874599	Debt consolidation	MORTGAGE	G	G3	11 September 2021	\$35,000	0.23	983.66	\$56,849
768930	small business	MORTGAGE	F	F3	11 June 2021	\$35,000	0.21	946.68	\$56,663
674448	Debt consolidation	MORTGAGE	G	G2	11 February 2021	\$35,000	0.20	936.66	\$56,199
914211	Debt consolidation	MORTGAGE	F	F1	11 October 2021	\$35,000	0.21	944.71	\$55,907
772157	small business	RENT	G	G1	11 June 2021	\$35,000	0.22	968.86	\$55,769
1057770	Debt consolidation	MORTGAGE	E	E5	11 December 2021	\$35,000	0.20	933.14	\$55,139
833224	Debt consolidation	MORTGAGE	F	F2	11 August 2021	\$35,000	0.21	939.41	\$55,106
698163	home improvement	MORTGAGE	G	G2	11 March 2021	\$35,000	0.20	936.66	\$54,774
762870	Debt consolidation	OWN	E	E4	11 May 2021	\$35,000	0.19	913.52	\$54,746
768153	home improvement	MORTGAGE	F	F2	11 June 2021	\$35,000	0.21	939.41	\$54,715
1057239	Debt consolidation	RENT	E	E3	11 December 2021	\$35,000	0.19	916.03	\$54,427
1034299	credit card	MORTGAGE	E	E3	11 December 2021	\$35,000	0.19	916.03	\$54,287
1008529	Debt consolidation	MORTGAGE	E	E5	11 November 2021	\$35,000	0.20	933.14	\$54,182
733401	credit card	RENT	G	G4	11 April 2021	\$35,000	0.21	951.21	\$54,132
821705	Debt consolidation	MORTGAGE	E	E4	11 July 2021	\$35,000	0.19	913.52	\$54,112
970684	Debt consolidation	RENT	E	E4	11 October 2021	\$35,000	0.20	925.54	\$54,005