

HR Analytics Dashboard

Associates Degree

Bachelor's Degree

Doctoral Degree

High School

Master's Degree

Overall Employees

572

Attrition

99

Attrition Rate

16.12%

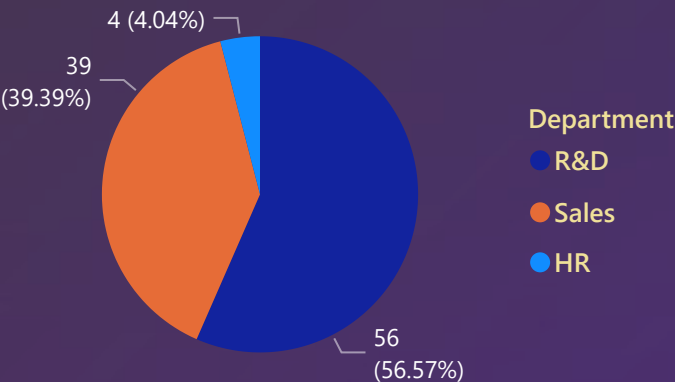
Active Employees

1233

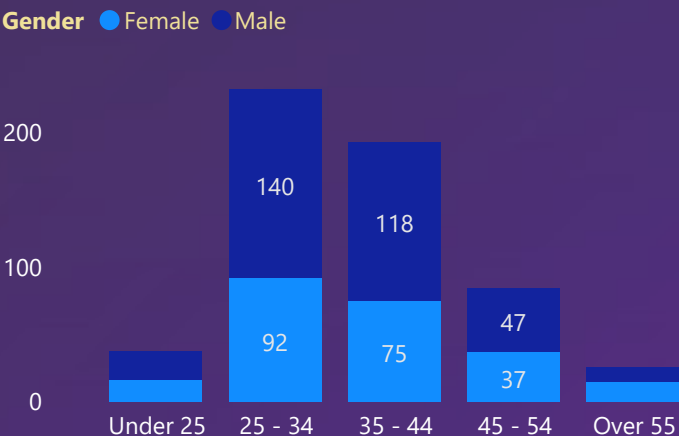
Average Age

36

Department wise Attrition



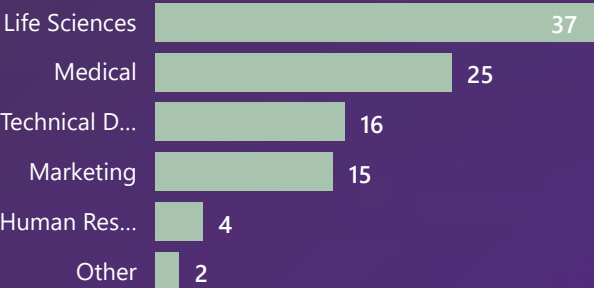
Number Of Employee By Age Group



Job Satisfaction Rating

Job Role	1	2	3	4	Total
Healthcare Representative	11	7	12	18	48
Human Resources	5	7	4	6	22
Laboratory Technician	24	23	27	30	104
Manager	8	11	9	12	40
Manufacturing Director	8	17	17	12	54
Research Director	8	4	10	8	30
Research Scientist	21	29	38	34	122
Sales Executive	30	21	35	34	120
Sales Representative	3	9	9	11	32

Education Field Wise Attrition



Attrition Rate By Gender For Different Age Groups

