



ROAD ACCIDENT DASHBOARD

Total Casualties **417883**

Fatal Casualties

7135



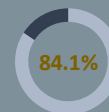
Serious Casualties

59312



Slight Casualties

351436



Casualties by Car

333485



Total Casualties
by Vehicle Type



333485



33472



12798



33672

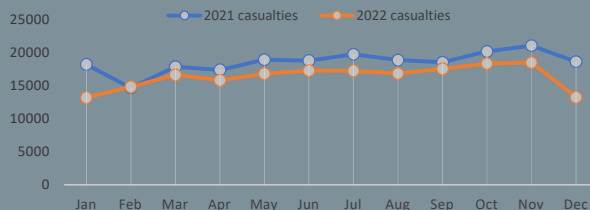


1032

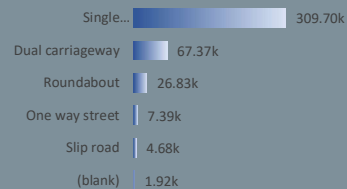


3424


C Y Casualties VS P Y Casualties Monthly Trend



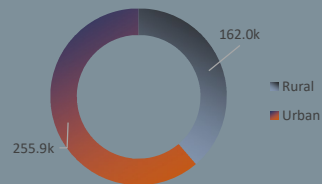
Casualties by Road Type



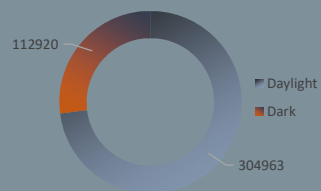
Casualties by Road Surface



Casualties by Location/Area



Casualties by Light Condition



Filter Panel

Accident Date

All Periods MONTHS

2022

JUL AUG SEP OCT NOV

Range selector: [Start Date] [End Date]

Urban_or_Rur...

Rural

Urban