

PORTFOLIO PROJECT

BY NICOLAS BENOUKACI



SUMMARY

Presentation
Wireframe
MCD
Functionality
Design



Presentation

A website is the best way to communicate with the world.

The AccessCodeSchool training allows me to acquire the necessary skills that will allow me to improve the communication of my future clients.

The goal of my Portfolio is to share my knowledge and what I have learned in recent months.

This project consists of 2 parts:

1) The client-side

This part will be visible to the public.

It will allow people who visit the site to learn more about me and know my background.

They can also get an idea of the projects I have already done via a Portfolio.

A "Contact" section will also allow them to contact me.

Of course it will also be possible to find all my access to social networks to follow my news.

2) The back-office

Only accessible by the administrator, this part will allow me to easily manage the news of the site by connecting me with a login and a password.

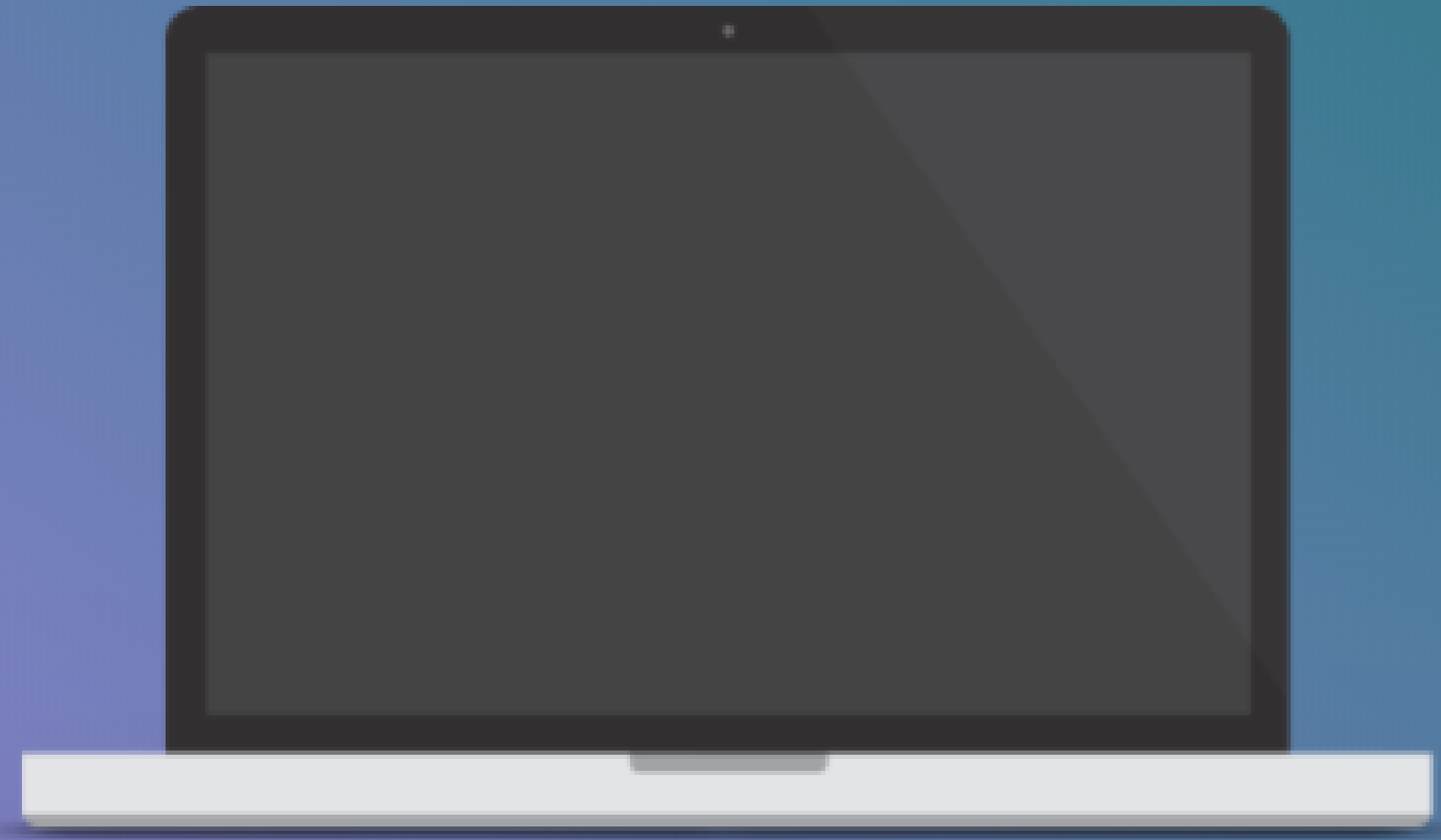
The supporting documents for this project will be a functional specification and a technical description (MVC) of the website.

Enjoy...



Wireframe Client-side

NICOLAS
BENOUKACI



HOME PAGE

It's the home section of the Website.

She is composed :

- Website's Title
- One fixed menu containing the different sections.
- A SignIn button to connect to the back office

La HomePage est la section d'accueil du site.

Elle se compose :

- *Du titre du site*
- *D'un menu fixe contenant les différentes rubriques.*
- *D'un bouton SignIn permettant de se connecter au back-office*

ABOUT ME

The AboutMe section will contain a short presentation of my goals, the possibility to download my resume and the technologies used.

La section AboutMe contiendra une brève présentation de mes objectifs, la possibilité de télécharger mon CV ainsi que les technologies utilisées.

ABOUT ME.

Développeur Web en devenir et des projets plein la tête, mon principal objectif est de mettre mes compétences au service d'entreprise qui souhaite améliorer leur communication.

Envie d'en savoir plus sur mon parcours? C'est ici!



HTML



CSS



JAVASCRIPT



BOOTSTRAP



WORDPRESS



LARAVEL



JQUERY



PHP/MYSQL

PORTFOLIO

The Portfolio will consist of a dynamic gallery showing the most recent projects.

It will be possible to enlarge the thumbnail by clicking on it.

The possibility of launching the project in a new tab is possible.




Le Portfolio sera composé d'une galerie dynamique reprenant les projets les plus récemment réalisés.

Il sera possible d'agrandir la miniature en cliquant dessus.

La possibilité de lancer le projet dans un nouvel onglet est envisageable.

RECENT WORKS

Lorem ipsum dolor sit amet, consectetur adipiscing elit. Nulla non congue sapien, in tempus odio.



CONTACT

The contact form offers the possibility to contact me.

The received mails will be stored in the database which will be presented to you later.

Le formulaire de contact offre la possibilité de me contacter.

Les mails reçus seront stockés dans la base de données qui vous sera présentée plus loin.

ECRIVEZ-MOI

Nom

Prénom

Mail

Téléphone

Sujet

Message

Valider



Wireframe Back-Office



- NiKo ADMIN PANEL

LOGIN

To access the BackOffice you will need to login with a login and a password. Once identified, it will be possible to access the admin.

It is planned to disconnect by clicking on a button.

Pour accéder au BackOffice il faudra s'identifier avec un login et un mot de passe. Une fois identifié, il sera possible d'accéder à l'admin.

Il est prévu de se déconnecter en cliquant sur un bouton prévu à cet effet.

The Admin will display the received mails and delete them.

L'Admin permettra de visualiser les mails reçus et de les supprimer.

It will also be possible to display the list of projects.

Il sera également possible d'afficher la liste des projets.

Several actions will be available such as editing, adding, deleting and viewing.

Plusieurs actions seront disponibles comme la modification, l'ajout, la suppression et la visualisation.

.


Liste des projets

+ Ajouter

Nom	Description	Date	Infos+	Actions
Projet1	Intro au HTML	09/17	intro bootstrap...	<div>Voir</div> <div>Modifier</div> <div>Supprimer</div>
Projet2	CSS3+HTML5	11/17	Position...	<div>Voir</div> <div>Modifier</div> <div>Supprimer</div>
Projet3	Bootstrap	09/17	...	<div>Voir</div> <div>Modifier</div> <div>Supprimer</div>

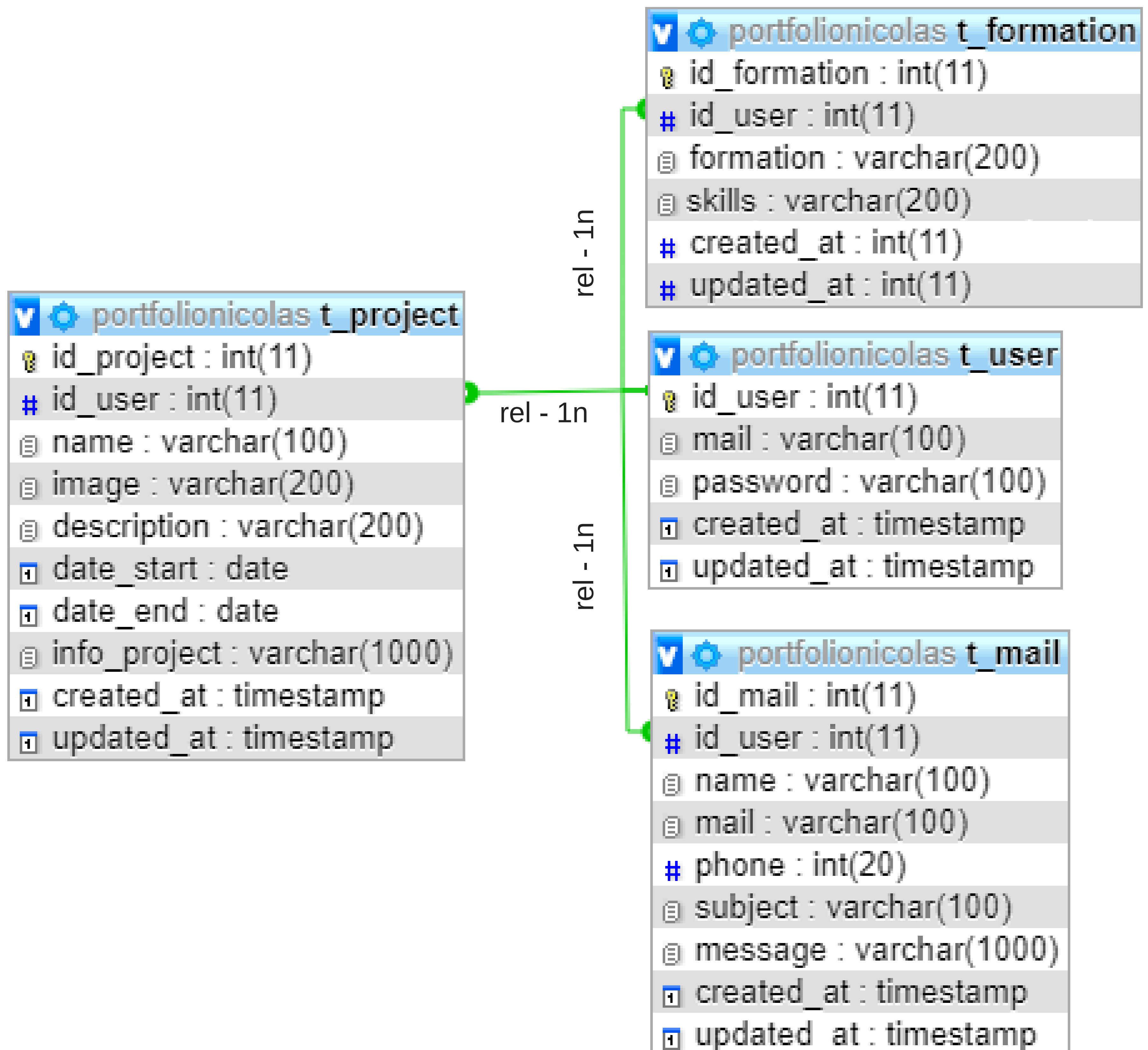
Liste des mails

Nom	Aperçu	Date	Actions
Christine	Pouvez-vous me contacter pour la...	09/17	<div>Voir</div> <div>Supprimer</div>
Pascal	J'ai bien reçu mockup et tenais à...	09/17	<div>Voir</div> <div>Supprimer</div>
Quentin	Bonjour Je vous contacte suite...	11/17	<div>Voir</div> <div>Supprimer</div>
Leïla	Merci pour ce super travail...	11/17	<div>Voir</div> <div>Supprimer</div>
Père Noël	Tu as été super sage! Tu vas recevoir..	12/17	<div>Voir</div> <div>Supprimer</div>




MCD

Database name : portfolioNicolas



Functionnnality



Actions list - Client Side

HomePage

- * Onepage Site
- * Fixed Menu
- * Navigation click on topic pointing to associated section
- * SignIn button allowing connection to the admin

AboutMe

- * Presentation skills with a hover to display the % of mastery
- * Display of the CV in a new tab format PDF with possibility of downloading

Portfolio

- * Presentation of the 9 most recent projects
- * Miniature projects + hover displaying the mini description
- * Click on the project and launching the demo in a new tab

Contact

- * Form to send an email that will be stored in database and sent to the Admin's mail

Footer

- * List of icons redirecting to different social networks in a new tab





Actions list - Back Office

SignIn

- * Authentication form allowing the connection to the Admin with the email and a password by clicking on the button SignIn

Mails List

- * Display the list of emails
- * Ability to display the received message by clicking on the "view" button
 - * Action to delete the message by clicking on the "delete" button

Projects List

- * Add a new project by clicking on the "add" button
- * Deleting a project by clicking on the "delete" button
- * Ability to modify an existing project by clicking on the "edit" button
 - * Ability to view a full project via the "view" button

On all the pages of the Back-Office section it will be possible to disconnect via a button "LogOut"



Design

Flat Design

For the realization of this site we will move towards a Flat Design in order to facilitate and to make the customer use the pleasant possible

Font : Open sans

Font : Lato

#38ab85

#9e8de0

#4f7183

#3a3a3a



HTML



CSS



JAVASCRIPT



BOOTSTRAP