

Pizza Hut Analysis Dashboard

Total Revenue

817.9K

Total Orders

21K

Order Count

49K

Pizza Count

32

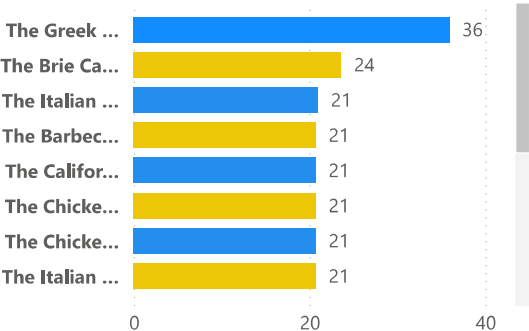
Category

All

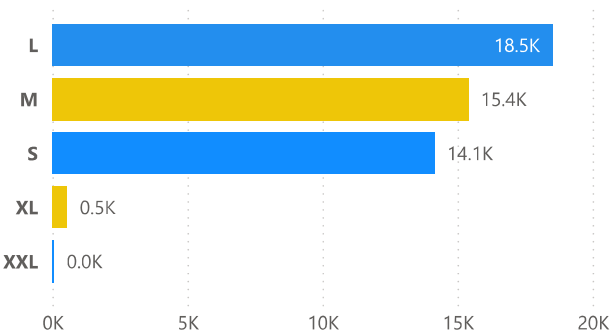
Order Date

All

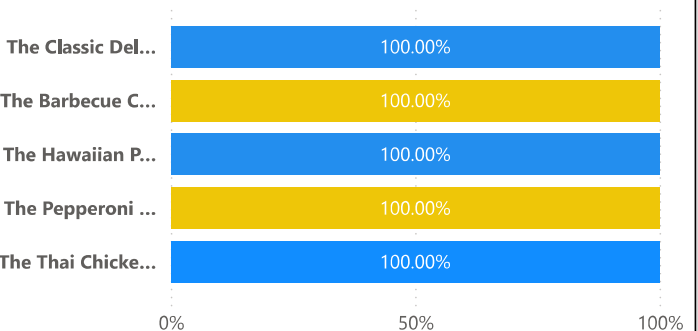
Max Pizza Price by Name



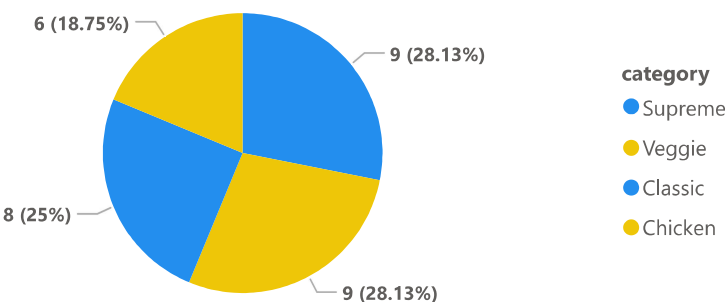
Order Count by Size



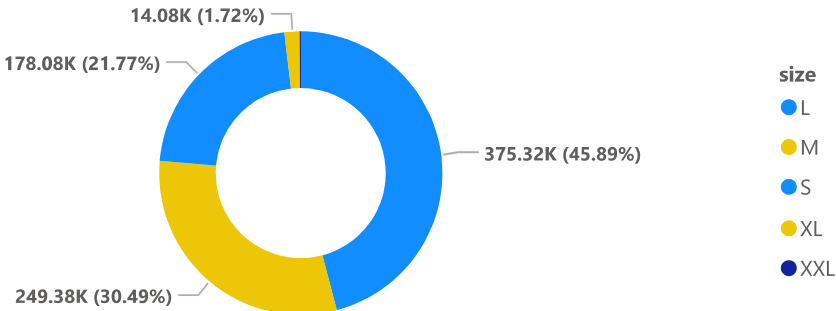
Order Pizza Quantity by Name



Pizza Count by category

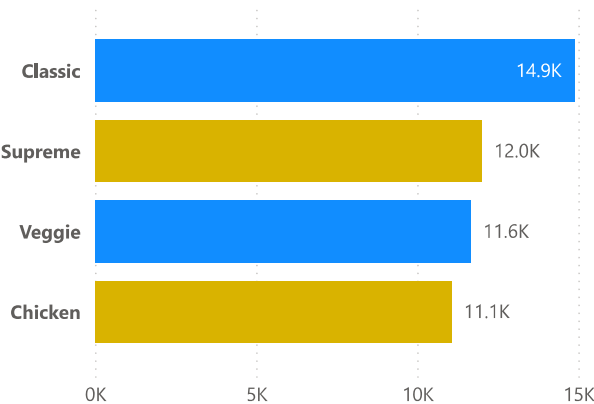


Total Revenue by size

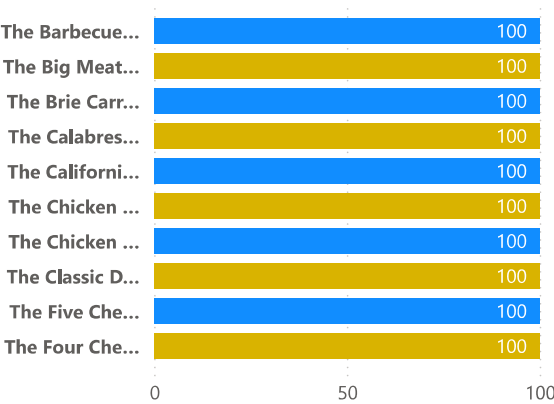


Pizza Hut Analysis Dashboard

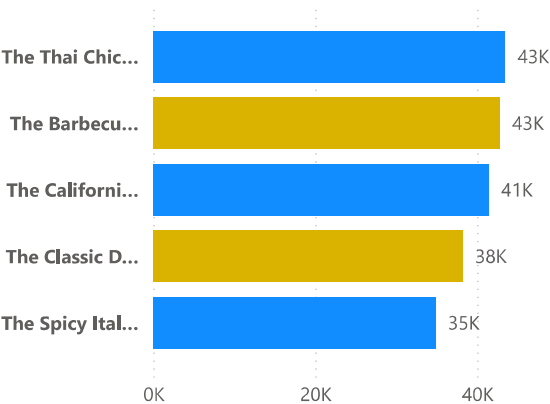
Orde Quantity by Category



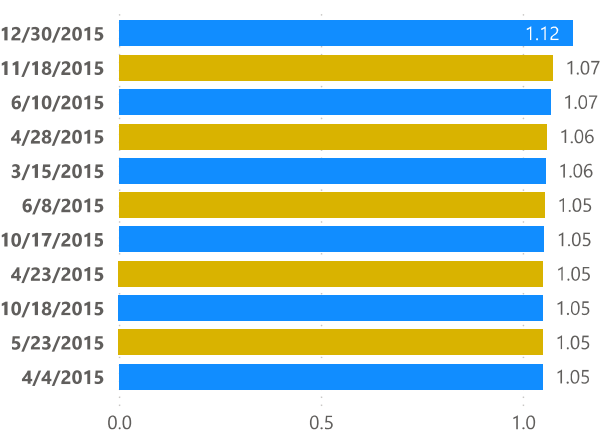
Revenue_Percentage by Name



Total Revenue by Name



Average of Quantity by Order_Date



category	name	Total Revenue by Pizza Type		Rank Category
Chicken	The Barbecue Chicken Pizza	42,768.00		2
Classic	The Big Meat Pizza	22,968.00		7
Supreme	The Brie Carre Pizza	11,588.50		9
Supreme	The Calabrese Pizza	15,934.25		7
Chicken	The California Chicken Pizza	41,409.50		3
Chicken	The Chicken Alfredo Pizza	16,900.25		5
Chicken	The Chicken Pesto Pizza	16,701.75		6
Classic	The Classic Deluxe Pizza	38,180.50		1
Veggie	The Five Cheese Pizza	26,066.50		3
Veggie	The Four Cheese Pizza	32,265.70		1
Classic	The Greek Pizza	28,454.10		4
Veggie	The Green Garden Pizza	13,955.75		9
Classic	The Hawaiian Pizza	32,273.25		2
Total		817,860.05		1