

credit card Transcation Dashboard

Sum of Revenue

55M

Amount

45M

Interest

7.84M

Count

656K

Q4

Q3

Q2

Q1

Week_Start_Date

All

F

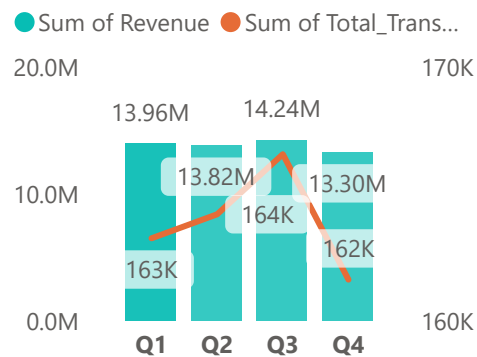
M

high

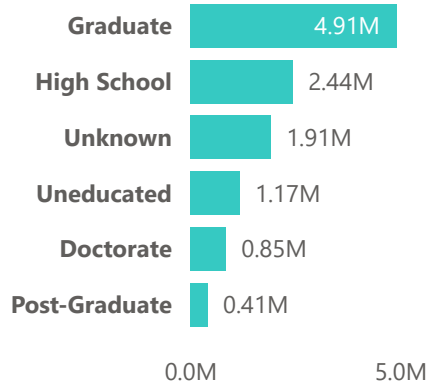
low

medium

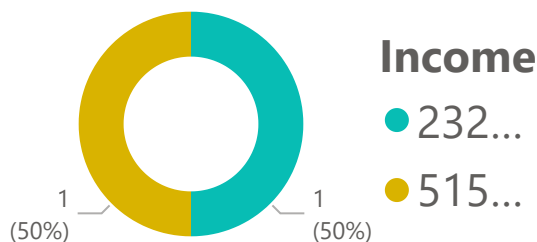
QTR revenue and Total Trans count



Income by education level

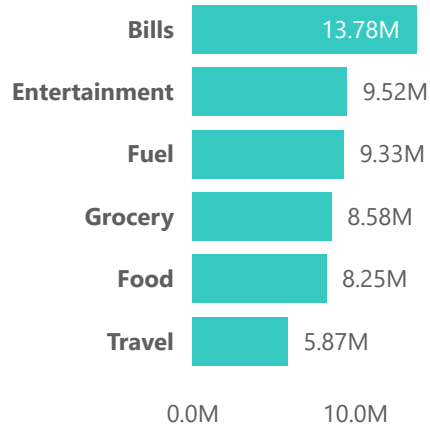


Count of Gender by Income

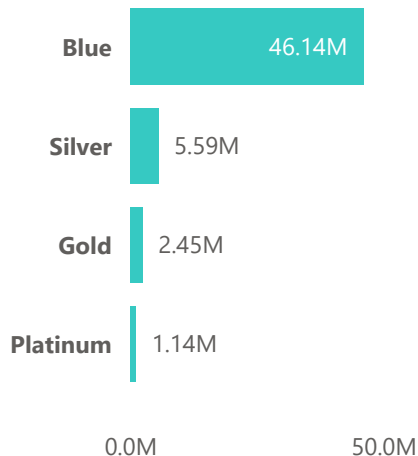


Card_Category	Sum of Revenue	Sum of Total_Trans_Amt	Sum of Inte
Blue	46139398	36957875	64
Gold	2454072	2024078	3
Platinum	1135608	953314	1
Silver	5586332	4586746	8
Total	55315410	44522013	78,

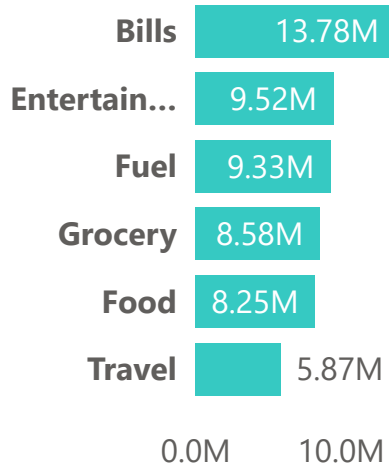
Revenue by expenditure type



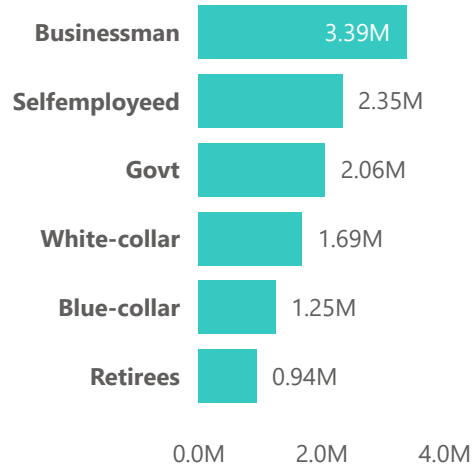
Revenue by card category



Revenue by exp type



Customer job by income



Revenue by use chip

