

# Super Store Sales Dashboard

Central

East

South

West

Sales

1.6M

Profit

175K

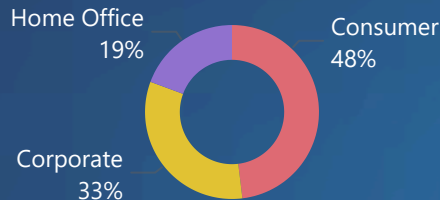
Orders

22K

Avg Delivery day

4

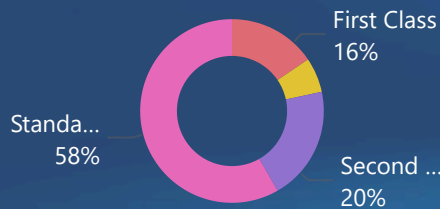
## Sum of Sales by Segment



## Sum of Sales by Payment Mode



## Sum of Sales by Ship Mode



## Monthly Sales by YoY

Year ● 2019 ● 2020

0.2M

0.1M

0.0M

January

February

March

April

May

June

July

August

September

October

November

December

## Monthly Profit by YoY

Year ● 2019 ● 2020

20K

10K

0K

January

February

March

April

May

June

July

August

September

October

November

December

## Sales by ShipMode

Standard...

0.33M

Second C...

0.11M

First Class

0.08M

Same Day

0.03M

0.0M

0.2M

## Sales by Category

Office Su...

0.64M

Technolo...

0.47M

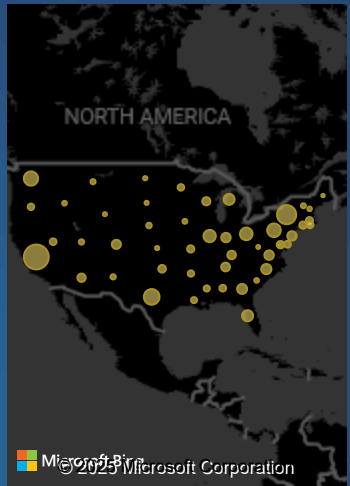
Furniture

0.45M

0.0M

0.5M

## Sum of Sales and Sum of Profit by State



## Sales by SubCategory

Phones

0.20M

Chairs

0.18M

Binders

0.17M

0.0M

0.1M

# SuperStore Sales Forecast- 15 days Forecast

