



Default Data  
Click to select your data

Jun 13, 2021 - Jul 30, 2021

## Marketing Website Summary

Data From Google Analytics

Users

49,299

↓ -4.1%

Sessions

63,164

↓ -5.5%

Pageviews

320,361

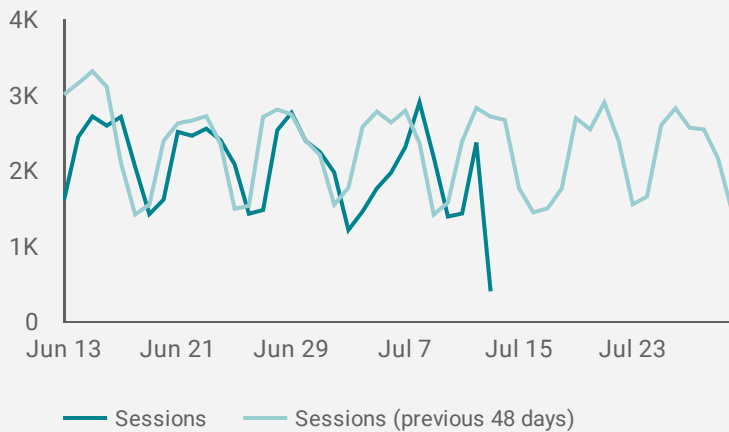
↓ -4.2%

Bounce Rate

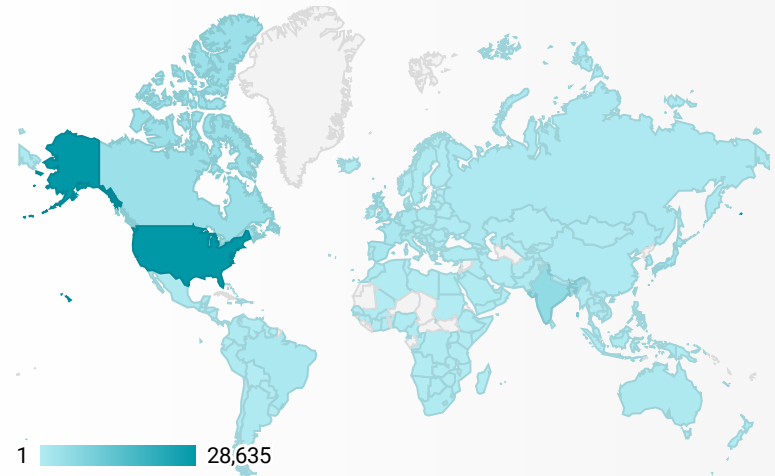
47.4%

↑ 0.1%

### How are site sessions trending?

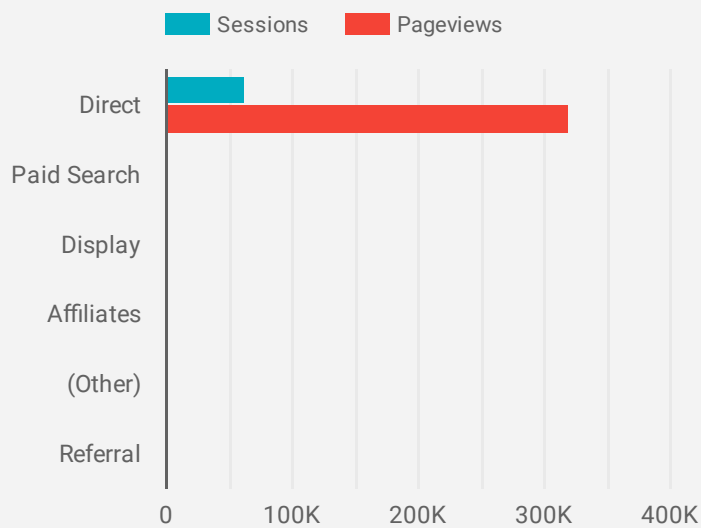


### What are the top countries by sessions?

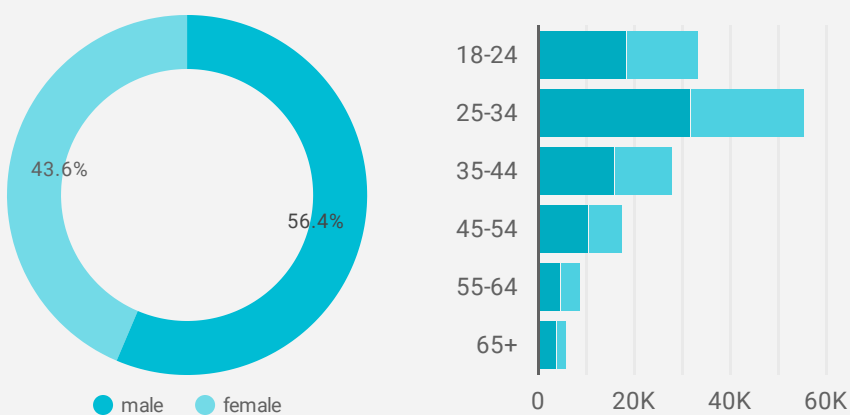


### Which channels are driving engagement?

Goal: Engaged Users



### Engagement by Age & Gender



	Country	Sessions ▾	Pageviews
1.	United States	28,635	
2.	India	5,377	
3.	Canada	3,619	
4.	United Kingdom	2,080	
5.	Japan	1,603	
6.	South Korea	1,474	
7.	Taiwan	1,465	
8.	Spain	1,295	
9.	France	1,224	
...	Germany	1,101	
...	Singapore	979	
...	Brazil	886	
...	Italy	751	
...	Australia	693	
...	Mexico	656	
...	Russia	571	
...	China	528	
...	Netherlands	523	
...	Peru	481	
...	Turkey	462	