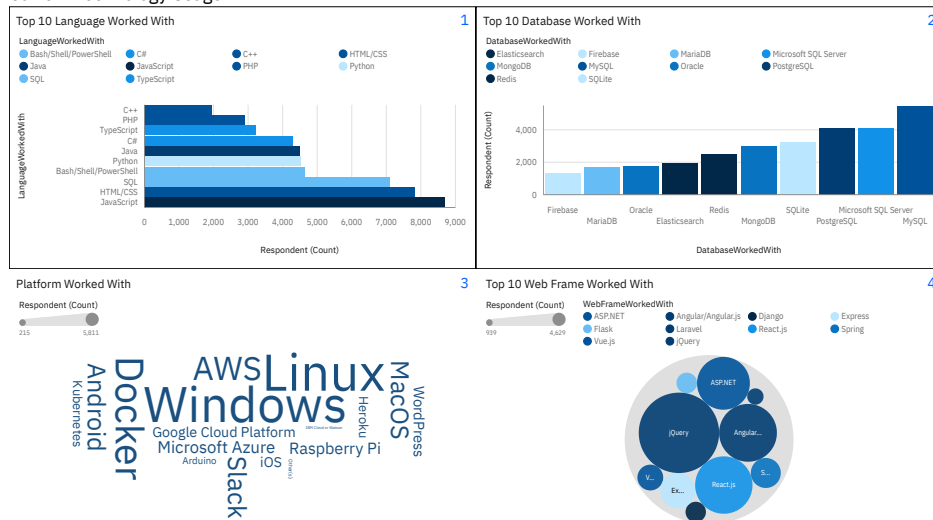
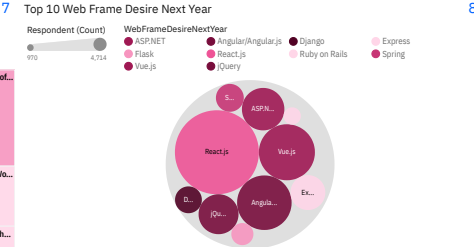
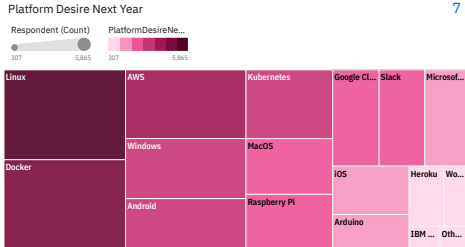
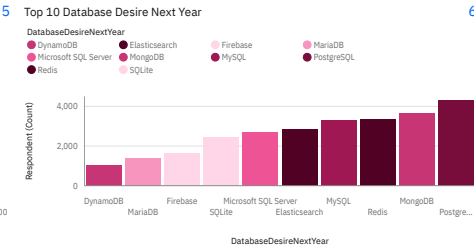
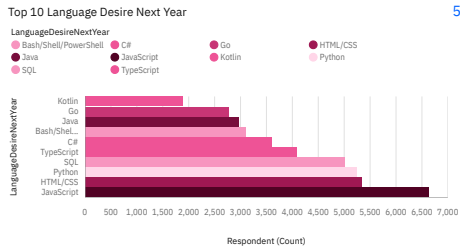


Current Technology Usage

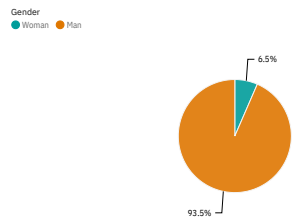


Future Technology Trend

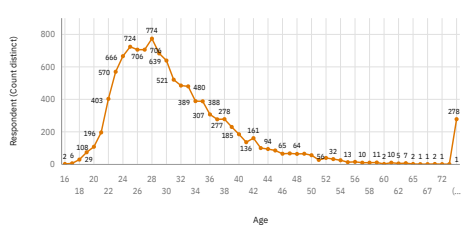


Demographics

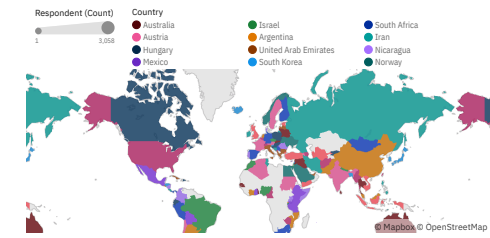
Respondent classified by Gender



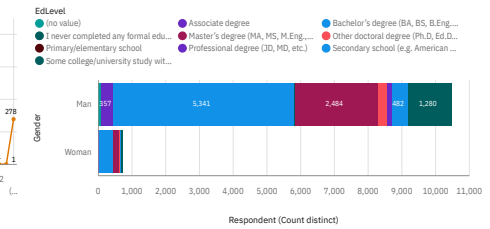
Respondent Count by Age



Respondent Count for Countries



Respondent Count by Gender, classified by Formal Education Level



Filter(s) applied to the visualization(s):

Widget 1

LanguageWorkedWith Excludes: (no value)
Respondent Top 10

Widget 2

DatabaseWorkedWith Excludes: (no value)
Respondent Top 10

Widget 3

PlatformWorkedWith Excludes: (no value)

Widget 4

WebFrameWorkedWith Excludes: (no value)
Respondent Top 10

Widget 5

LanguageDesireNextYear Excludes: (no value)
Respondent Top 10

Widget 6

DatabaseDesireNextYear Excludes: (no value)
Respondent Top 10

Widget 7

PlatformDesireNextYear Excludes: (no value)

Widget 8

WebFrameDesireNextYear Excludes: (no value)
Respondent Top 10

Widget 9

Gender Includes: Man, Woman

Widget 10

Gender Includes: Man, Woman

Widget 11

Gender Includes: Man, Woman

Widget 12

Gender Includes: Man, Woman