

Youtube Global Statistics Analysis by Badrinath H

Quick measure

TOTAL SUBSCRIBERS

23bn

TOTAL REVENUE

7.49bn

TOTAL NUMBER OF YOUTUBERS

990

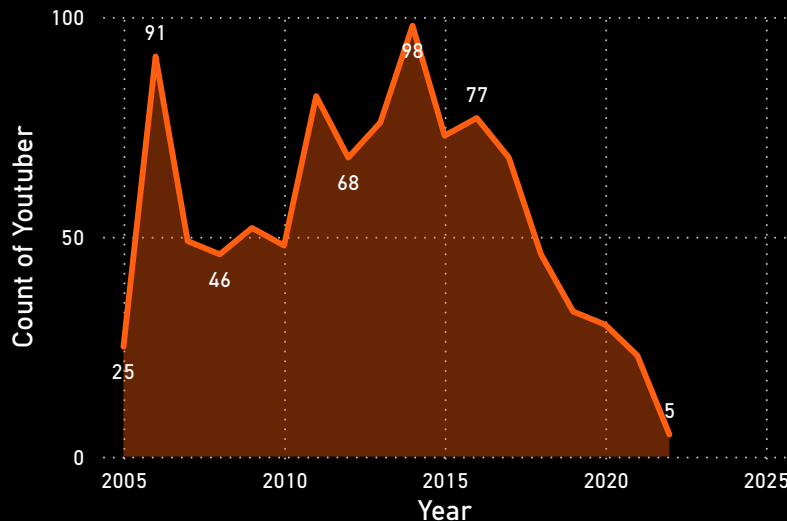
TOTAL VIDEO UPLOADS

9M

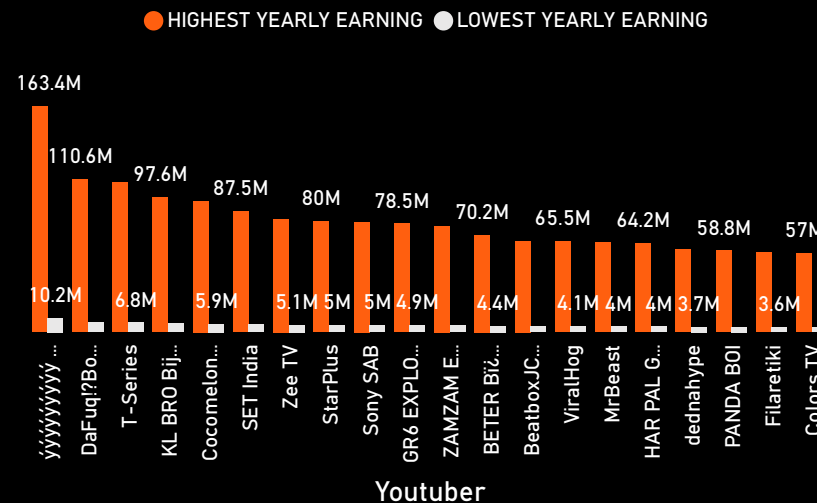
TOTAL VIEWS

11T

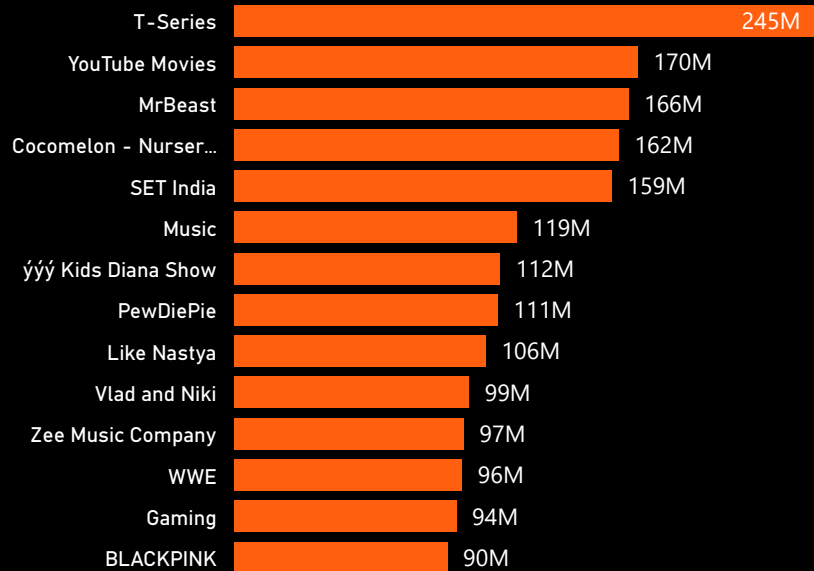
NUMBER OF YOUTUBERS PER YEAR



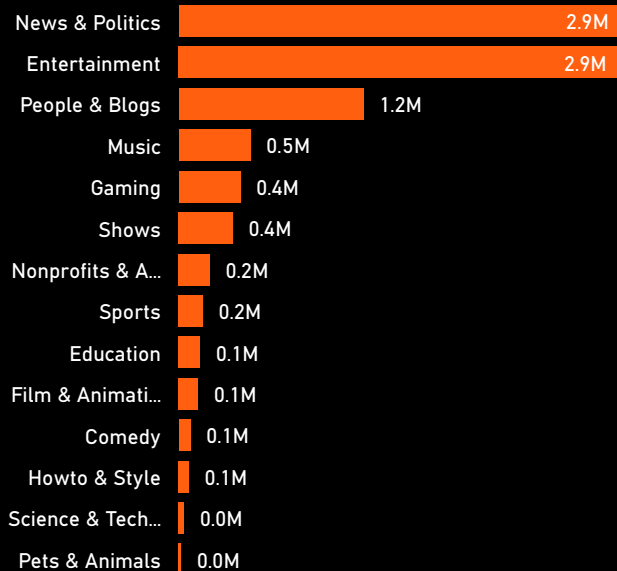
HIGHEST AND LOWEST EARNING OF YOUTUBER PER YEAR



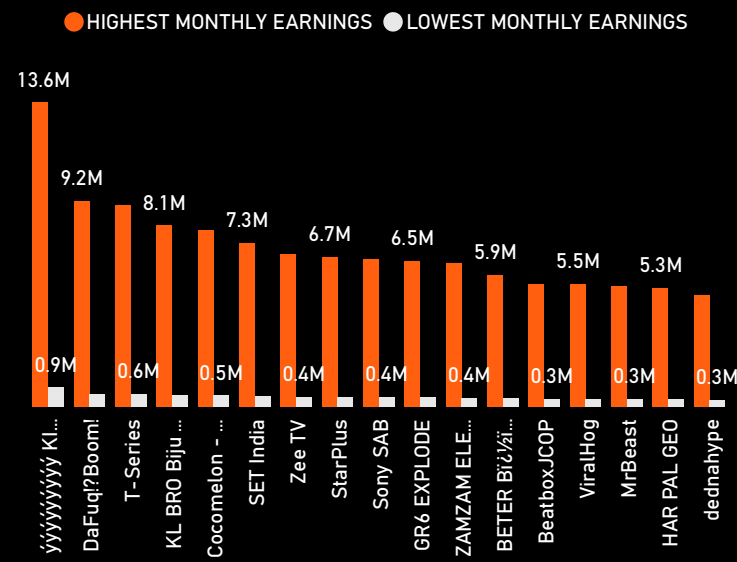
NO OF SUBSCRIBERS FOR EACH YOUTUBERS



NO OF UPLOADS FOR EACH CATEGORIES

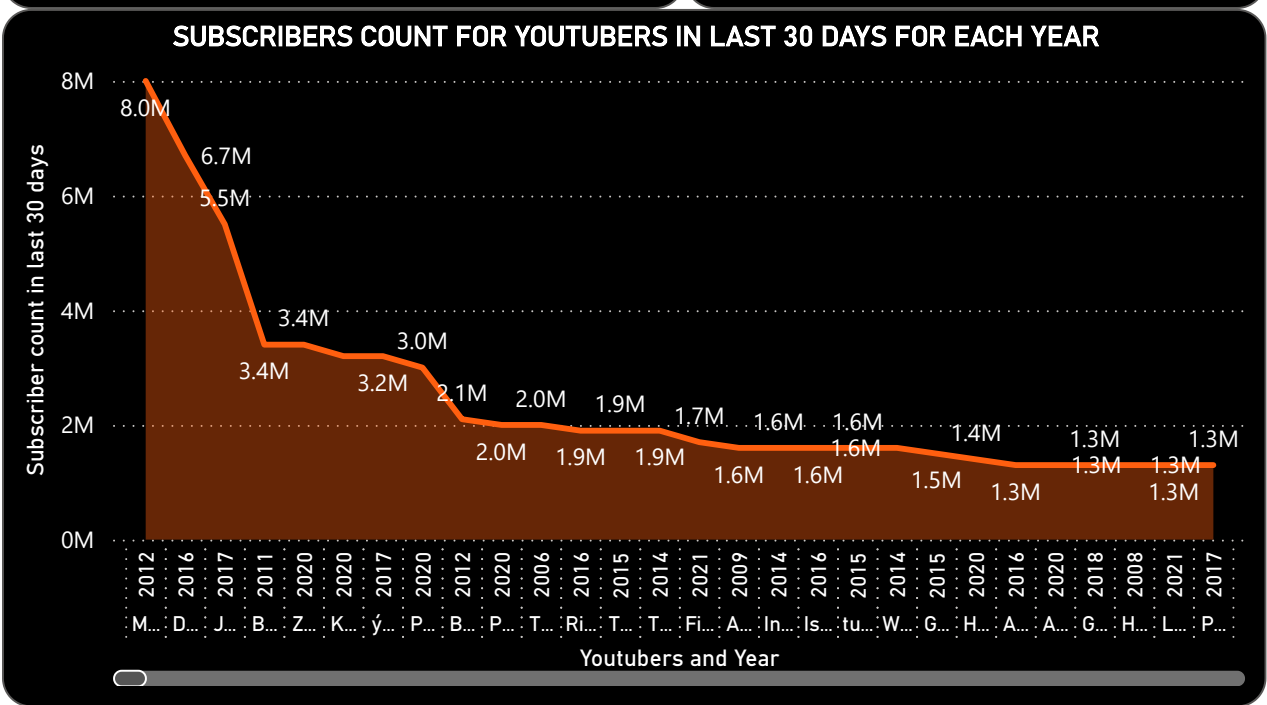


HIGHEST AND LOWEST EARNING OF YOUTUBER PER MONTH



TOTAL EARNINGS BY EACH CATEGORY

Category	Earnings (M)
Entertainment	2493.51M
Music	1425.73M
People & Blogs	919.95M
Comedy	589.23M
Film & Animation	429.86M
Education	397.97M
Shows	336.84M
Gaming	324.79M
News & Politics	212.98M
Sports	112.4M
Howto & Style	98.44M
Science & Technology	43.64M
Pets & Animals	40.73M
Autos & Vehicles	27.98M



TOTAL EARNING BY EACH COUNTRY

A horizontal bar chart with a black background and orange bars. The bars are arranged in descending order of earnings. Each bar is labeled with the country name on the left and the earnings value on the right. The earnings values are: 2821.51M, 1903.63M, 369.58M, 340.19M, 186.92M, 166.9M, 159.91M, 147.38M, 128.97M, 124.89M, 122.33M, 102.16M, 91.64M, and 89.46M. The bars for the United States and India are significantly longer than the others.

Country	Total Earning (M)
United States	2821.51M
India	1903.63M
Brazil	369.58M
South Korea	340.19M
United Kingdom	186.92M
Pakistan	166.9M
Argentina	159.91M
Russia	147.38M
United Arab Emirates	128.97M
Indonesia	124.89M
Colombia	122.33M
Turkey	102.16M
Mexico	91.64M
Japan	89.46M

