



Healthcare Dashboard

Office of Statewide Health
Planning and Development

All

All

Total Hospitals

864✓

Average Net Revenue

74.34M✓

Total Discharge

1.77K✓

Patient Days

11.61K✓

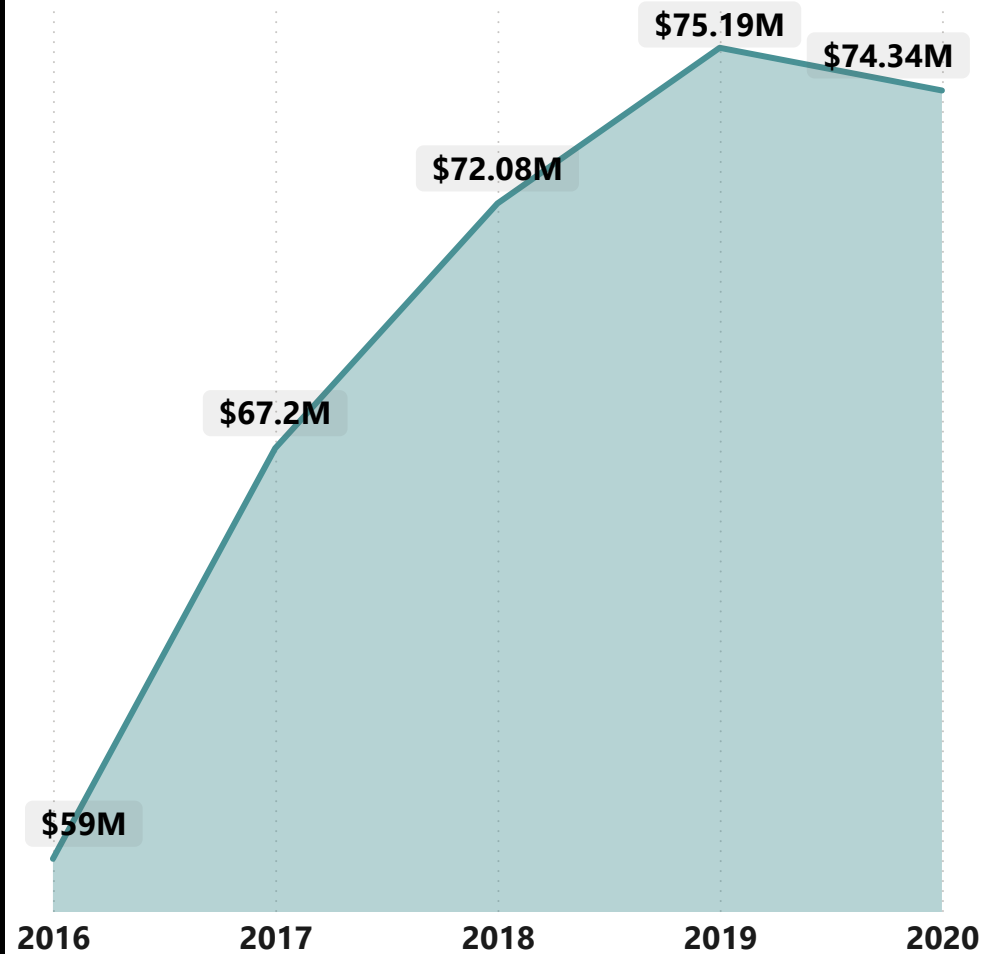
Average Patient Stays

7✓

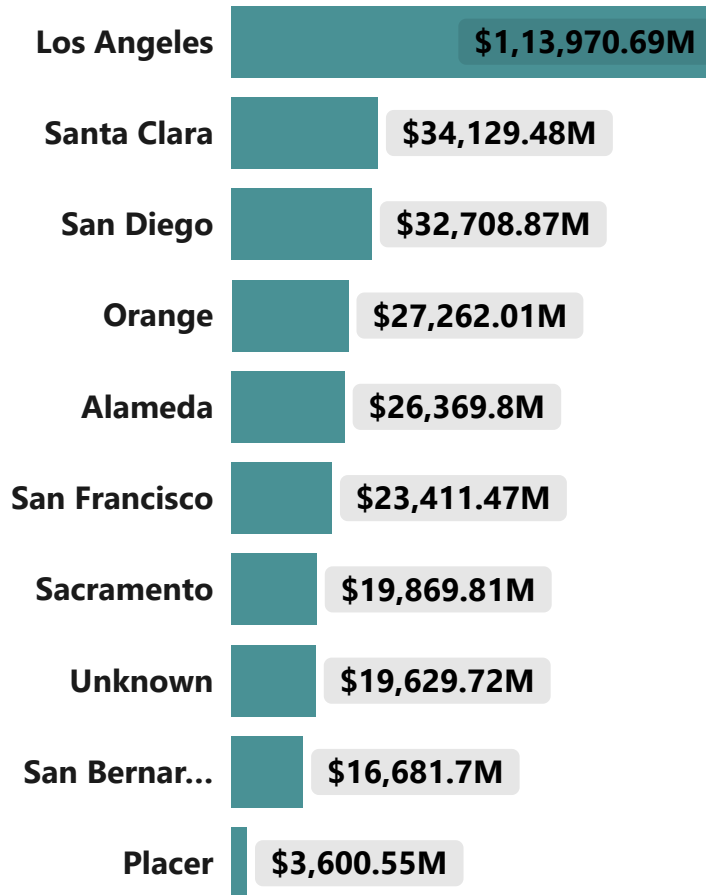
Total Patient Visit

26.59K✓

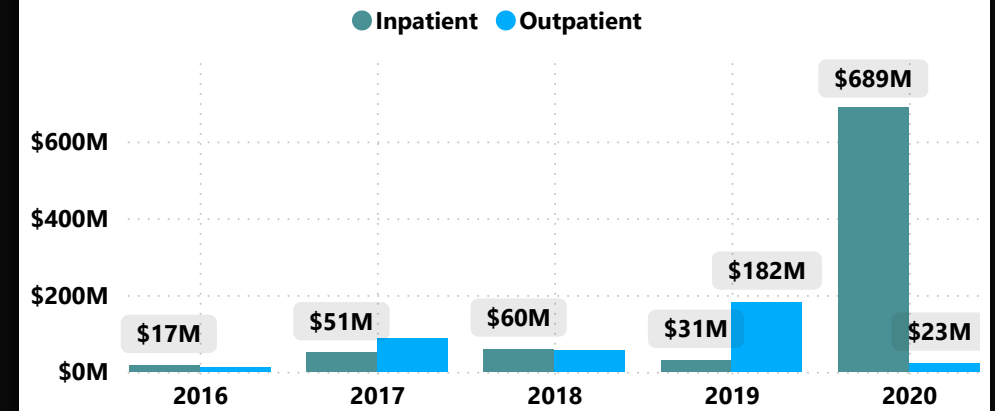
Net Revenue Trend



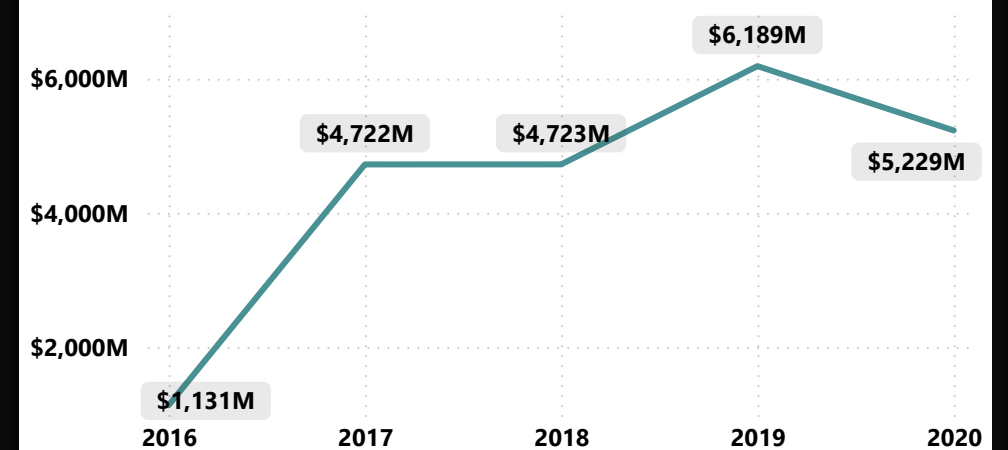
City-wise Revenue



Purchased Inpatient vs Outpatient Services

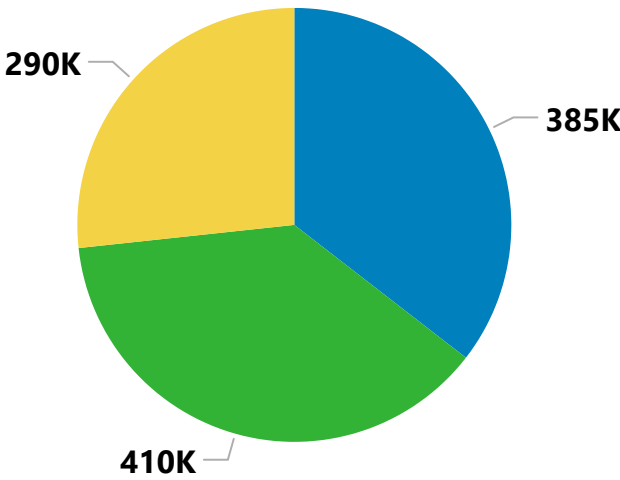


Capital Revenue Trend



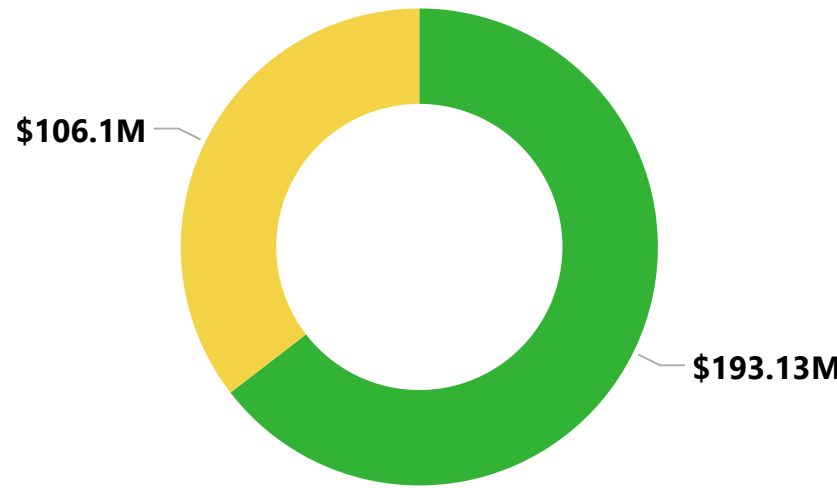
ADVENTIST HEALTH GLENDALE	11
ADVENTIST HEALTH WHITE MEMORIAL	11
ALHAMBRA HOSPITAL MEDICAL CENTER	14
AMERICAN RECOVERY CENTER	14
ANTELOPE VALLEY HOSPITAL	14
AURORA CHARTER OAK	14
AURORA LAS ENCINAS HOSPITAL	14
BARLOW RESPIRATORY HOSPITAL	14
BEVERLY HOSPITAL	14
BHC ALHAMBRA HOSPITAL	14
CALIFORNIA HOSPITAL MEDICAL CENTER	14
CALIFORNIA REHAB INSTITUTE	3
CALIFORNIA REHABILITATION INSTITUTE	11
CASA COLINA HOSPITAL AND CENTER FOR HEALTH CARE	14
CATALINA ISLAND MEDICAL CENTER	14
CEDARS-SINAI MARINA DEL REY HOSPITAL	6
CEDARS-SINAI MEDICAL CENTER	14
CENTINELA HOSPITAL MEDICAL CENTER	14
CHILDREN'S HOSPITAL - LOS ANGELES	10
CHILDREN'S HOSPITAL LOS ANGELES	4
CITRUS VALLEY MEDICAL CENTER - QV CAMPUS	7
CITY OF HOPE HELFORD CLINICAL RESEARCH HOSPITAL	14
COAST PLAZA HOSPITAL	14
COLLEGE HOSPITAL	14

Available Beds Licenced Beds Staffed Beds



Gross Inpatient and Outpatient Revenue

Inpatient Outpatient



Auto recovery contains som...

View recovered files



Comparable

77.19%

Kaiser Foundation Health

22.80%

**Psychiatric Health
Facilities**

0.00%

Hospital-LTC Emphasis

0.00%

Shriners Hospitals

0.00%

State Hospitals

0.00%