

# Player Analysis






Final 11



Select your Final 11

Search

- ☐ Aaron Finch
- ☐ Aayan Afzal Khan
- ☐ Adam Zampa
- ☐ Adil Rashid
- ☐ Afif Hossain
- ☐ Ahmed Raza
- ☐ Aiden Markram
- ☐ Akeal Hosein
- ☐ Alex Hales
- ☐ Alishan Sharafu
- ☐ Alzarri Joseph
- ☒ Anrich Nortje
- ☐ Arshdeep Singh
- ☐ Aryan Lakra
- ☐ Ashton Agar
- ☐ Asif Ali

| Player's Name    | Image   | Team         | Batting Style  | Playing Role        | Bowling Style                        | Batting AVG. | Batting S/R | Economy | Bowling S/R | Bowling AVG. | Custom Batting Order |
|------------------|---|--------------|----------------|---------------------|--------------------------------------|--------------|-------------|---------|-------------|--------------|----------------------|
| Jos Buttler      |    | England      | Right hand Bat | Wicketkeeper Batter |                                      | 45.00        | 144.23      |         |             |              | 1                    |
| Rilee Rossouw    |    | South Africa | Left hand Bat  | Top order Batter    | Right arm Offbreak                   | 35.25        | 169.88      |         |             |              | 2                    |
| Virat Kohli      |    | India        | Right hand Bat | Top order Batter    | Right arm Medium                     | 98.67        | 136.41      |         |             |              | 3                    |
| Suryakumar Yadav |   | India        | Right hand Bat | Batter              | Right arm Medium, Right arm Offbreak | 59.75        | 189.68      |         |             |              | 4                    |
| Glenn Phillips   |  | New Zealand  | Right hand Bat | Wicketkeeper Batter | Right arm Offbreak                   | 40.20        | 158.27      |         |             |              | 5                    |

Team Performance

39.60

Batting Avg

154.54

Strike rate

19.71

Average Balls Faced

14.12

Bowling Avg.

13.09

Bowling S/R

6.47

Economy

41.15%

Dot ball %

Power Hitters

Anchors

Finishers

All Rounders

Specialist Fast Bowlers



## Anchors / Middle Order

Qualifier

Super 12

Select Player(s) by clicking the player's name to see their individual or combined strength.



| Name             | Team        | battingStyle     | Innings Batted | Runs | Balls faced | Strike rate | Batting Average | Batting Position | Boundary % |
|------------------|-------------|------------------|----------------|------|-------------|-------------|-----------------|------------------|------------|
| Virat Kohli      | India       | Top order Batter | 3              | 296  | 217         | 136.41      | 98.67           | 3                | 50.00%     |
| Suryakumar Yadav | India       | Top order Batter | 4              | 239  | 126         | 189.68      | 59.75           | 4                | 66.11%     |
| Lorcan Tucker    | Ireland     | Top order Batter | 3              | 204  | 163         | 125.15      | 40.80           | 3                | 49.02%     |
| Glenn Phillips   | Ireland     | Top order Batter | 4              | 201  | 127         | 158.27      | 40.20           | 4                | 61.69%     |
| Daryl Mitchell   | New Zealand | Top order Batter | 6              | 109  | 85          | 128.24      | 54.50           | 6                | 23.85%     |



Top order Batter

Virat Kohli

India

98.67

Batting Avg

136.41

Strike rate

36.17

Average Balls Faced

50.00%

Boundary %



### Batting Performance

Batting AVG.

| IND vs PAK | IND vs NT | IND vs SAF | BAN vs IND | IND vs ZIM | ENG vs IND |
|------------|-----------|------------|------------|------------|------------|
| 0.00       | 0.00      | 12.00      | 0.00       | 26.00      | 50.00      |

Batting S/R

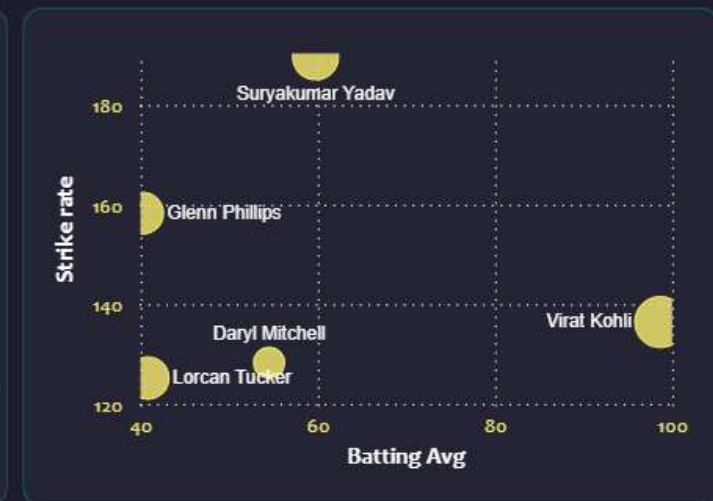
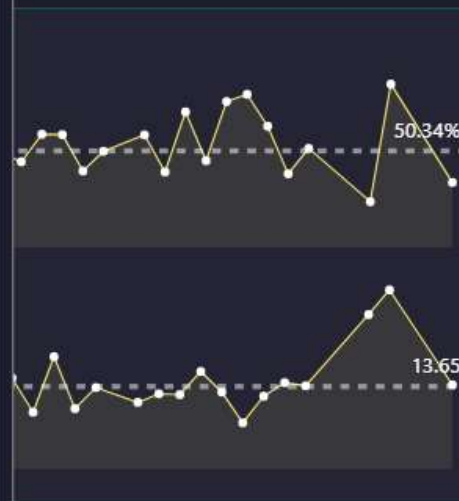
| IND vs PAK | IND vs NT | IND vs SAF | BAN vs IND | IND vs ZIM | ENG vs IND |
|------------|-----------|------------|------------|------------|------------|
| 154.72     | 140.91    | 109.09     | 145.45     | 104.00     | 125.00     |

Avg. Balls Faced

| IND vs PAK | IND vs NT | IND vs SAF | BAN vs IND | IND vs ZIM | ENG vs IND |
|------------|-----------|------------|------------|------------|------------|
| 53.00      | 44.00     | 11.00      | 44.00      | 25.00      | 40.00      |

Boundary %

| IND vs PAK | IND vs NT | IND vs SAF | BAN vs IND | IND vs ZIM | ENG vs IND |
|------------|-----------|------------|------------|------------|------------|
| 58.54%     | 38.71%    | 66.67%     | 59.38%     | 30.77%     | 44.00%     |



Power Hitters

Anchors

Finishers

All Rounders

Specialist Fast Bowlers




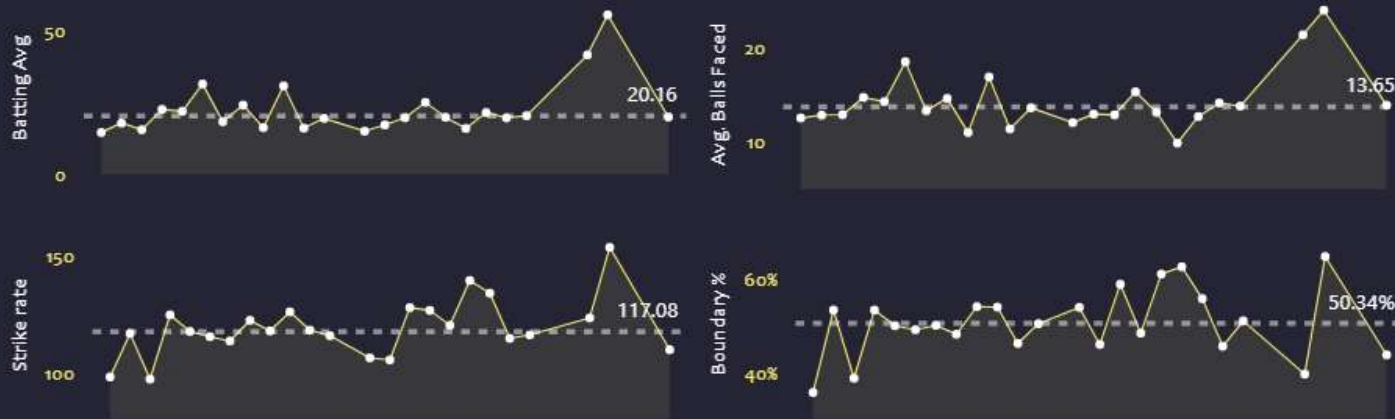
Power Hitters / Openers

Qualifier

Super 12

Select Player(s) by clicking the player's name to see their individual or combined strength.

| Name            | Team         | battingStyle   | Innings Batted | Runs | Balls faced | Strike rate | Batting Average | Batting Position | Boundary % |
|-----------------|--------------|----------------|----------------|------|-------------|-------------|-----------------|------------------|------------|
| Alex Hales      | England      | Right hand Bat | 6              | 212  | 144         | 147.22      | 42.40           | 2                | 64.15%     |
| Jos Buttler     | England      | Right hand Bat | 6              | 225  | 156         | 144.23      | 45.00           | 1                | 61.33%     |
| Kusal Mendis    | Sri Lanka    | Right hand Bat | 8              | 223  | 156         | 142.95      | 31.86           | 2                | 57.40%     |
| Quinton de Kock | South Africa | Left hand Bat  | 5              | 124  | 77          | 161.04      | 31.00           | 2                | 75.81%     |
| Rilee Rossouw   | South Africa | Left hand Bat  | 4              | 141  | 83          | 169.88      | 35.25           | 3                | 63.83%     |





Power Hitters

Anchors

Finishers

All Rounders

Specialist Fast Bowlers



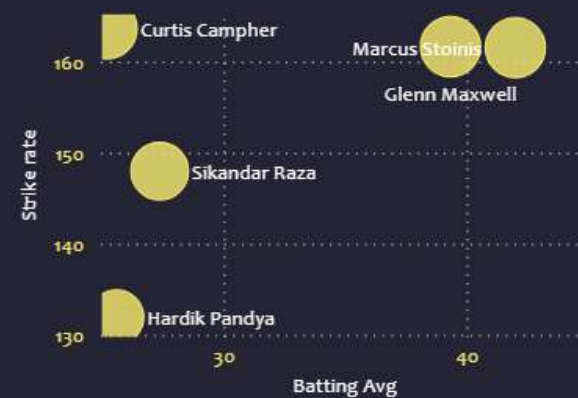
## Finisher / Lower Order Anchor

Qualifier

Super 12

Select Player(s) by clicking the player's name to see their individual or combined strength.

| Name           | Team      | Batting Style  | Bowling Style         | Innings Batted | Runs | Avg. Balls Faced | Batting Avg | Strike rate | Innings Bowled | Wickets | Economy | Bowling Strike Rate | Maidens |
|----------------|-----------|----------------|-----------------------|----------------|------|------------------|-------------|-------------|----------------|---------|---------|---------------------|---------|
| Curtis Campher | Ireland   | Right hand Bat | Right arm Medium fast | 6              | 126  | 12.83            | 25.20       | 163.64      | 4              | 2       | 9.25    | 24.00               | 0       |
| Glenn Maxwell  | Australia | Right hand Bat | Right arm Offbreak    | 4              | 118  | 18.25            | 39.33       | 161.64      | 2              | 3       | 6.00    | 6.33                | 0       |
| Marcus Stoinis | Australia | Right hand Bat | Right arm Medium      | 4              | 126  | 19.50            | 42.00       | 161.54      | 4              | 1       | 9.67    | 54.00               | 0       |
| Sikandar Raza  | Zimbabwe  | Right hand Bat | Right arm Offbreak    | 8              | 219  | 18.50            | 27.38       | 147.97      | 8              | 10      | 6.50    | 14.40               | 0       |
| Hardik Pandya  | India     | Right hand Bat | Right arm Medium fast | 5              | 128  | 19.40            | 25.60       | 131.96      | 6              | 8       | 8.11    | 13.50               | 0       |



Power Hitters

Anchors

Finishers

All Rounders

Specialist Fast Bowlers



## Specialist Fast Bowlers / Tail End

Qualifier

Super 12

Select Player(s) by clicking the player's name to see their individual or combined strength.


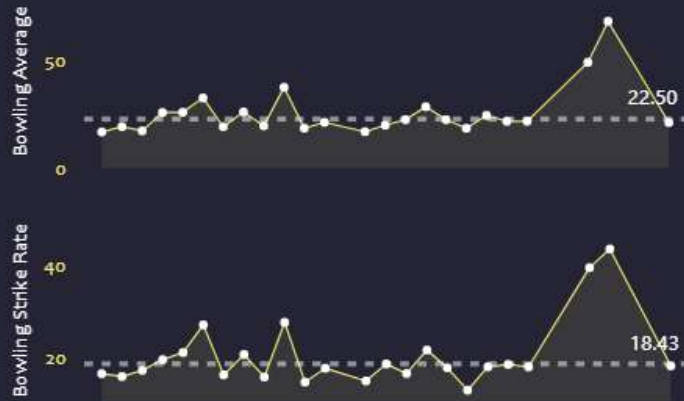
| Name                | Team         | bowlingStyle          | Bowling Style         | Innings Bowled | Balls Bowled | Runs Conceded | Wickets | Economy | Bowling Average | Bowling Strike Rate | Dot ball % | Maidens |
|---------------------|--------------|-----------------------|-----------------------|----------------|--------------|---------------|---------|---------|-----------------|---------------------|------------|---------|
| Sam Curran          | England      | Left arm Medium fast  | Left arm Medium fast  | 6              | 136          | 148           | 13      | 6.53    | 11.38           | 10.46               | 48.53%     | 0       |
| Anrich Nortje       | South Africa | Right arm Fast        | Right arm Fast        | 5              | 105          | 94            | 11      | 5.37    | 8.55            | 9.55                | 55.24%     | 0       |
| Shaheen Shah Afridi | Pakistan     | Left arm Fast         | Left arm Fast         | 7              | 151          | 155           | 11      | 6.16    | 14.09           | 13.73               | 46.36%     | 0       |
| Tim Southee         | New Zealand  | Right arm Medium fast | Right arm Medium fast | 5              | 104          | 114           | 7       | 6.58    | 16.29           | 14.86               | 50.00%     | 1       |

Bowling Average

Bowling Strike Rate

Economy

Dot ball %



Power Hitters

Anchors

Finishers

All Rounders

Specialist Fast Bowlers



## All Rounder / Lower Middle Order

Qualifier

Super 12

Select Player(s) by clicking the player's name to see their individual or combined strength.

| Name             | Team        | Batting Style  | Bowling Style          | Innings Batted | Runs | Batting Avg | Strike rate | Innings Bowled | Balls Bowled | Wickets | Economy | Bowling Strike Rate | Maidens |
|------------------|-------------|----------------|------------------------|----------------|------|-------------|-------------|----------------|--------------|---------|---------|---------------------|---------|
| Rashid Khan      | Afghanistan | Right hand Bat | Legbreak Googly        | 3              | 57   | 28.50       | 178.13      | 3              | 72           | 4       | 6.42    | 18.00               | 0       |
| Shadab Khan      | Pakistan    | Right hand Bat | Legbreak               | 6              | 98   | 24.50       | 168.97      | 7              | 156          | 11      | 6.35    | 14.18               | 0       |
| Mitchell Santner | New Zealand | Left hand Bat  | Slow Left arm Orthodox | 3              | 27   | 27.00       | 168.75      | 5              | 120          | 9       | 6.45    | 13.33               | 0       |
| Sikandar Raza    | Zimbabwe    | Right hand Bat | Right arm Offbreak     | 8              | 219  | 27.38       | 147.97      | 8              | 144          | 10      | 6.50    | 14.40               | 0       |

