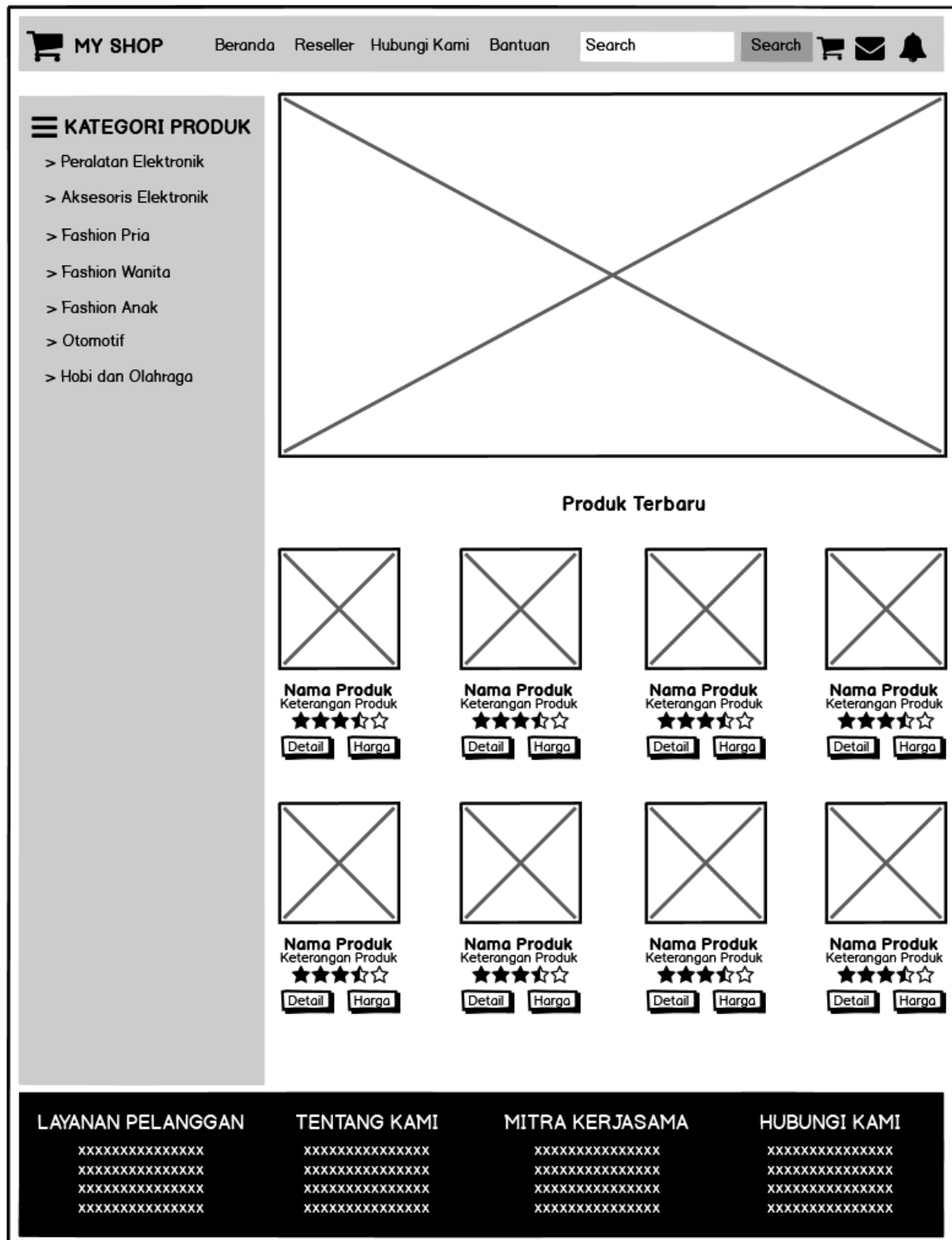


## PRAKTIKUM 7

### Framework Bootstrap (Layout, Mock Up)

Bentuk Desai Mock Up

Untitled Page



Copyright

## Kegiatan praktikum


### A. Konfigurasi

- Buka kembali folder bootstrap yang sudah digunakan pada pertemuan sebelumnya
- Buat file baru ketikkan kode berikut, simpan dengan nama file **layout.html**

```
1  <!DOCTYPE html>
2  <html>
3  <head>
4  <title>Membuat Layout</title>
5    <link href="css/bootstrap.min.css" rel="stylesheet">
6    <link href="fontawesome/css/all.min.css" rel="stylesheet">
7    <link href="css/style.css" rel="stylesheet">
8    <script src="js/jquery.min.js"></script>
9    <script src="js/bootstrap.min.js"></script>
10   <script src="js/bootstrap.js"></script>
11 </head>
12 <body>
13
14
15
16
17 </body>
18 </html>
```

- Selanjutnya tambahkan kode dibawah ini sesuai dengan desain Mock Up yang sudah ada.

a. Bagian Navigasi



Untuk bagian navigasi silahkan ketikkan kode berikut:

```
<nav class="navbar navbar-expand-lg navbar-light bg-warning fixed-top">
  <div class="container">
    <h3><i class="fas fa-cart-plus text-success mr-2"></i></h3>
    <a class="navbar-brand font-weight-bold" href="#">MY SHOP</a>
    <button class="navbar-toggler" type="button" data-toggle="collapse"
    datatarget="#navbarSupportedContent" aria-controls="navbarSupportedContent" aria-
    expanded="false" arialabel="Toggle navigation">
      <span class="navbar-toggler-icon"></span>
    </button>
    <div class="collapse navbar-collapse" id="navbarSupportedContent">
      <ul class="navbar-nav ml-auto mr-4">
        <li class="nav-item active">
          <a class="nav-link" href="#">BERANDA <span class="sr-only">(current)</span></a>
        </li>
        <li class="nav-item active">
          <a class="nav-link" href="#">RESELLER <span class="sr-only">(current)</span></a>
        </li>
        <li class="nav-item active">
          <a class="nav-link" href="#">HUBUNGI KAMI <span class="sr-only">(current)</span></a>
        </li>
        <li class="nav-item active">
          <a class="nav-link" href="#">BANTUAN <span class="sr-only">(current)</span></a>
        </li>
      </ul>
      <form class="form-inline my-2 my-lg-0">
        <input class="form-control mr-sm-2" type="search" placeholder="Search" aria-label="Search">
        <button class="btn btn-outline-success my-2 my-sm-0" type="submit">Search</button>
      </form>
      <div class="icon mt-2"><h5>
        <i class="fas fa-cart-plus ml-3 mr-3"></i>
        <i class="fas fa-envelope mr-3"></i>
        <i class="fas fa-bell mr-3"></i>
      </h5></div>
    </div>
  </div>
</nav>
```

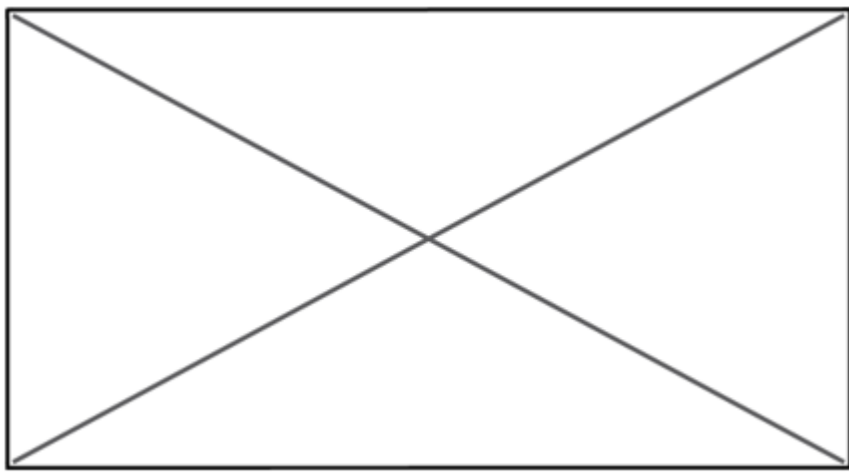
b. Bagian Menu



Untuk bagian menu kategori produk silahkan ketikkan kode berikut:

```
<div class="row mt-5 no-gutters">
  <div class="col-md-2 bg-light">
    <ul class="list-group list-group-flush p-2 pt-4">
      <li class="list-group-item bg-warning"><i class="fas fa-list"></i> Kategori Produk</li>
      <li class="list-group-item"><i class="fas fa-angle-right"></i> Peralatan Elektronik</li>
      <li class="list-group-item"><i class="fas fa-angle-right"></i> Aksesoris Elektronik</li>
      <li class="list-group-item"><i class="fas fa-angle-right"></i> Fashion Wanita</li>
      <li class="list-group-item"><i class="fas fa-angle-right"></i> Fashion Pria</li>
      <li class="list-group-item"><i class="fas fa-angle-right"></i> Otomotif</li>
      <li class="list-group-item"><i class="fas fa-angle-right"></i> Olahraga</li>
    </ul>
  </div>
```

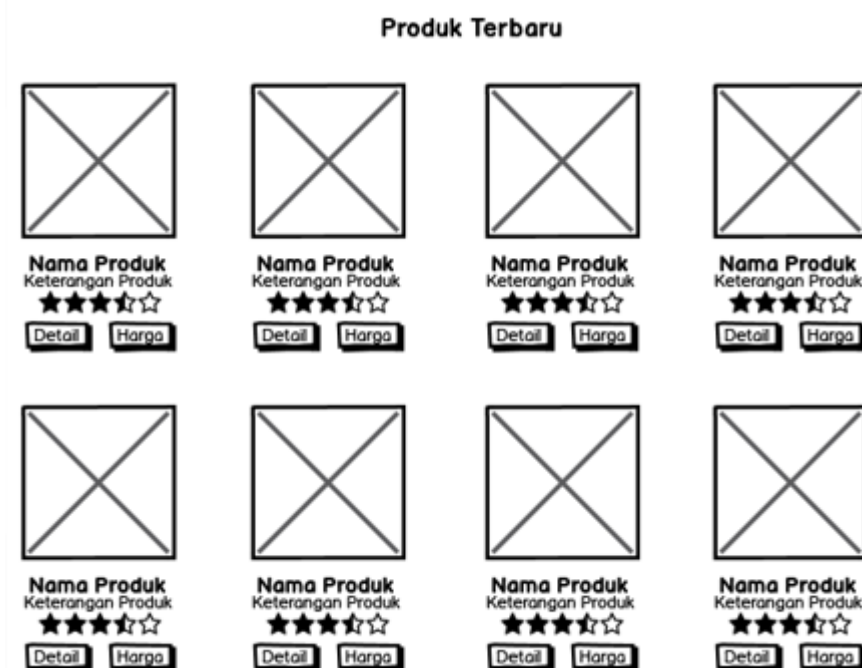
c. Jumbotron atau carousel



Untuk bagian carousel/slider silahkan ketikkan kode berikut:

```
<div class="col-md-10">
  <div id="carouselExampleControls" class="carousel slide" data-ride="carousel">
    <div class="carousel-inner">
      <div class="carousel-item active">
        
      </div>
      <div class="carousel-item">
        
      </div>
      <div class="carousel-item">
        
      </div>
    </div>
    <a class="carousel-control-prev" href="#carouselExampleControls" role="button"
    dataslide="prev">
      <span class="carousel-control-prev-icon" aria-hidden="true"></span>
      <span class="sr-only">Previous</span>
    </a>
    <a class="carousel-control-next" href="#carouselExampleControls" role="button"
    dataslide="next">
      <span class="carousel-control-next-icon" aria-hidden="true"></span>
      <span class="sr-only">Next</span>
    </a>
  </div>
```

d. Bagian konten



Untuk bagian menu produk silahkan ketikkan kode berikut:

```
<h4 class="text-center font-weight-bold mr-4">Produk Terbaru</h4>
<div class="row mx-auto">
  <div class="card ml-2 mr-2" style="width: 16rem;">
    
    <div class="card-body bg-light">
      <h5 class="card-title">Headphone</h5>
      <p class="card-text">Nama Produk.</p>
      <i class="fas fa-star text-success"></i>
      <i class="fas fa-star text-success"></i>
      <i class="fas fa-star text-success"></i>
      <i class="fas fa-star-half-alt text-success"></i>
      <i class="far fa-star text-success"></i><br>
      <a href="#" class="btn btn-primary" data-target="#produk1" datatoggle="modal">Detail</a>
      <a href="#" class="btn btn-danger">Harga</a>
    </div>
  </div>
  <div class="card ml-2 mr-2" style="width: 16rem;">
    
    <div class="card-body bg-light">
      <h5 class="card-title">Headphone</h5>
      <p class="card-text">Nama Produk.</p>
      <i class="fas fa-star text-success"></i>
      <i class="fas fa-star text-success"></i>
      <i class="fas fa-star text-success"></i>
      <i class="fas fa-star-half-alt text-success"></i>
      <i class="far fa-star text-success"></i><br>
      <a href="#" class="btn btn-primary">Detail</a>
      <a href="#" class="btn btn-danger">Harga</a>
    </div>
  </div>
  <div class="card ml-2 mr-2" style="width: 16rem;">
    
    <div class="card-body bg-light">
      <h5 class="card-title">Headphone</h5>
      <p class="card-text">Nama Produk.</p>
      <i class="fas fa-star text-success"></i>
      <i class="fas fa-star text-success"></i>
      <i class="fas fa-star text-success"></i>
      <i class="fas fa-star-half-alt text-success"></i>
      <i class="far fa-star text-success"></i><br>
      <a href="#" class="btn btn-primary">Detail</a>
      <a href="#" class="btn btn-danger">Harga</a>
    </div>
  </div>
</div>
```

```

<div class="row mx-auto">
  <div class="card ml-2 mr-2" style="width: 16rem;">
    
    <div class="card-body bg-light">
      <h5 class="card-title">Headphone</h5>

      <p class="card-text">Nama Produk.</p>
      <i class="fas fa-star text-success"></i>
      <i class="fas fa-star text-success"></i>
      <i class="fas fa-star text-success"></i>
      <i class="fas fa-star-half-alt text-success"></i>
      <i class="far fa-star text-success"></i><br>
      <a href="#" class="btn btn-primary">Detail</a>
      <a href="#" class="btn btn-danger">Harga</a>
    </div>
  </div>
  <div class="card ml-2 mr-2" style="width: 16rem;">
    
    <div class="card-body bg-light">
      <h5 class="card-title">Headphone</h5>

      <p class="card-text">Nama Produk.</p>
      <i class="fas fa-star text-success"></i>
      <i class="fas fa-star text-success"></i>
      <i class="fas fa-star text-success"></i>
      <i class="fas fa-star-half-alt text-success"></i>
      <i class="far fa-star text-success"></i><br>
      <a href="#" class="btn btn-primary">Detail</a>
      <a href="#" class="btn btn-danger">Harga</a>
    </div>
  </div>
  <div class="card ml-2 mr-2" style="width: 16rem;">
    
    <div class="card-body bg-light">
      <h5 class="card-title">Headphone</h5>

      <p class="card-text">Nama Produk.</p>
      <i class="fas fa-star text-success"></i>
      <i class="fas fa-star text-success"></i>
      <i class="fas fa-star text-success"></i>
      <i class="fas fa-star-half-alt text-success"></i>
      <i class="far fa-star text-success"></i><br>
      <a href="#" class="btn btn-primary">Detail</a>
      <a href="#" class="btn btn-danger">Harga</a>
    </div>
  </div>
</div>

```

e. Bagian Footer

LAYANAN PELANGGAN	TENTANG KAMI	MITRA KERJASAMA	HUBUNGI KAMI
XXXXXXXXXXXXXXXXXXXX XXXXXXXXXXXXXXXXXXXX XXXXXXXXXXXXXXXXXXXX XXXXXXXXXXXXXXXXXXXX	XXXXXXXXXXXXXXXXXXXX XXXXXXXXXXXXXXXXXXXX XXXXXXXXXXXXXXXXXXXX XXXXXXXXXXXXXXXXXXXX	XXXXXXXXXXXXXXXXXXXX XXXXXXXXXXXXXXXXXXXX XXXXXXXXXXXXXXXXXXXX XXXXXXXXXXXXXXXXXXXX	XXXXXXXXXXXXXXXXXXXX XXXXXXXXXXXXXXXXXXXX XXXXXXXXXXXXXXXXXXXX XXXXXXXXXXXXXXXXXXXX
Copyright			

Untuk bagian footer dan copyright silahkan ketikkan kode berikut:

```
<footer class="bg-dark text-white">
  <div class="row">
    <div class="col-md-3"><h3>LAYANAN PELANGGAN</h3>
    <p>Lorem ipsum dolor sit amet, consectetur adipisicing elit, sed do eiusmod
    tempor incididunt ut labore et dolore magna aliqua. Ut enim ad minim veniam,
    quis nostrud exercitation ullamco laboris nisi ut aliquip ex ea commodo
    consequat. Duis aute irure dolor in reprehenderit in voluptate velit esse
    cillum dolore eu fugiat nulla pariatur. Excepteur sint occaecat cupidatat non
    proident, sunt in culpa qui officia deserunt mollit anim id est laborum.</p></div>
    <div class="col-md-3"><h3>TENTANG KAMI</h3>
    <p>Lorem ipsum dolor sit amet, consectetur adipisicing elit, sed do eiusmod
    tempor incididunt ut labore et dolore magna aliqua. Ut enim ad minim veniam,
    quis nostrud exercitation ullamco laboris nisi ut aliquip ex ea commodo
    consequat. Duis aute irure dolor in reprehenderit in voluptate velit esse
    cillum dolore eu fugiat nulla pariatur. Excepteur sint occaecat cupidatat non
    proident, sunt in culpa qui officia deserunt mollit anim id est laborum.</p></div>
    <div class="col-md-3"><h3>MITRA KERJA SAMA</h3>
    <p>Lorem ipsum dolor sit amet, consectetur adipisicing elit, sed do eiusmod
    tempor incididunt ut labore et dolore magna aliqua. Ut enim ad minim veniam,
    quis nostrud exercitation ullamco laboris nisi ut aliquip ex ea commodo
    consequat. Duis aute irure dolor in reprehenderit in voluptate velit esse
    cillum dolore eu fugiat nulla pariatur. Excepteur sint occaecat cupidatat non
    proident, sunt in culpa qui officia deserunt mollit anim id est laborum.</p></div>
    <div class="col-md-3"><h3>HUBUNGI KAMI</h3><p>Lorem ipsum dolor sit amet,
    consectetur adipisicing elit, sed do eiusmod
    tempor incididunt ut labore et dolore magna aliqua. Ut enim ad minim veniam,
    quis nostrud exercitation ullamco laboris nisi ut aliquip ex ea commodo
    consequat. Duis aute irure dolor in reprehenderit in voluptate velit esse
    cillum dolore eu fugiat nulla pariatur. Excepteur sint occaecat cupidatat non
    proident, sunt in culpa qui officia deserunt mollit anim id est laborum.</p></div>
  </div>
</footer>
<div class="copyright text-center text-white font-weight-bold bg-warning p-2">
  <h3> DEVELOP BY:</h3><i class="far fa-copyright"></i>
</div>
```



- f. Buat file baru simpan dengan nama file **style.css** kemudian ketikkan kode berikut:

```
.card p{  
margin-top: -10px;  
margin-bottom: 1px;  
}  
.row .card:hover{  
box-shadow: 2px 2px 2px rgba(0,0,0,0.4);  
transform: scale(1.02);  
}  
.carousel-item{  
height: 400px;  
}
```

### Tugas Praktikum

- a. Kerjakan praktikum diatas dan buatlah link antar halaman untuk setiap menu yang ada
- b. Silahkan gunakan komponen bootstrap yang berbeda untuk setiap bentuk layout