

# ORDERS REPORT

Category ▾

☒ City Row ...

☒ New Yor... 4.5M

☒ Los Ange... 3.8M

☒ Order ... Ord...

☒ CA-2015-... 1

☒ CA-2016-... 1

☒ Ship ... Ship...

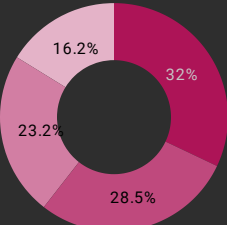
🔍 Type to search

☒ Standard... 1.2K

☒ Second ... 653

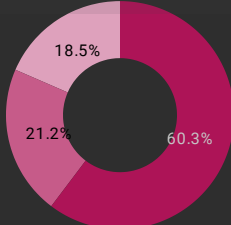
No Of Orders  
9,994

Total orders by region



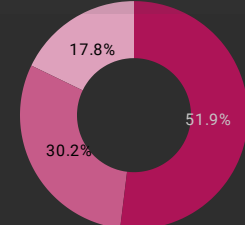
Total Profit  
286,397

Total orders by category



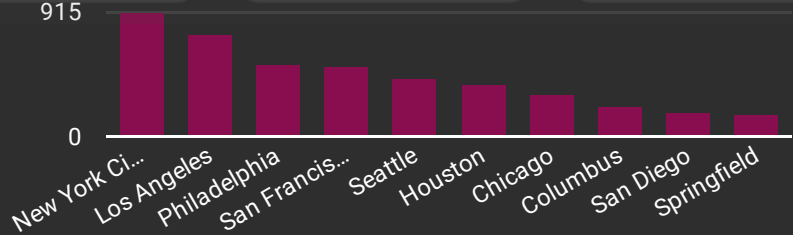
Segment  
3

Total orders by segment

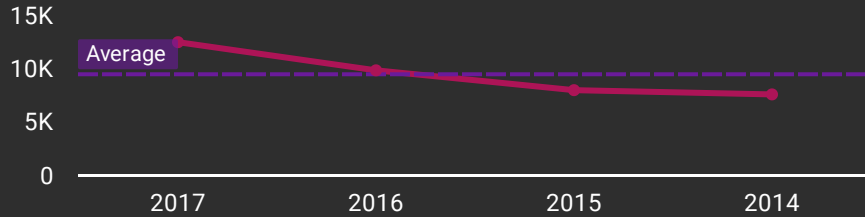


Customer ID  
793

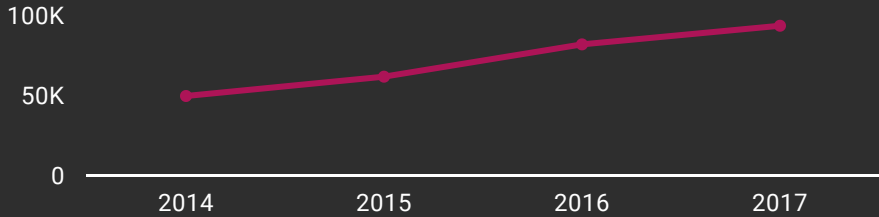
Orders by city



No of orders by year



Profit by Year



Order Date	Quantity	Quantity ▾
Nov 10, 2016	7	
Sep 2, 2017	5	
Sep 5, 2016	3	
Dec 2, 2017	5	

1 - 100 / 5244 < >

Order Date	Region	Quantity ▾
Dec 2, 2017	West	
Dec 11, 2016	West	
Dec 6, 2016	West	
Dec 8, 2017	West	

1 - 100 / 2956 < >

Order Date	City	Quantity ▾
Dec 8, 2017	San Francis...	
Sep 20, 2017	New York City	
Nov 3, 2016	Los Angeles	
Nov 24, 2015	Los Angeles	
Sep 13, 2016	Omaha	