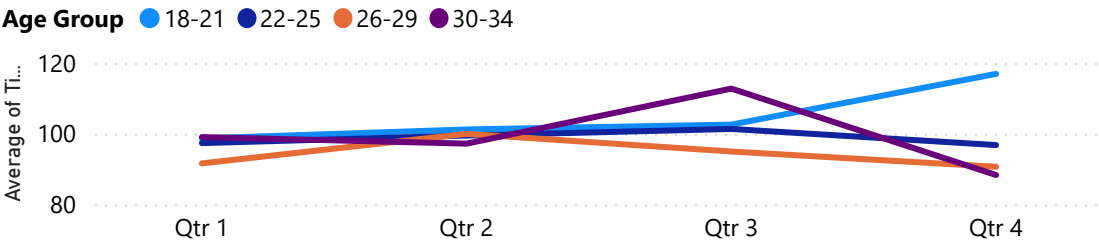


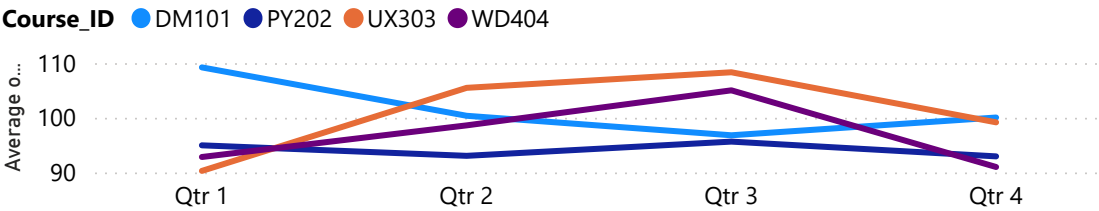
# DATA VISUALIZATION OF THE COURSE DATA

## Zylentrix Assignment

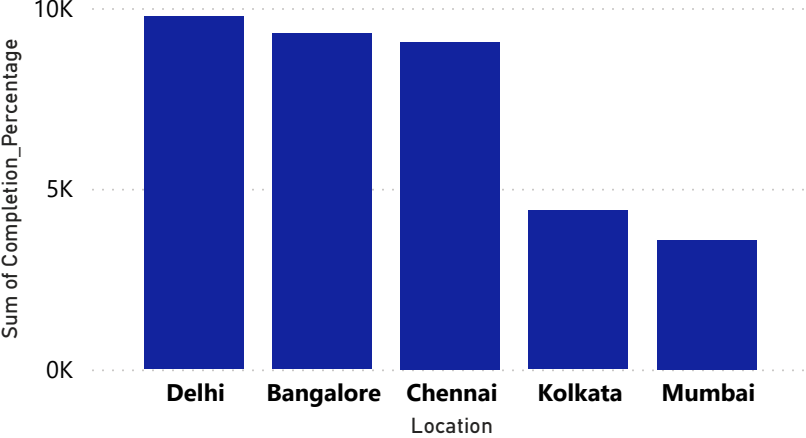
Average Engagement of Different Age group over quarters



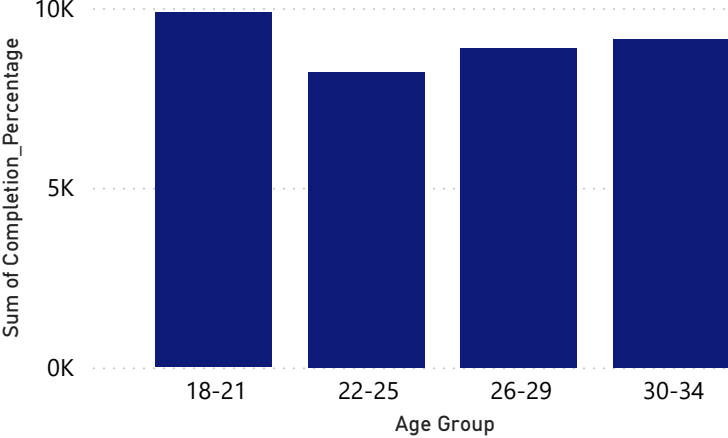
Average Engagement of Different Courses over quarters



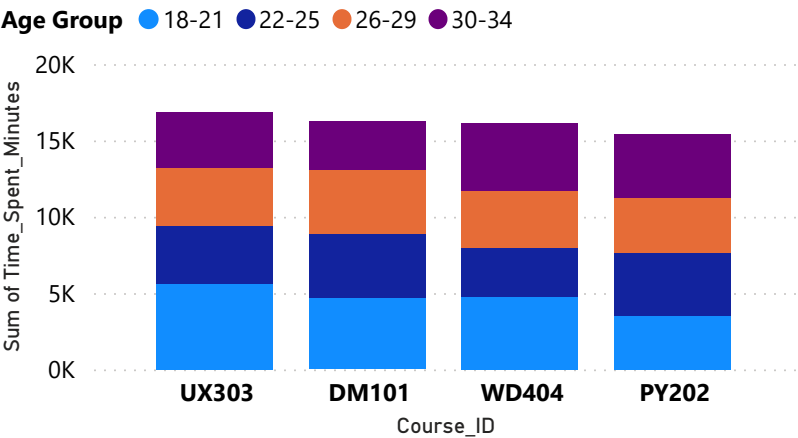
Sum of Completion\_Percentage by Location



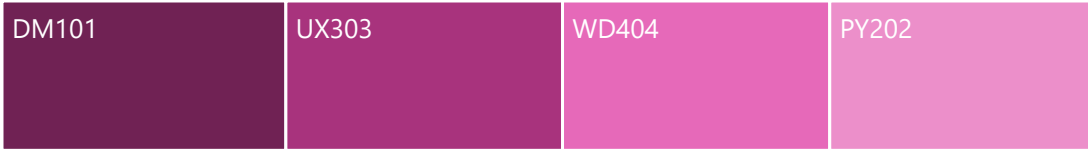
Sum of Completion\_Percentage by Age Group



Engagement by Course and Age group



Average of Time\_Spent\_Minutes by Course\_ID



Location	DM101	PY202	UX303	WD404	Total
Bangalore	3.13	3.13	3.13	3.13	3.13
Chennai	3.63	3.63	3.63	3.63	3.63
Delhi	2.25	2.25	2.25	2.25	2.25
Kolkata	2.67	2.67	2.67	2.67	2.67
Mumbai	3.00	3.00	3.00	3.00	3.00
Total	2.96	2.96	2.96	2.96	2.96