

BANK LOAN REPORT | SUMMARY



Summary

Overview

Details

State

All

Grade

All

Purpose

All

Total Loan Applications

38.6K

MTD

4.3K

MoM

6.9%

Total Funded Amount

\$435.8M

MTD

\$54.0M

MoM

13.0%

Total Amount Received

473.1M

MTD

58.1M

MoM

15.8%

Avg Rate of Interest

12.0%

MTD

12.4%

MoM

3.5%

Avg DTI

13.3%

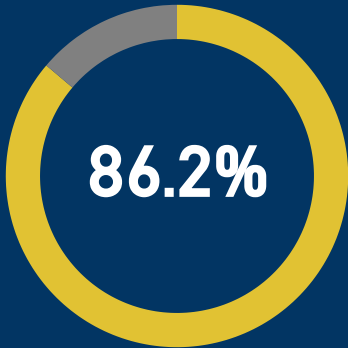
MTD

13.7%

MoM

2.7%

GOOD LOAN ISSUED



Good Loan Applications

33K

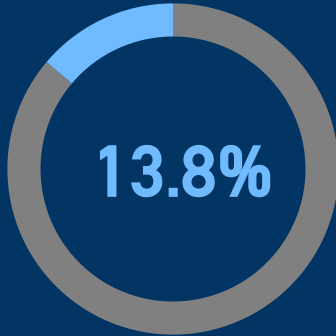
Good load Funded Amount

\$370.2M

Good Loan received amount

\$435.8M

BAD LOAN ISSUED



Bad Loan Applications

5K

Bad load Funded Amount

\$65.5M

Bad Loan received amount

\$37.3M

LOAN STATUS

Loan Status	Total Loan Applications	Total Funded Amount	Total Amount Received	MoM Funded Amount	MTD Amount Received	Avg Interest Rate	Avg Dti
Current	1098	\$1,88,66,500	24199914	37.61%	4934318	15.10%	14.72%
Charged Off	5333	\$6,55,32,225	37284763	16.26%	5324211	13.88%	14.00%
Fully Paid	32145	\$35,13,58,350	411586256	10.51%	47815851	11.64%	13.17%
Total	38576	\$43,57,57,075	473070933	13.04%	58074380	12.05%	13.33%

BANK LOAN REPORT | OVERVIEW



Summary

Overview

Details

Select Measure

Total Funded Amount

State

All

Grade

All

Good vs Bad Loan

All

Total Loan Applications

38.6K

MTD

4.3K

MoM

6.9%

Total Funded Amount

\$435.8M

MTD

\$54.0M

MoM

13.0%

Total Amount Received

473.1M

MTD

58.1M

MoM

15.8%

Avg Rate of Interest

12.0%

MTD

12.4%

MoM

3.5%

Avg DTI

13.3%

MTD

13.7%

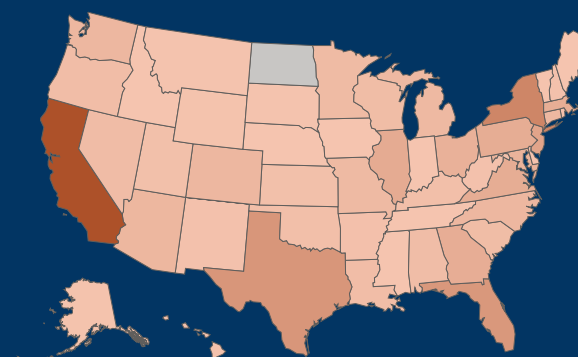
MoM

2.7%

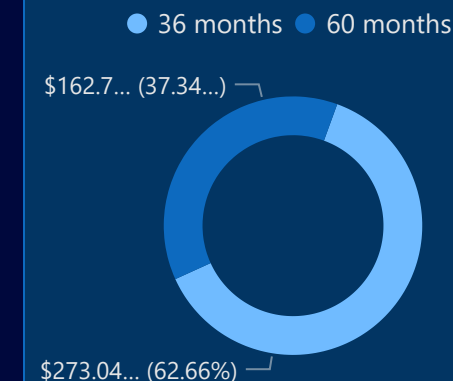
Total Funded Amount by Month



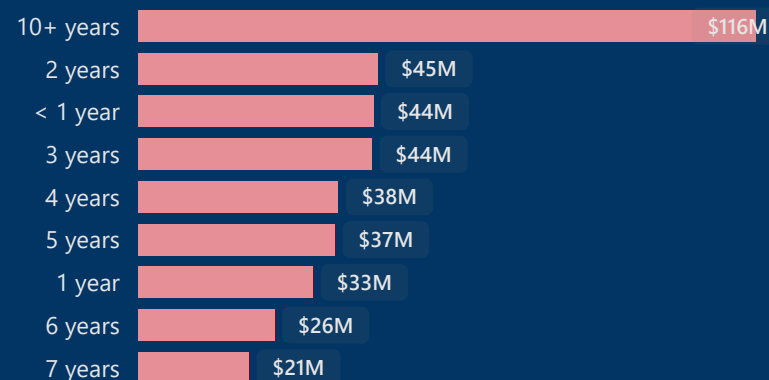
Total Funded Amount by State




Total Funded Amount by Term



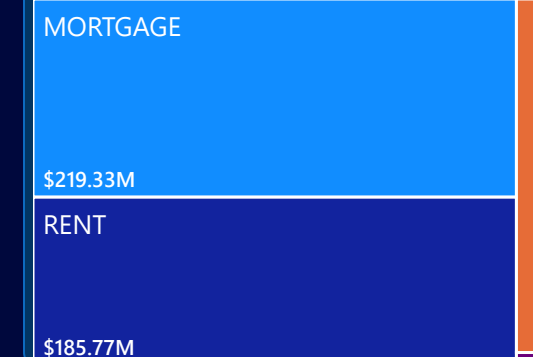
Total Funded Amount by Employee_length



Total Funded Amount by Purpose



Total Funded Amount by Home_ownership



BANK LOAN REPORT | DETAILS



Total Loan Applications

38.6K

MTD

4.3K

MoM

6.9%

Total Funded Amount

\$435.8M

MTD

\$54.0M

MoM

13.0%

Total Amount Received

473.1M

MTD

58.1M

MoM

15.8%

Avg Rate of Interest

12.0%

MTD

12.4%

MoM

3.5%

Avg DTI

13.3%

MTD

13.7%

MoM

2.7%

Summary

Overview

Details

State

All

Grade

All

Good vs Bad Loan

All

id	Purpose	Home_Ownership	Grade	Sub_Grade	Issue_Date	Total Funded Amount	Int_rate	Installment	Amount Received
54734	Debt consolidation	RENT	B	B4	09 August 2021	\$25,000	0.12	829.10	29330
55742	credit card	RENT	B	B5	08 May 2021	\$7,000	0.11	228.22	8216
57245	Debt consolidation	OWN	C	C2	10 March 2021	\$1,200	0.13	40.50	1458
57416	Debt consolidation	RENT	C	C3	09 November 2021	\$10,800	0.14	366.86	13208
58915	Debt consolidation	RENT	B	B3	08 April 2021	\$7,500	0.10	162.34	5844
59006	credit card	MORTGAGE	C	C5	09 September 2021	\$3,000	0.14	102.92	3705
61390	credit card	MORTGAGE	A	A5	10 February 2021	\$4,000	0.08	125.13	4452
61419	Debt consolidation	RENT	D	D2	10 February 2021	\$5,600	0.15	194.02	6475
62102	Debt consolidation	RENT	B	B1	10 April 2021	\$3,200	0.10	103.08	3414
65426	car	MORTGAGE	B	B1	09 August 2021	\$4,000	0.11	131.22	2755
65640	home improvement	MORTGAGE	C	C2	08 May 2021	\$5,000	0.11	87.19	3154
66431	Debt consolidation	RENT	B	B5	09 February 2021	\$2,525	0.12	84.12	3028
66749	Debt consolidation	MORTGAGE	C	C4	08 December 2021	\$10,625	0.13	360.43	12975
66943	Debt consolidation	RENT	B	B4	10 August 2021	\$2,800	0.11	61.57	3144
66964	Debt consolidation	MORTGAGE	D	D3	08 June 2021	\$7,500	0.13	253.58	9129
67503	Debt consolidation	MORTGAGE	A	A4	09 October 2021	\$10,000	0.09	316.11	11280
68163	small business	MORTGAGE	A	A3	10 February 2021	\$3,000	0.07	92.82	3342
68381	Debt consolidation	RENT	A	A5	08 March 2021	\$6,625	0.09	209.54	7542
68417	credit card	MORTGAGE	C	C1	08 May 2021	\$10,000	0.11	327.53	11500