

Digital portfolio

STUDENTS:E. Bakiyalakshmi

REGISTER NO AND NMID : autanm1111124uaic006

DEPARTMENT:II-YEAR B. SC. Artificial Intelligence


**COLLEGE:COLLEGE/UNIVERSITY: Krishnasamy College of Science,
Arts & Management For Women, Annamalai University**



PROJECT TITLE

Digital portfolio

A digital portfolio summary showcases your projects, skills, experience, achievements, and personal statement, highlighting your expertise and accomplishments in a concise manner, tailored to your target audience and industry.





AGENDA

- 1. Problem statement**
 - 2. Project Overview**
 - 3. End Users**
 - 4. Tools and Technologies**
 - 5. Portfolio design and Layout**
 - 6. Features and Functionality**
 - 7. Results and screenshots**
 - 8. Conclusion**
 - 9. Github Link**
- 



PROBLEM STATEMENT

A problem statement is a clear and concise description of a problem or challenge that needs to be addressed, outlining the issue, its impact, and the goals for solving it.



PROJECT OVERVIEW

A project overview provides a brief summary of a project's key elements, including project goals, objectives, scope, and timeline. It gives stakeholders a quick understanding of the project's purpose, scope, and expectations, outlining what the project aims to achieve, specific outcomes, boundaries, deliverables, schedule, and milestones.

WHO ARE THE END USERS?

1. **_Students_:** Individuals pursuing education, resources, tools, or platforms for learning, research, or academic support.
2. **_Job Seekers_:** People looking for employment opportunities, utilizing job boards, career platforms, or professional networks.
3. **_Freelancers_:** Independent professionals offering services, often using platforms, tools, or networks to find clients or manage projects.
4. **_professionals_:** Individuals working in various industries, utilizing tools, software, or platforms to perform job tasks, enhance productivity, or advance their careers.



TOOLS AND TECHNIQUES

Text Editors/IDEs:

Visual Studio Code (VS Code): A popular and versatile code editor with extensive extensions for **HTML, CSS, and JavaScript.**

Sublime Text: A lightweight and highly customizable text editor.

Atom: A hackable text editor built by GitHub.





CONTINUE.....

WebStorm: A powerful, feature-rich IDE specifically designed for web development.

Browser Developer Tools:

Built-in tools in browsers like Chrome, Firefox, and Edge for inspecting HTML, debugging CSS, and executing JavaScript in real-time.

Version Control Systems:



Git: Essential for tracking changes, collaborating with others, and managing different versions of your codebase.

GitHub/GitLab/Bitbucket: Platforms for hosting Git repositories and facilitating collaboration.






PORTFOLIO DESIGN AND LAYOUT

For a portfolio website, key sections might include:

- 1.*Home/About Me*: Introduction, bio, and background.
- 2.*Projects*: Showcase of work, with images, descriptions, and links.
- 3.*Contact*: Contact information, form, or social media links.

A*responsive layout* ensures the site adapts to different screen sizes, providing an optimal user experience on both:

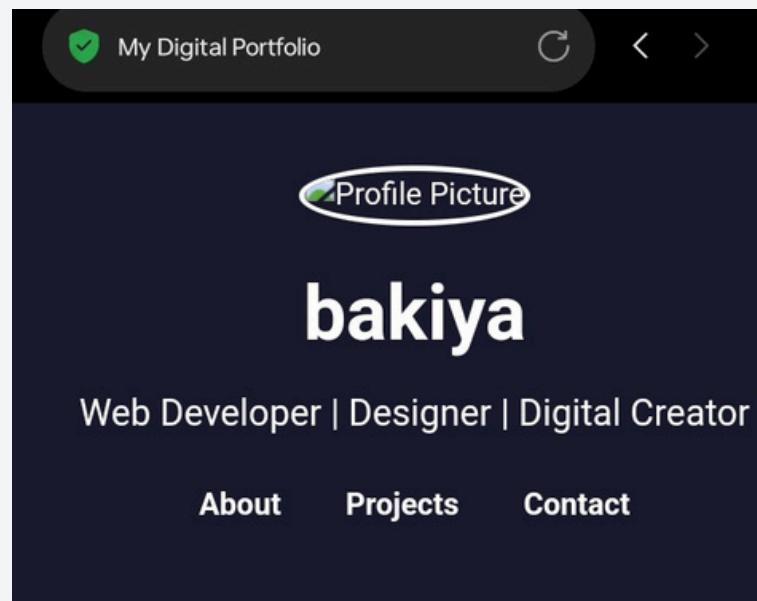
- 1.*Mobile*: Smartphones and small screens.
 - 2.*Desktop*: Larger screens and monitors.
- This ensures accessibility and usability across devices.
- 



FEATURES AND FUNCTIONALITY

A portfolio's features and functionalities include project showcase, filtering and categorization, image and media gallery, case studies, testimonials, responsive design, easy navigation, contact form, social media integration, and update/edit capabilities. These elements help effectively showcase work and connect with visitors.

RESULTS AND SCREENSHOTS



About Me

Hi, I'm **bakiya**. Welcome to my digital portfolio! I specialize in creating modern and responsive websites, blending creativity with functionality. My goal is to build impactful digital experiences that stand out.

My Projects





CONCLUSION

Portfolio conclusion examples often involve reflecting on your growth and learning throughout the portfolio creation process, highlighting your key accomplishments, and looking forward to future applications of your skills and knowledge.



THANK
YOU