

Attendance Insights

91.83%

presence %

10.00%

WFH %

1.10%

SL %

4369

Total Working Days

Month Filter

Apr 22

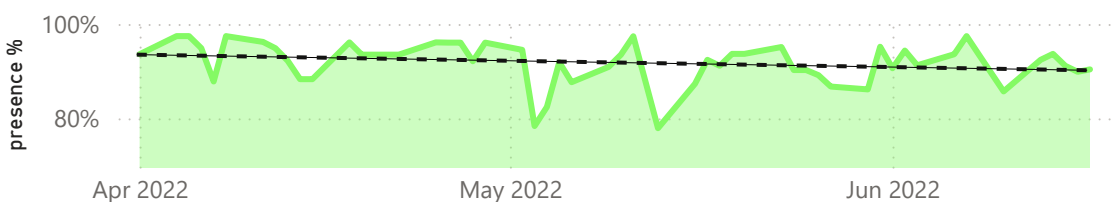
May 22

Jun 22

Employee List

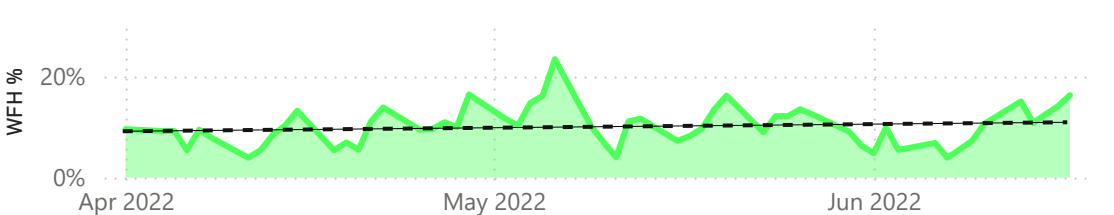
Name	presence %	SL %	WFH %
Aditya Walls	93.33%	0.00%	7.14%
Adriel Pace	98.21%	0.00%	5.45%
Adyson Moyer	98.21%	0.00%	10.91%
Alexander Davenport	100.00%	0.00%	100.00%
Alyson Huber	100.00%	0.00%	0.00%
Ana Little	76.36%	1.82%	0.00%
Andrew Cummings	95.24%	0.00%	40.00%
April Ayers	96.43%	1.79%	0.00%
Athena Rios	90.00%	0.00%	7.41%
Ayanna Atkins	58.93%	10.71%	9.09%
Bo Cordova	83.93%	1.79%	23.40%
Boston Morse	96.43%	0.00%	0.00%
Briley Orr	92.86%	0.00%	5.77%
Total	91.83%	1.10%	10.00%

Presence % trend



Day	presence %
Fri	90.19%
Thu	90.72%
Wed	92.11%
Tue	93.03%
Mon	93.21%

WFH % trend

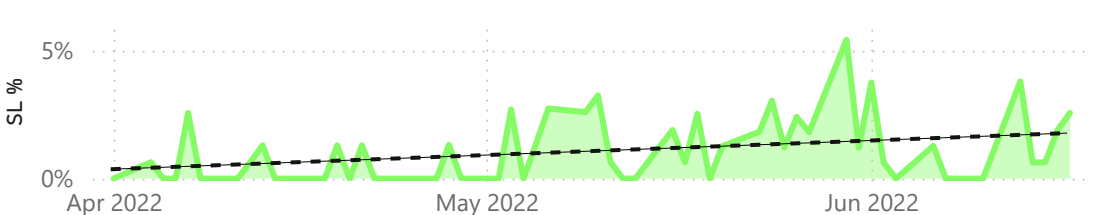


Day	WFH %
Fri	13.01%
Thu	11.51%
Mon	8.77%
Wed	8.43%
Tue	8.11%

Attendance Details

Name	01 April 2022	04 April 2022	05 April 2022
Zaiden Wheeler	HML	HPL	HPL
Total	HML	HPL	HPL

SL % trend



Day	SL %
Mon	1.62%
Tue	1.22%
Thu	1.05%
Wed	0.93%
Fri	0.70%