



FILTER PANEL

OUTLET LOCATION

All

OUTLET SIZE

All

ITEM TYPE

All

CLEAR ALL FILTERS



\$1.20M

TOTAL SALES



blinkit

\$141

AVG SALES



blinkit

8523

NUMBER OF ITEMS



blinkit

3.9

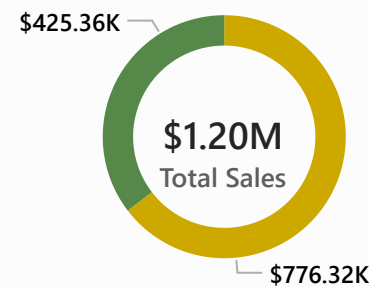
AVG RATING



blinkit

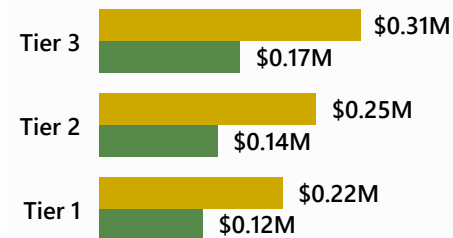
FAT CONTENT

Low Fat Regular

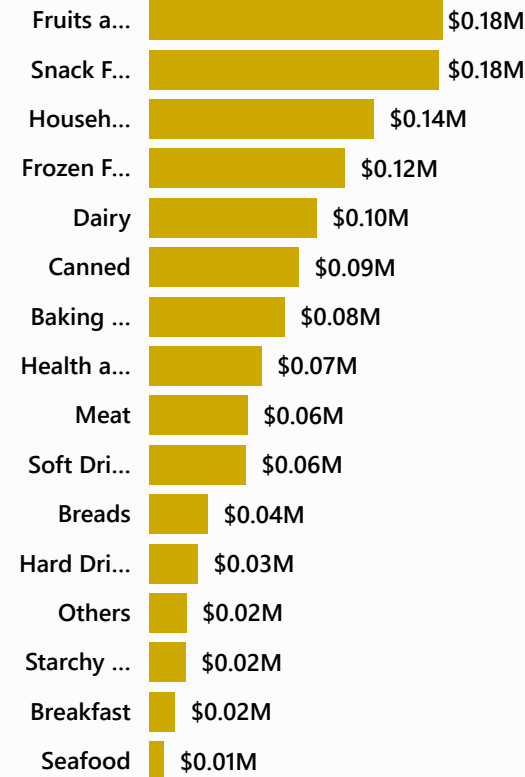


FAT BY OUTLET

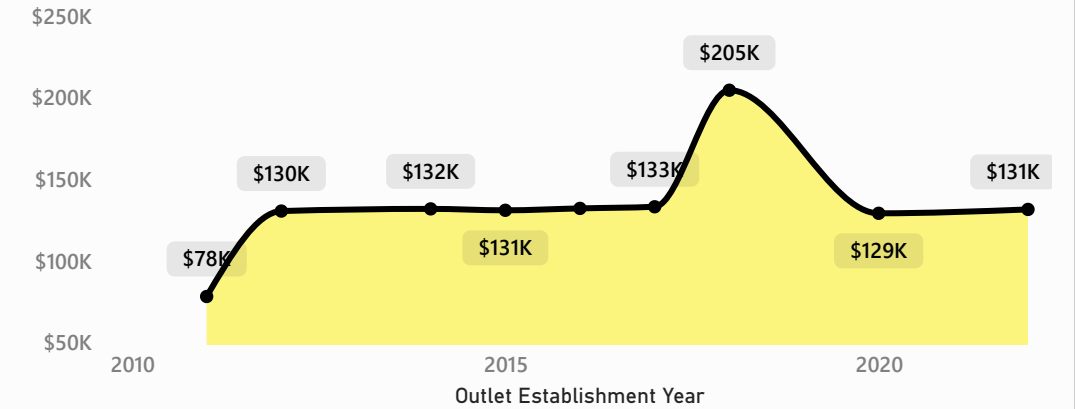
Low Fat Regular



ITEM TYPE

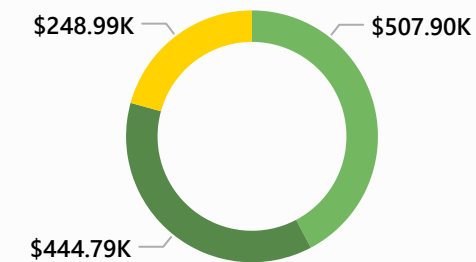


OUTLET ESTABLISHMENT

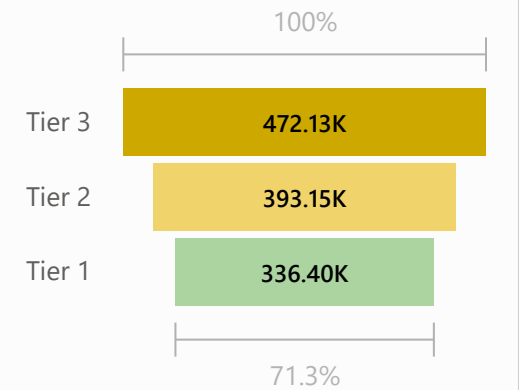


OUTLET SIZE

Medium Small High



OUTLET LOCATION



OUTLET TYPE

Outlet Type	Total Sales	Number of Items	Avg Sales	Avg Rating	Item Visibility
Supermarket Type3	\$130.71K	935	\$140	4	0.06
Supermarket Type2	\$131.48K	928	\$142	4	0.06
Supermarket Type1	\$787.55K	5577	\$141	4	0.06
Grocery Store	\$151.94K	1083	\$140	4	0.10