

Coffee Shop Sales



\$6,98,812.33
Total Sales

149116
Total Footfall

4.69
Avg Bill/Person

1.44
Avg Order/Person

Month Na...

February

March

April

May

June

Day Name

Sunday

Monday

Tuesday

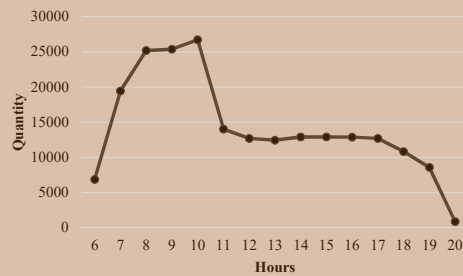
Wednesday

Thursday

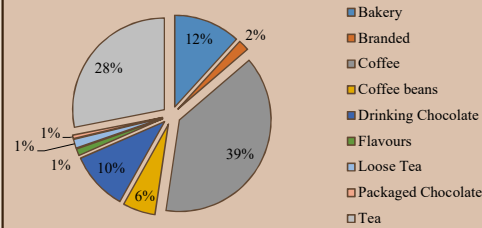
Friday

Saturday

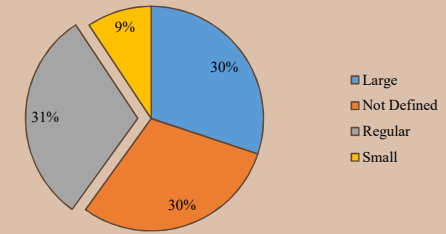
Quantity Ordered Based on Hours




Categories % Distribution Based on Sales



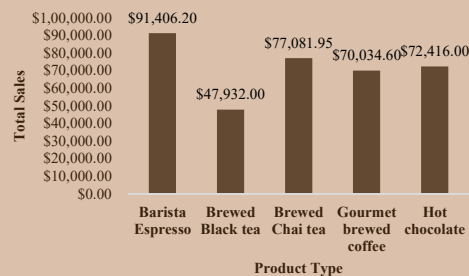
% Size Distribution based on Orders



Footfall and Sales of various Store Location



Top 5 Products based on Sales



Order on Weekdays

