



ELECTRIC VEHICLE DATA ANALYSIS



CAFV Eligibility
All

EV Type
All

Model
All

State
All

Model Year
To Null

Total Vehicles
1,50,413



Avg Electric Range
67.83 Miles



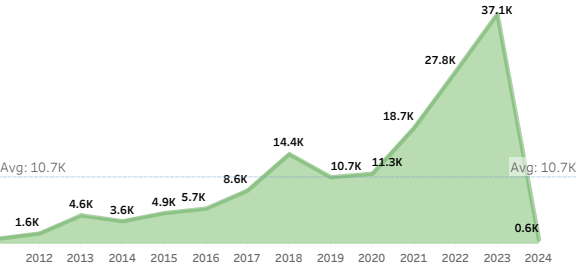
Total BEV Vehicles
1,16,745
% of Total: 77.6%



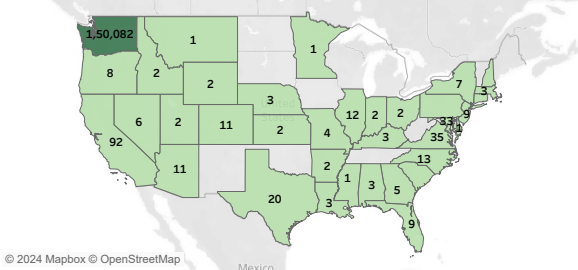
Total PHEV Vehicles
33,668
% of Total: 22.4%



Total Vehicles by Model Year



Total Vehicles by State

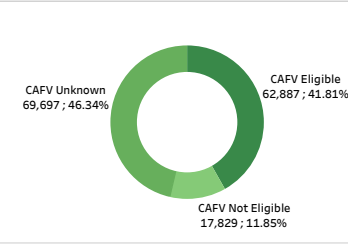


Top 10 Total Vehicles by Make

Top N 10

TESLA	68,939 ; 52.70%
NISSAN	13,497 ; 10.32%
CHEVROLET	12,024 ; 9.19%
FORD	7,601 ; 5.81%
BMW	6,439 ; 4.92%
KIA	6,198 ; 4.74%
TOYOTA	5,219 ; 3.99%
VOLKSWAGEN	4,074 ; 3.11%
VOLVO	3,536 ; 2.70%
JEEP	3,289 ; 2.51%

Total Vehicles by CAFV Eligibility



Total Vehicles by Model

Model	Make	EV Type	Total Vehicles	% of Total
MODEL Y	TESLA	BEV	28,501	18.95%
MODEL 3	TESLA	BEV	27,708	18.42%
LEAF	NISSAN	BEV	13,187	8.77%
MODEL S	TESLA	BEV	7,609	5.06%
BOLT EV	CHEVROLET	BEV	5,732	3.81%
MODEL X	TESLA	BEV	5,114	3.40%
VOLT	CHEVROLET	PHEV	4,890	3.25%
ID.4	VOLKSWAGEN	BEV	2,999	1.99%
NIRO	KIA	BEV	1,854	1.23%
		PHEV	1,022	0.68%
PACIFICA	CHRYSLER	PHEV	2,642	1.76%