

PIZZA



SALES

Total Revenue
\$8,17,860

Avg Order Value
\$38.31

Total Pizzas Sold
49574

Total Orders
21350

Avg Pizzas Per Order
2.32

Busiest Days & Times

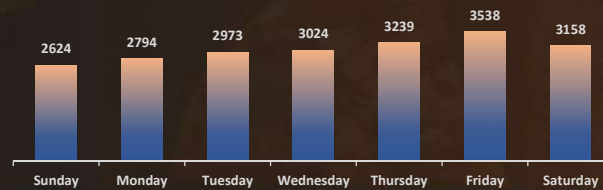
DAYS

Orders are **highest** on weekends, **Friday/Saturday** evenings.

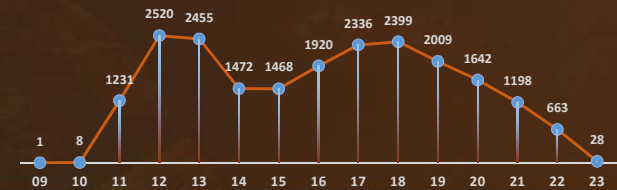
TIME

There are **maximum** orders from **12-01pm** & after **4-8 pm**.

Daily Trend for Total Orders



Hourly Trend for Total Orders



Sales by Category & Size

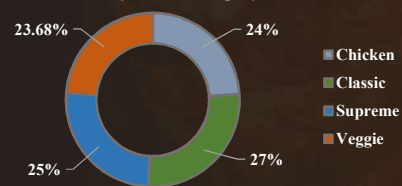
CATEGORY

Classic Category contributes to **maximum** sales & total orders.

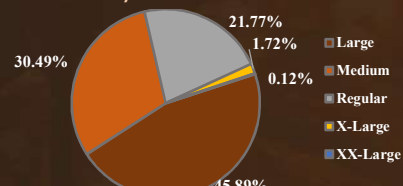
SIZE

Large size pizza contribute to **maximum** sales.

% of Sales by Pizza Category



% of Sales by Pizza Size



Total Pizzas sold by Pizza Category



Best & Worst Sellers


BEST

Classic Deluxe & Chicken pizzas are the sellers and revenue generators.

WORST

The Brie Carre is at the bottom in both orders and revenue.

Top 5 Best Sellers by Total Pizzas Sold



Bottom 5 Worst Sellers by Total Pizzas Sold



Timeline Slicer/Filter

