

Sales Interactive Dashboard

Coffee Shop Sales

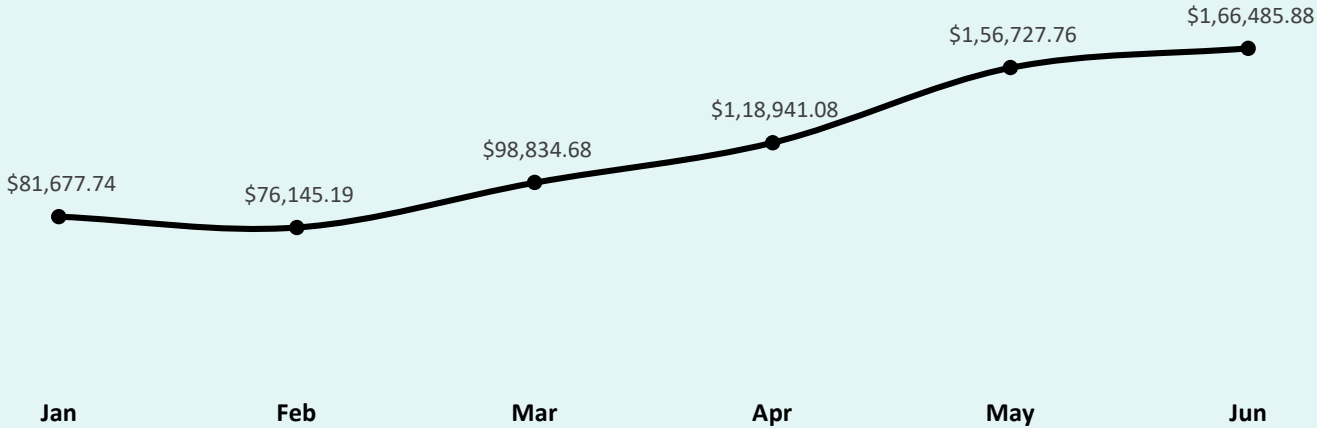
Revenue

\$6,98,812.33

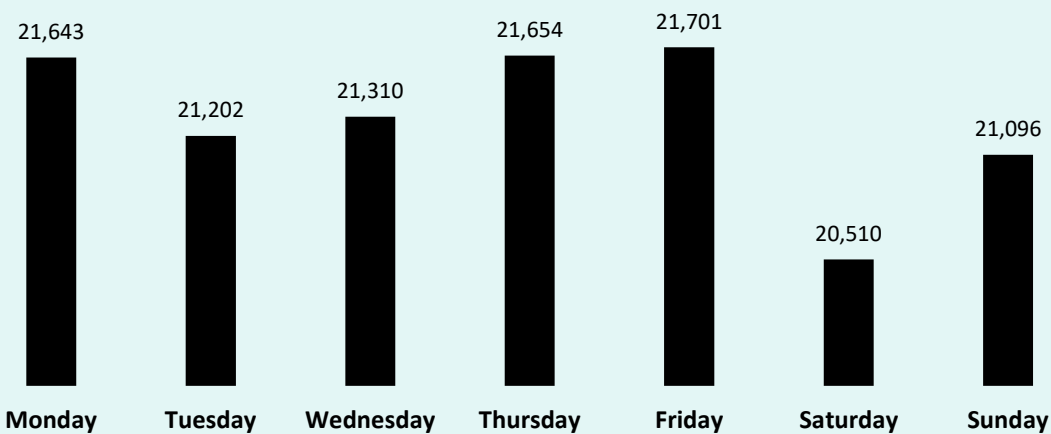
Store Locations

- Astoria
- Hell's Kitchen
- Lower Manhattan

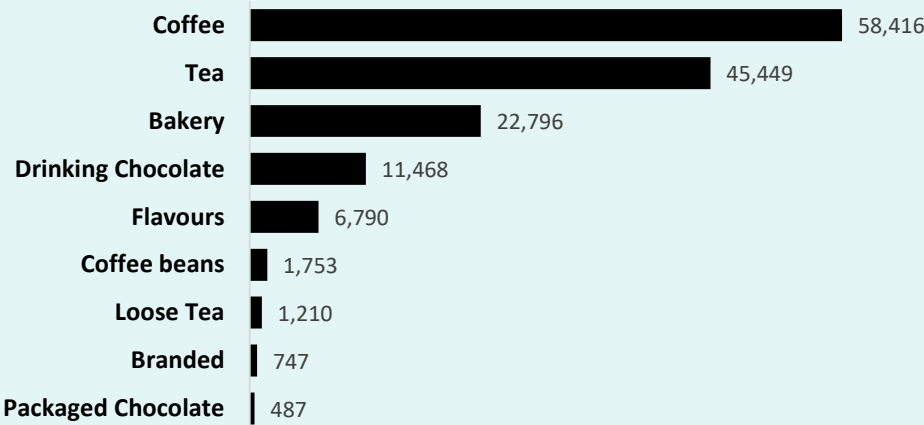
Monthly Revenue Distribution



Transation Distribution by Week Day



Product Category popularity



Top 15 Products

Product Type	Revenue	Transactions
Barista Espresso	\$ 91,406.20	16,403
Brewed Chai tea	\$ 77,081.95	17,183
Hot chocolate	\$ 72,416.00	11,468
Gourmet brewed coffee	\$ 70,034.60	16,912
Brewed Black tea	\$ 47,932.00	11,350
Brewed herbal tea	\$ 47,539.50	11,245
Premium brewed coffee	\$ 38,781.15	8,135
Organic brewed coffee	\$ 37,746.50	8,489
Scone	\$ 36,866.12	10,173
Drip coffee	\$ 31,984.00	8,477
Pastry	\$ 25,655.99	6,912
Brewed Green tea	\$ 23,852.50	5,671
Biscotti	\$ 19,793.53	5,711
Premium Beans	\$ 14,583.50	336
Organic Beans	\$ 8,509.50	415

Day Hours Performance

