



INDIAN PREMIER LEAGUE

IPL Overview

Team Profile

Player Profile

The Indian Premier League (IPL) is a renowned Twenty20 cricket league in India, famous for being one of the most popular and lucrative cricket tournaments worldwide. Here's a summary:

History: The IPL was established by the Board of Control for Cricket in India (BCCI) in 2008. It was created to blend entertainment with cricket and introduce a new format to the sport. The league quickly gained massive popularity due to its fast-paced matches and international star players.

Format: The IPL features franchise-based teams representing different cities and states in India. Currently, there are eight teams in the league. Each team plays against every other team twice in a round-robin format during the league stage. The top four teams in the league standings then progress to the playoffs.

Players: The IPL attracts top cricketing talent from around the world. Players are bought and sold through an auction system, where teams bid for their preferred players. This auction system leads to exciting team compositions with a mix of international and domestic players.

Season: The IPL typically takes place annually, usually from March/April to May. Matches are held across various cities in India, with each team hosting matches in their home stadium.



Total Seasons

17

IPL OVERVIEW

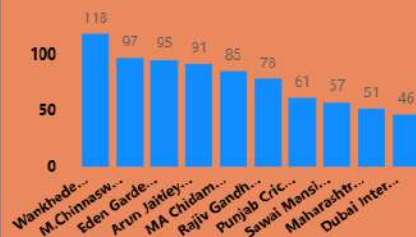
Total Teams Participated

16

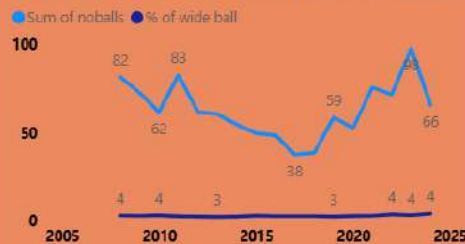
Total Matches Played

1106

Top 10 Most used Stadium



Count of noballs and % of wide ball by season



Average Runs Per Innings by Season



Most used TV umpire



Season	Qualifying Team 1	Qualifying Team 2	Qualifying Team 3	Qualifying Team 4
2008	Rajasthan Royals	Kings XI Punjab	Chennai Super Kings	Delhi Capitals
2009	Delhi Capitals	Chennai Super Kings	Royal Challengers Bangalore	Deccan Chargers
2010	Mumbai Indians	Deccan Chargers	Chennai Super Kings	Royal Challengers Bangalore
2011	Royal Challengers Bangalore	Chennai Super Kings	Mumbai Indians	Kolkata Knight Riders
2012	Delhi Capitals	Kolkata Knight Riders	Mumbai Indians	Chennai Super Kings
2013	Chennai Super Kings	Mumbai Indians	Rajasthan Royals	Sunrisers Hyderabad
2014	Kings XI Punjab	Kolkata Knight Riders	Chennai Super Kings	Mumbai Indians
2015	Chennai Super Kings	Mumbai Indians	Royal Challengers Bangalore	Rajasthan Royals
2016	Gujarat Lions	Royal Challengers Bangalore	Sunrisers Hyderabad	Kolkata Knight Riders
2017	Mumbai Indians	Delhi Capitals	Sunrisers Hyderabad	Kolkata Knight Riders



TEAM PROFILE

Teams

CSK

DC

GL

GT

KKR

Kochi

KXIP

LSG

MI

PWI

RCB

RPS

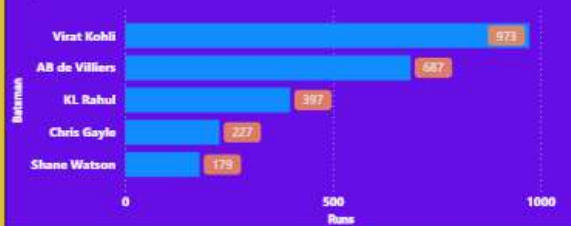
RR

SRH

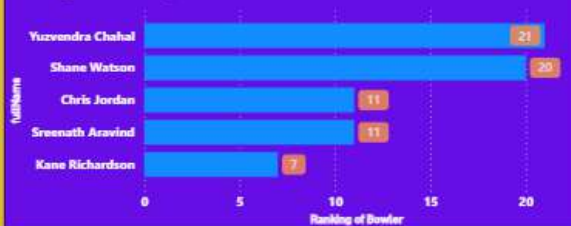
Ground	Matches Played	Winning Ground	Winning % per Ground
M.Chinnaswamy Stadium, Bengaluru	93	43	46.24
Wankhede Stadium, Mumbai	18	8	44.44
Eden Gardens, Kolkata	13	5	38.46
MA Chidambaram Stadium, Chepauk, Chennai	13	5	38.46
Dubai International Cricket Stadium	12	7	58.33
Rajiv Gandhi International Stadium, Uppal, Hyderabad	12	4	33.33
Arun Jaitley Stadium, Delhi	10	6	60.00
Maharashtra Cricket Association Stadium, Pune	9	6	66.67
Total	257	121	47.08

Season	Team Name	Matches Played	Matches Won	Matches Lost	No Result	Points	Net Run Rate
2008	Royal Challengers Bangalore	14	4	10	0	8	-1.16
2009	Royal Challengers Bangalore	14	8	6	0	16	-0.19
2010	Royal Challengers Bangalore	14	7	7	0	14	0.22
2011	Royal Challengers Bangalore	14	9	4	1	19	0.33
2012	Royal Challengers Bangalore	16	8	7	1	17	-0.02
2013	Royal Challengers Bangalore	16	9	7	0	18	0.46

Top 5 Run Scorer



Ranking of Bowler by full Name



Years

2016



Field

Boundary

Runs

Wickets

Boundary/Runs/Wickets Over Wise Season Wise Team Wise



Over Range

1

5

Season Range

2020

2024

PLAYER PROFILE

Bowler

Bhuvneshwar Kumar

Batsman

Brendon McCullum

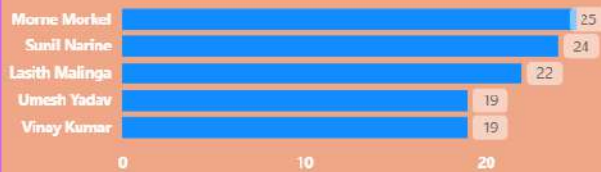
season

2012

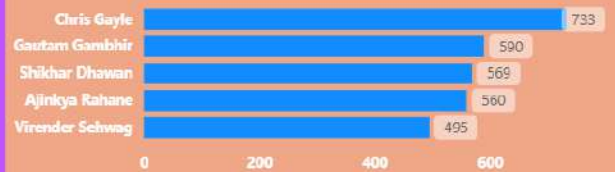
BATSMAN V/S BOWLER FACE-OFF

Season	Batsman	Bowler	Balls Faced	Runs Scored	Wicket	Boundary Scored	Strike Rate	Economy
2012	Brendon McCullum	Bhuvneshwar Kumar	12	8	0	0	66.67	4.00

Top 5 Wicket Takers



Top 5 Run Scorer



Top 5 Hitters

