



AtliQ Grands Hospitality Analysis

\$1.7bn

Total Revenue

233K

Booking Capacity

135K

Total Bookings

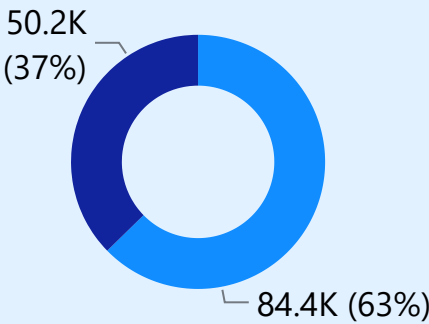
3.62

Average Ratings

57.9%

Occupancy

Day Type



da... ● week day ● weekend

Citys

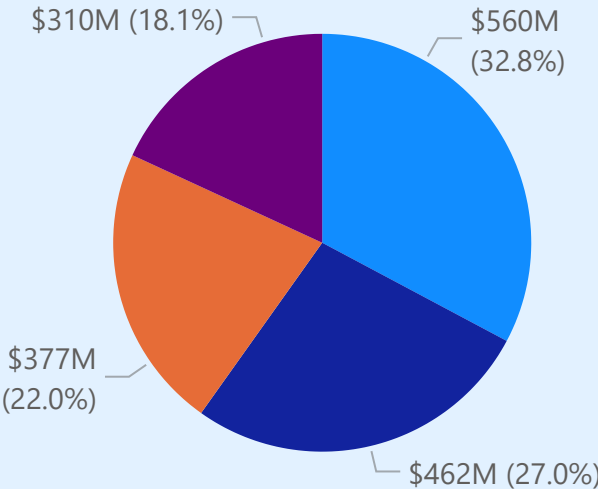
Bangalore

Delhi

Hyderabad

Mumbai

Revenue by Type of Room



Types... ● Elite ● Premium ● Preside... ▶

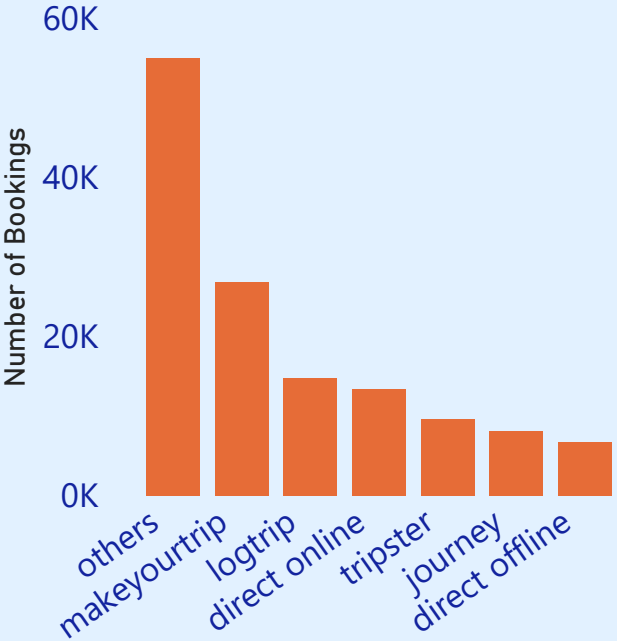
33K

Booking Cancelled

property_name Revenue Realize^

Atliq Bay	\$26,00,51,17
Atliq Blu	\$26,08,55,52
Atliq City	\$28,58,11,93
Atliq Exotica	\$32,03,12,46
Atliq Grands	\$21,15,32,76
Atliq Palace	\$30,40,81,86
Atliq Seasons	\$6,61,25,49
Total	\$1,70,87,71,22^

Bookings by Platform



Booking Platform