

# San Martins Stores January 2021

\$39.2M

Total Sales

\$11.1M

Total profit

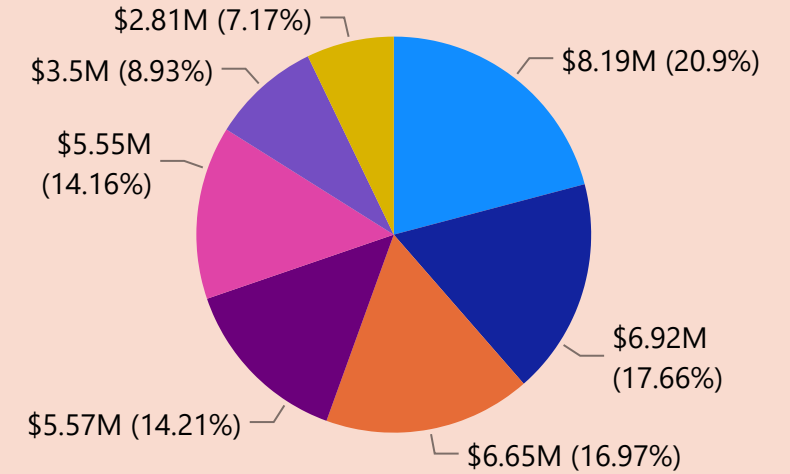
\$2.79K

Average Sale Value

18K

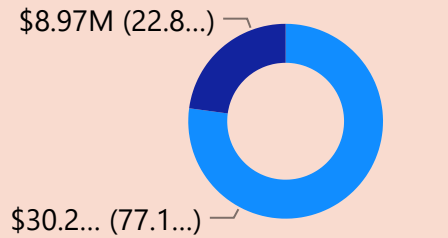
Quantity

## Sales by Product Category




Product Cate... ● Carretera ● Montaña ● Paseo ● Plegables ▶

## Sales by Type of Day

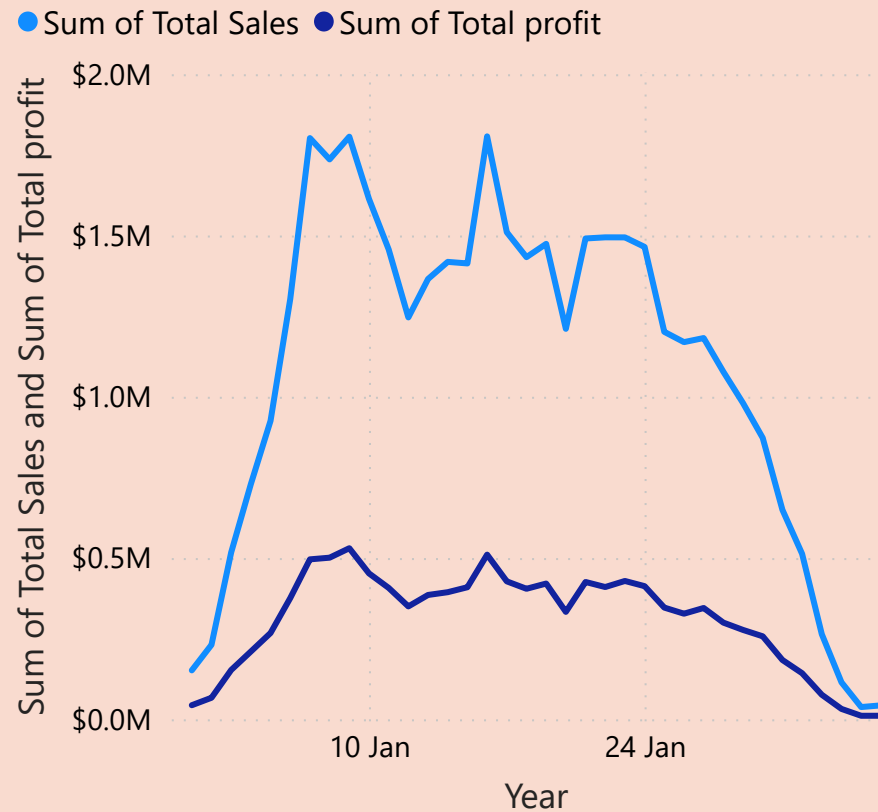


Type ... ● Weekday ● Weekend

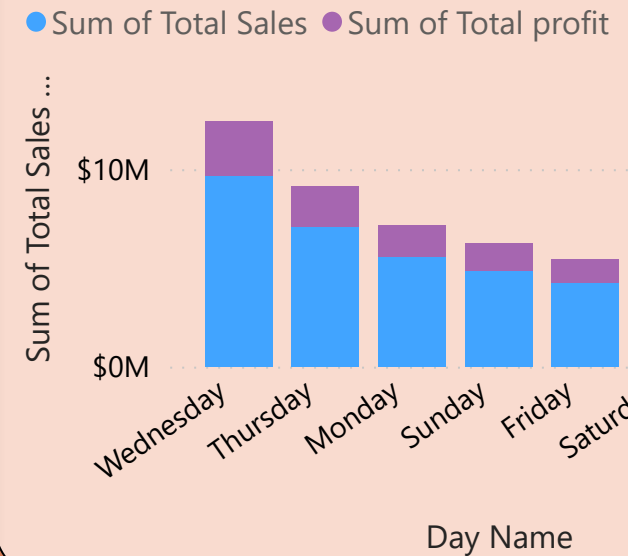
## Top 5 Stores by Sales



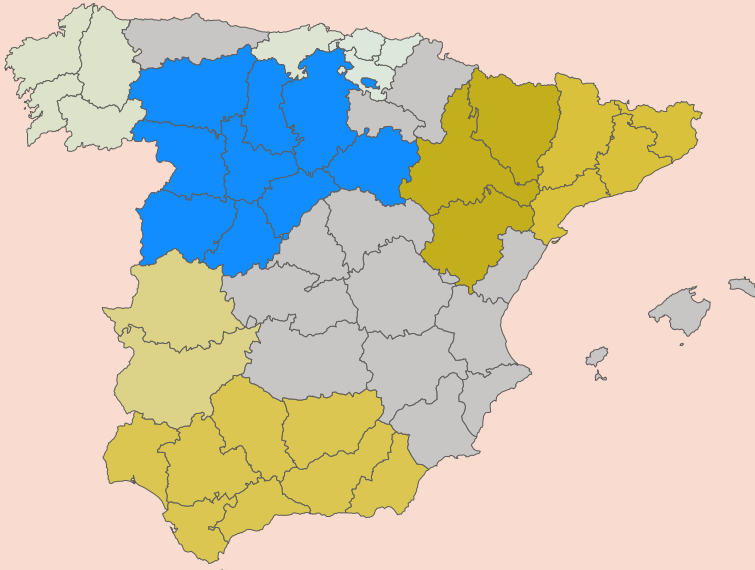
## Profit and Sales by date



## Sales by Day






Region by Sales



Top 8 Region by Sales

Region	Total Sales	Total profit
Andalucía	\$37,15,194.4899999996	\$10,59,540.829
Aragón	\$59,46,003.0200000008	\$16,75,106.209
Castilla - La Mancha	\$28,00,397.9399999996	\$7,92,622.9299
Castilla y León	\$1,05,19,745.070000002	\$29,77,571.609
Cataluña	\$41,91,302.4499999996	\$11,86,886.479
Comunitat Valenciana	\$24,64,335.8699999998	\$7,02,501.6299
Extremadura	\$26,04,481.65	\$7,51,433.0599
Galicia	\$12,89,277.55	\$3,62,643.4500
Total	\$3,35,30,738.040000001	\$95,08,306.199

Best Performing Agents

Agent Picture	Name	Total Sales	Total profit
	Juanito Pacheco Quintero	\$77,95,632.230000003	\$22,08,681.1699999992
	Ricardo Amat Casals	\$58,90,232.3800000017	\$16,67,330.6599999991
	Evelia Cazorla Girona	\$47,62,350.4500000002	\$13,32,926.0599999996
Total		\$1,84,48,215.060000005	\$52,08,937.8899999978

Worst Performing Agents

Agent Picture	Name	Total Sales	Total profit
	Eduardo del Azcona	\$19,50,936.9399999999	\$5,66,932.3199999995
	Aureliano Cabezas Sola	\$28,47,288.0799999996	\$8,01,560.7199999992
Total		\$47,98,225.0199999995	\$13,68,493.0399999999