


ASSIGNMENT -1

OBJECTIVE :

- Demonstrate proficiency in structuring web pages using HTML elements.
- Apply CSS styling to enhance the visual appeal and usability of the landing page. 
- Showcase creativity and originality in design and content.

LANDING PAGE

A landing page is a crucial element in online marketing, designed to capture visitors' attention and encourage a specific action, such as making a purchase or filling out a form. It should have a clean layout, compelling copy, and a prominent call-to-action to guide users seamlessly through the desired conversion process. A well-optimized landing page aligns with the overall marketing message and focuses on delivering a tailored experience to the target audience, ultimately increasing the likelihood of achieving the desired goal.

The key elements and structure to create landing page:

Category buttons

Product Categories

Social proof

Footer

Promotional offer

Additional Elements:

- * Use high-quality images and videos throughout your landing page.
- * Keep your text concise and easy to read.
- * Make sure your landing page is mobile-friendly.
- * Use a clear call to action to encourage visitors to shop.

By following these tips, you can create a landing page that will help you convert visitors into customers.

HTML CODE

```
<!DOCTYPE html>
<html lang="en">
<head>
  <meta charset="UTF-8">
  <meta name="viewport" content="width=device-width, initial-scale=1.0">
  <title>Your Footwear Store</title>
  <!-- Add your stylesheets and scripts here -->
  <link rel="stylesheet" href="styles.css">
</head>
<body>

  <!-- Header Section -->
  <header>
    <h1>Step into your next adventure</h1>
    
    <p>Explore our wide selection of footwear for every lifestyle and occasion.</p>
  </header>

  <!-- CTA Buttons Section -->
  <section>
    <button type="button">Shop sneakers</button>
    <button type="button">Shop boots</button>
    <button type="button">Shop heels</button>
    <button type="button">Shop sandals</button>
  </section>

  <!-- Product Categories Section -->
  <section>
    <h2>Product Categories</h2>
    <ul>
      <li>Men's shoes</li>
      <li>Women's shoes</li>
      <li>Kids' shoes</li>
      <li>Activewear</li>
      <li>Casual shoes</li>
      <li>Dress shoes</li>
    </ul>
  </section>

  <!-- Social Proof Section -->
  <section>
    <h2>Social Proof</h2>
    <!-- Add logos of trusted brands and customer testimonials/reviews here -->
  </section>

  <!-- Promotional Offer Section -->
  <section>
    <h2>Promotional Offer</h2>
    <p>Discover our sale on popular styles! Enjoy free shipping on orders above $50.</p>
  </section>

  <!-- Footer Section -->
  <footer>
    <nav>
      <a href="about-us.html">About Us</a>
      <a href="return-policy.html">Return Policy</a>
      <a href="contact.html">Contact</a>
    </nav>
  </footer>

</body>
</html>
```

CSS CODE

/* Reset some default styles for consistency */

```
body, h1, h2, p, ul, button, nav, a {  
  margin: 0;  
  padding: 0;  
}
```

/* Basic styling for the body */

```
body {  
  font-family: 'Roboto', sans-serif;  
  line-height: 1.6;  
  background-color: #f8f8f8;  
  color: #333;  
}
```

/* Header styling */

```
header {  
  text-align: center;  
  padding: 50px 0;  
}
```

```
header h1 {  
  font-size: 3em;  
  margin-bottom: 20px;  
  color: #2c3e50;  
}
```

```
header img {  
  max-width: 100%;  
  height: auto;  
  border-radius: 8px;  
  box-shadow: 0 4px 8px rgba(0, 0, 0, 0.1);  
}
```

```
header p {  
  font-size: 1.2em;  
  color: #555;  
}
```

/* CTA Buttons styling */

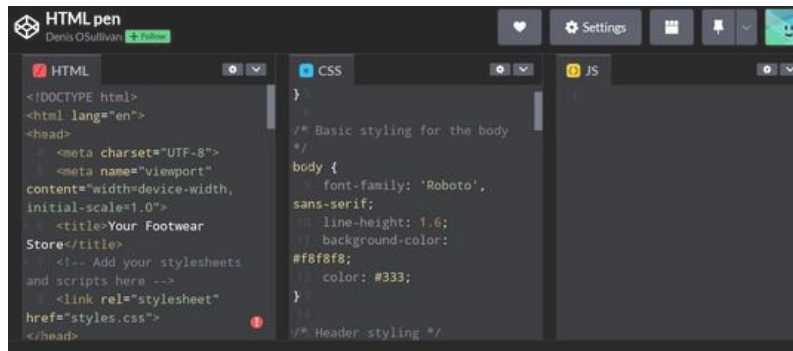
```
section button {  
  display: block;  
  width: 100%;  
  padding: 15px;  
  margin-bottom: 15px;  
  font-size: 1.2em;
```

CSS CODE


```
transition: color 0.3s ease;  
}
```

```
nav a:hover {  
  color: #bdc3c7;  
}
```

LOOK OF THE WEBSITE



Step into your next adventure

 Variety of shoes in action

Explore our wide selection of footwear for every lifestyle and occasion.

Shop sneakers

Shop boots

Shop heels

Shop sandals

Product Categories

Men's shoes

Women's shoes

Kids' shoes

Activewear

Casual shoes

Dress shoes

Social Proof

Promotional Offer

Discover our sale on popular styles! Enjoy free shipping on orders above \$50.

CONCLUSION

the creation of a landing page for a bookstore is a dynamic process that involves thoughtful design, compelling content, and user-friendly features. By seamlessly blending aesthetics with functionality, the landing page serves as the gateway to a literary journey, enticing visitors to explore the diverse world of books. As technology continues to evolve, maintaining a responsive and engaging online presence becomes paramount for any bookstore seeking to connect with a digital audience. Through this assignment, we've explored the key elements of an effective landing page, emphasizing the importance of visual appeal, clear navigation, and persuasive copy. By implementing these principles, the bookstore's landing page can become not only a showcase for its offerings but also a virtual haven for book enthusiasts.