

Credit Card Transaction Report

Revenue
57M

Total Interest
46M

Amount
8M

Count
667K

Q4

Q3

Q2

Q1

Card Category

Gold

Silver

Blue

Plati...

Income Group

Low

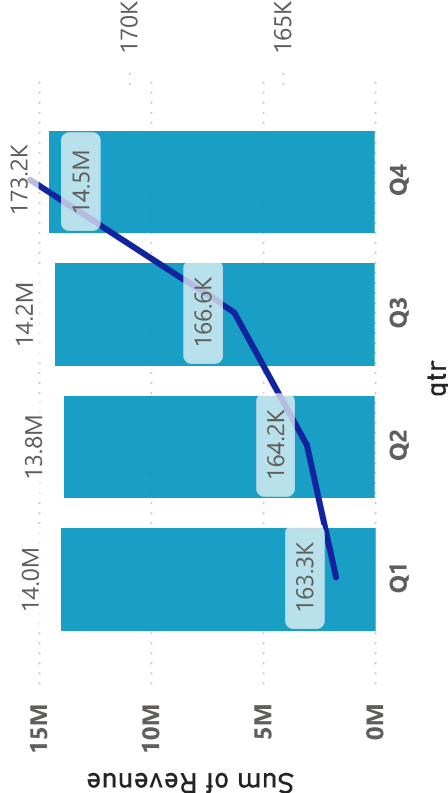
Med

High

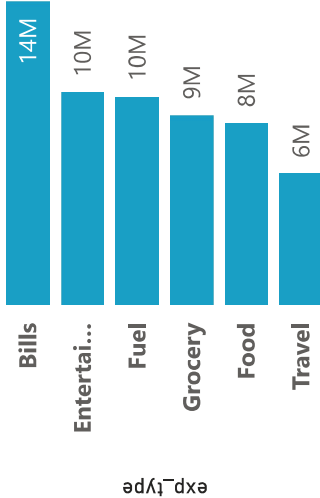
card_category	Sum of Revenue	Sum of total_trans_amt	Sum of interest_earned
Blue	47188612	37840749	6614173
Gold	2533682	2091362	384755
Platinum	1135608	953314	161629
Silver	5659109	4647596	821923
Total	56517011	45533021	7982480

Qtr Revenue and total_trans_ct by qtr

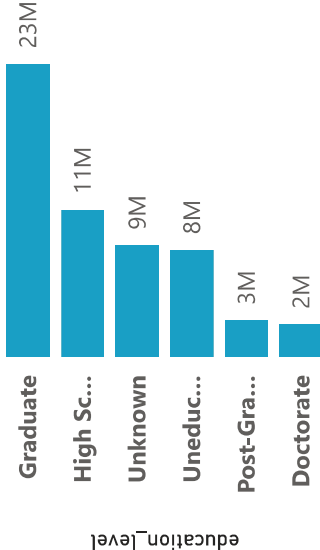
Sum of Revenue Sum of total_trans_ct



Revenue by Expenditure type



Revenue by Education



Revenue by Customer Job

