

# North City Singles

6:45pm Wednesday

North City Tenpin

Lanes 1 -- 16

## Pin Position Game Stats for David Brierley

Orange background denotes open frames, Red background denotes splits. Pin position details for each game can be found by clicking on the frame scores. These results will be progressively improved over the season.

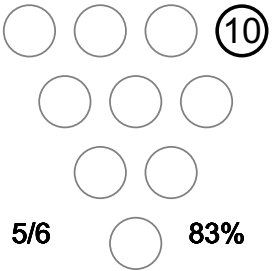
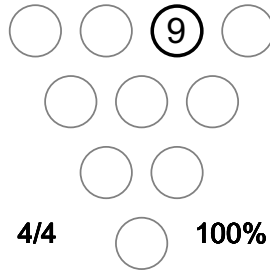
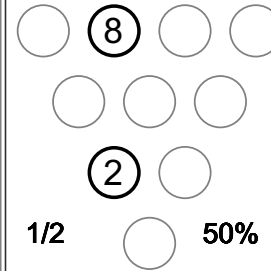
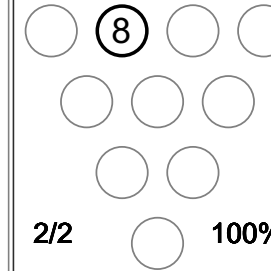
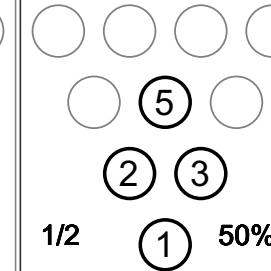
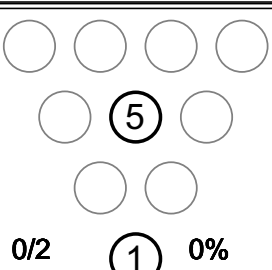
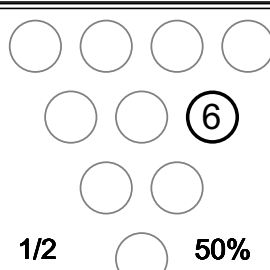
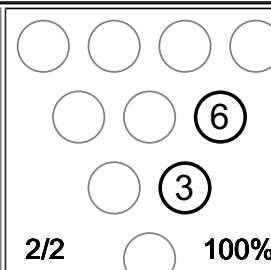
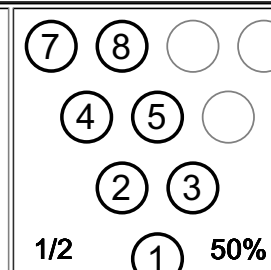
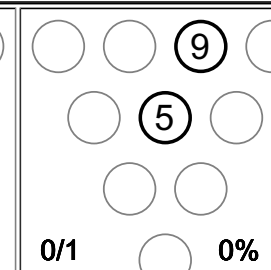
## On this page

- 1. [Detailed League Statistics](#)
- 2. [Spare Effectiveness by Combination Left](#)
- 3. [Series bowled on 20th of July, 2016](#)

## Detailed League Statistics

Name	Games	200 Games	Average	High Game	Spare %	Strike %	Open %	Split %	Splits Converted %	Single Pins Missed %	Error %
Roger Tucker	6	2	203.0	247	45	46	9	10.4	42.9	7.1	3.0
Chris Haynes	6	3	198.17	244	38	49	15	11.8	12.5	0.0	4.4
Chris Ball	6	2	194.0	212	50	39	8	10.6	42.9	0.0	1.5
Shane Forde	6	2	190.33	203	38	43	17	3.1	0.0	31.2	13.8
Mike Gibbs	6	1	189.67	227	38	47	15	3.0	0.0	21.4	12.1
Kelly Wilson	6	3	186.5	232	40	44	18	9.1	16.7	18.2	10.6
Kevin Foubister	6	2	184.0	230	40	40	19	13.4	11.1	23.1	7.5
David Brierley	6	2	176.5	210	40	39	24	7.5	20.0	18.8	17.9
Hamish McGrigor	6	2	172.5	208	40	35	26	4.5	33.3	38.1	22.7
Alan Griffin	6	1	171.5	214	43	31	25	9.0	16.7	20.8	17.9
Andy Smith	6	0	168.67	188	43	32	24	10.6	14.3	15.0	15.2
Alysha Carr-Brooks	6	0	166.67	196	38	31	30	9.4	0.0	28.6	20.3
Leonard Reeves	6	0	163.0	181	33	34	31	11.9	12.5	16.7	20.9
Dayna Haylock	6	0	161.0	197	38	29	31	10.8	42.9	23.1	24.6
Stephanie George	6	0	158.17	187	45	23	31	16.1	20.0	7.1	17.7
Clare Sahayam	6	1	153.67	254	32	28	36	3.1	50.0	18.2	34.4
Shane Devine	6	0	149.5	187	38	24	37	6.3	0.0	40.0	30.2
Ash Ball	6	0	149.17	157	33	25	40	6.3	25.0	33.3	34.9
Susan Munro	6	0	149.0	180	42	20	36	9.4	0.0	20.0	26.6
Devan Sahayam	6	0	148.67	190	40	23	35	10.8	0.0	27.3	24.6
Dyanni Ross	6	0	146.17	167	42	18	37	12.3	0.0	36.8	24.6
Luke	6	0	135.83	143	23	25	51	16.4	30.0	61.5	39.3

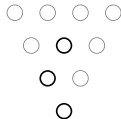
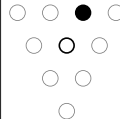
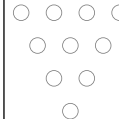
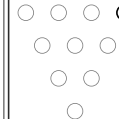
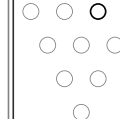
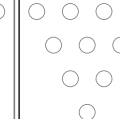
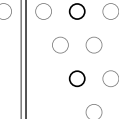
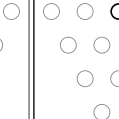
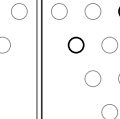
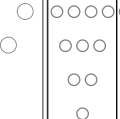
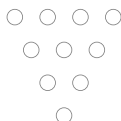
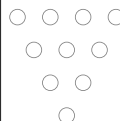
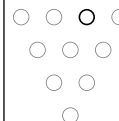
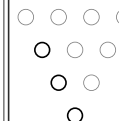
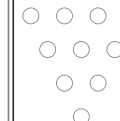
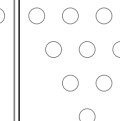
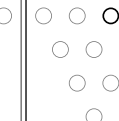
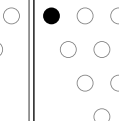
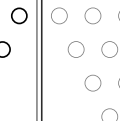
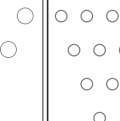
## Spare Effectiveness by Combination Left

 5/6 83%	 4/4 100%	 1/2 50%	 2/2 100%	 1/2 50%
 0/2 0%	 1/2 50%	 2/2 100%	 1/2 50%	 0/1 0%

Lanes 1 -- 16

<p>0/1 0%</p>	<p>1/1 100%</p>	<p>0/1 0%</p>	<p>0/1 0%</p>	<p>1/1 100%</p>
<p>0/1 0%</p>	<p>1/1 100%</p>	<p>0/1 0%</p>	<p>1/1 100%</p>	<p>0/1 0%</p>
<p>1/1 100%</p>	<p>1/1 100%</p>	<p>0/1 0%</p>	<p>1/1 100%</p>	<p>0/1 0%</p>
<p>0/1 0%</p>				

# Frame-by-frame 20th of July, 2016

1		2		3		4		5		6		7		8		9		10		
7	/	8	1		X	9	/	9	/		X	8	/	9	/	8	/	X	X	X
18		27		47		66		86		106		125		143		163		193		
																				
1		2		3		4		5		6		7		8		9		10		
	X		X	9	/	7	/		X		X	9	/	7	2		X	9	/	X
29		49		66		86		115		135		152		161		181		201		
																				

## North City Singles

6:45pm Wednesday

North City Tenpin

Lanes 1 -- 16

1		2		3		4		5		6		7		8		9		10		
6	/	8	1	7	2		X	9	/	9	-		X	-	9	9	/	7	-	
18		27		36		56		75		84		103		112		129		136		
1		2		3		4		5		6		7		8		9		10		
	X	9	-	8	1	9	-	4	/	8	1	8	/	6	3	3	/	9	/	X
19		28		37		46		64		73		89		98		117		137		
1		2		3		4		5		6		7		8		9		10		
6	1	8	/	9	/	8	/	9	/	8	1		X		X		X	X	X	X
7		26		44		63		81		90		120		150		180		210		
1		2		3		4		5		6		7		8		9		10		
3	6		X	9	/		X	7	1	7	/		X		X	9	/	X	8	-
9		29		49		67		75		95		124		144		164		182		