



# FORESIGHT PHARMACEUTICALS

Country ▼ year ▼

All ▼

All ▼

Revenue  
**€ 11.80bn**

Number of cities  
**749**

Revenue

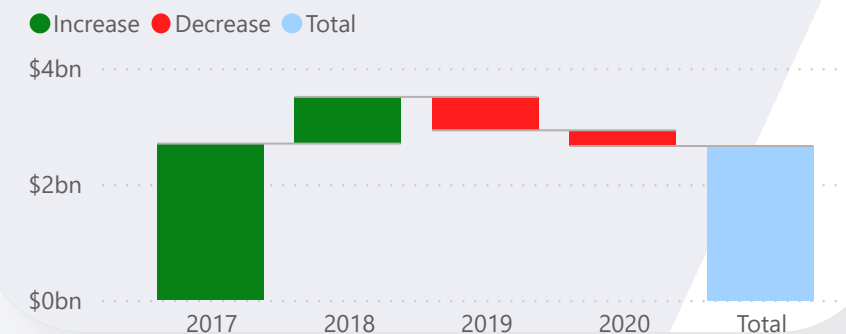
Product

Customers & Distributors

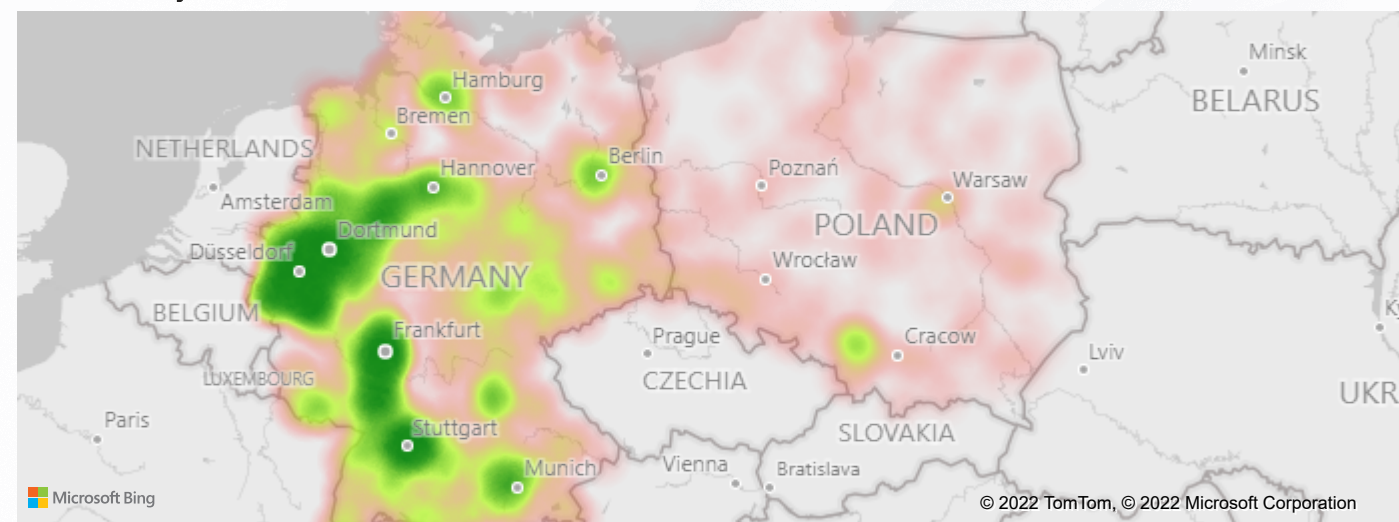
## Revenue by Date



## Revenue Year-on-Year Variance



## Revenue by location



Top Product by  
revenue

**lonclotide**

Number of  
Products

**42**

Revenue

Product

Customers & Distributors



# FORESIGHT PHARMACEUTICALS

Product Class

year

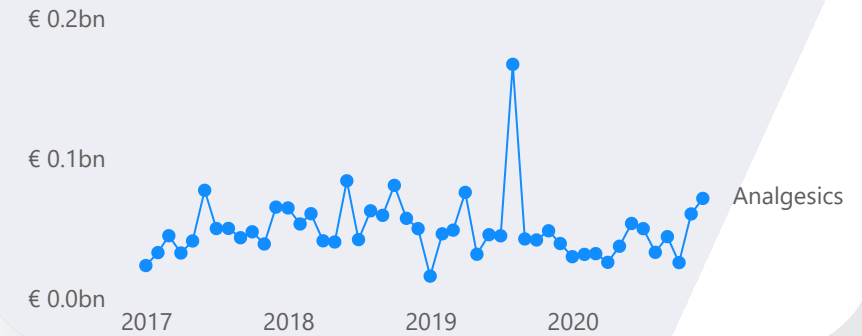
Analgesics

All


## Revenue by Product class



## Revenue by Date and Product Class



## Top 10 Products by Quantity



Top Customer by  
revenue

Mraz-Kutch  
Pharma Plc

Number of  
distributors

29

Revenue

Product

Customers & Distributors



# FORESIGHT PHARMACEUTICALS

Country

All

year

All

## Top 5 Distributors by Revenue and quantity of products supplied

Distributor	revenue	Sum of Quantity
Gerlach LLC	€ 3,501,829,149.00	8608193
Koss	€ 3,087,827,344.00	7409275
Erdman	€ 1,522,609,192.00	3735713
Kozey-Emmerich	€ 1,232,931,956.00	2955659
Romaguera-Fay	€ 444,992,505.00	1078272
<b>Total</b>	<b>€ 9,790,190,146.00</b>	<b>23787112</b>

## Bottom 5 Distributors by Revenue and quantity of products supplied

Distributor	revenue	Sum of Quantity
Hansen Group Pharm	€ 1,171,856.00	3502
Kris LLC	€ 1,307,173.00	3470
Rogahn-Klein	€ 7,137,098.00	18634
Carter-Conn	€ 7,254,859.00	17554
Schuppe Inc	€ 12,624,284.00	30848
<b>Total</b>	<b>€ 29,495,270.00</b>	<b>74008</b>

## Revenue by Channel and Sub-channel

Channel ● Hospital ● Pharmacy

