

HR Analytics

Excel Portfolio project



Performance Analysis



Performance KPI s

Average Employee Satisfaction



4

Number of Special Projects



379

Average Engagement score



4.1

Average Absences



10



Slicers

DateofHire

All Periods

MONTHS

2018

JUN

JUL

AUG

SEP

OCT

NOV

DEC

PerformanceScore

Exceeds

Fully Meets

Needs Improve...

PIP

Department

Admin Offices

Executive Office

IT/IS

Production

Sales

Software Engineeri...

Activate Windows



HR Analytics



Overview



Demographics



Ethnicity



Department

Click on the icons to drill into the Analytics



Hiring



Termination



Performance

Activate Windows



Overview

Number of Employees



311

Average age



44

Average Salary



69 K



Employment Status

Active

Terminated for Cause

Voluntarily Terminated

Department

Admin Offices

IT/IS

Sales

Executive Office

Production

Software Engineering

Marital status

Divorced

Separated

Widowed

Married

Single

Race

American Indian or Alaska Native

Asian

Black or African American

Hispanic

Two or more races

White

Gender

Female

Male

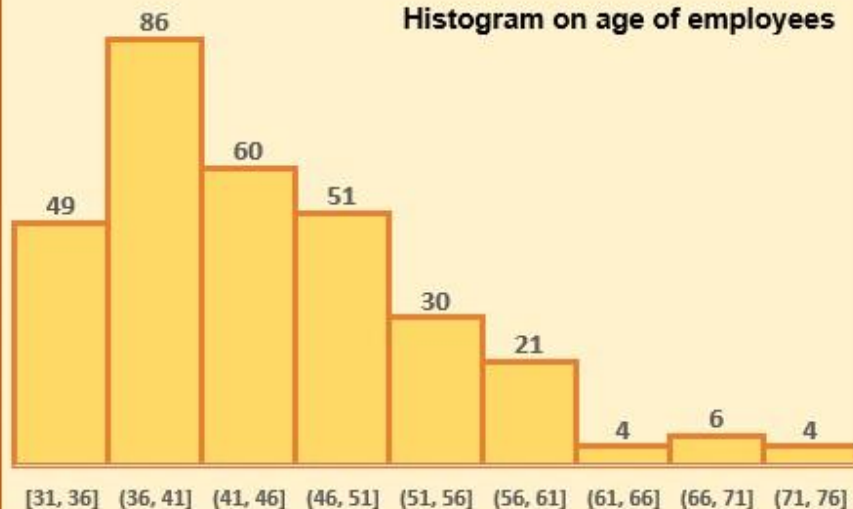
Activate Windows



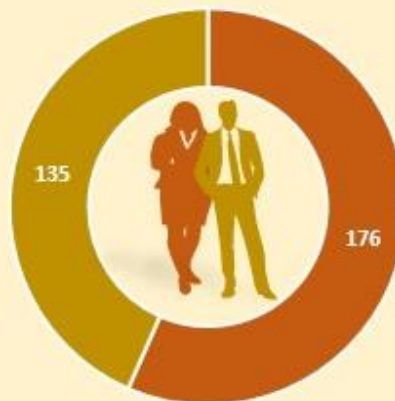
Demographics



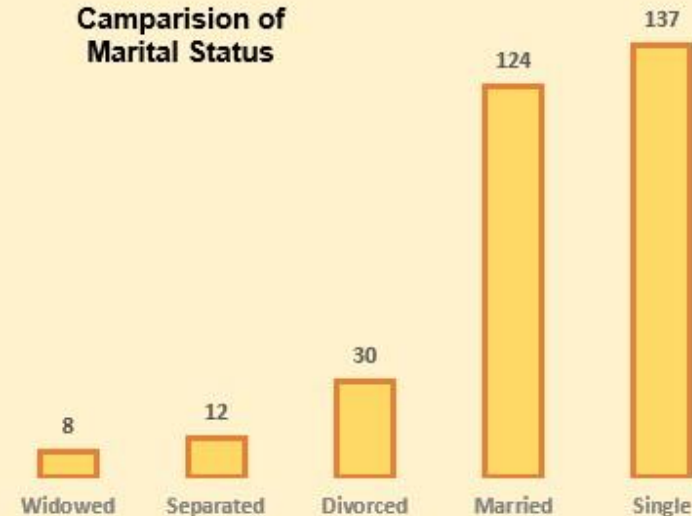
Histogram on age of employees



Number of employees Genderwise



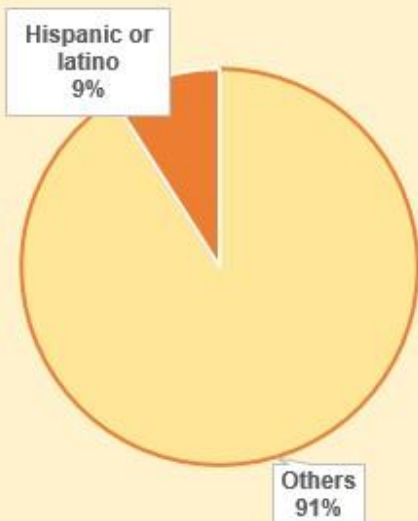
Camparision of Marital Status



Activate Windows



Ethnicity & Race of Employees



Activate Windows



Department Analysis



Department	Position	Number of Employees	Average salary
Sales	Area Sales Manager	27	65 K
	Director of Sales	1	180 K
	Sales Manager	3	69 K
Production	Director of Operations	1	171 K
	Production Manager	14	75 K
	Production Technician I	137	56 K
	Production Technician II	57	65 K
Admin Offices	Accountant I	3	64 K
	Administrative Assistant	3	52 K
	Shared Services Manager	1	93 K
	Sr. Accountant	2	103 K
Software Engineering	Software Engineer	10	97 K
	Software Engineering Manager	1	78 K
Executive Office	President & CEO	1	250 K

Department	Position	Number of Employees	Average salary
IT/IS	BI Developer	4	95 K
	BI Director	1	111 K
	CIO	1	220 K
	Data Analyst	7	90 K
	Data Analyst	1	89 K
	Data Architect	1	150 K
	Database Administrator	5	108 K
	Enterprise Architect	1	104 K
	IT Director	1	178 K
	IT Manager - DB	2	145 K
	IT Manager - Infra	1	157 K
	IT Manager - Support	1	139 K
	IT Support	8	64 K
	Network Engineer	5	62 K
	Principal Data Architect	1	120 K
	Senior BI Developer	3	85 K
	Sr. DBA	2	102 K
	Sr. Network Engineer	5	93 K

Activate Windows



Hiring Analysis



Hiring Trend over the years



Recruitments through various sources

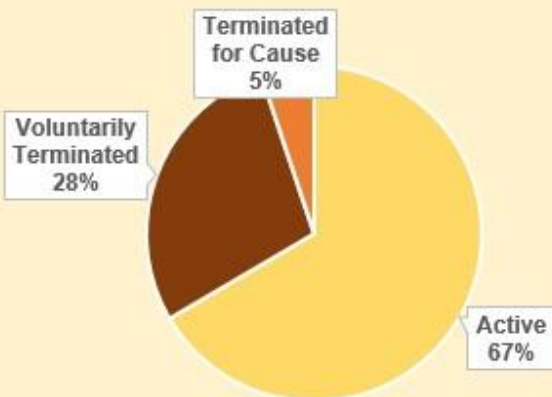




Termination Analysis



Termination Trend over the years



Termination reason	No of Employpess	Data bar
Another position	20	
unhappy	14	
more money	11	
career change	9	
hours	8	
attendance	7	
relocation out of area	5	
return to school	5	
retiring	4	
performance	4	
no-call, no-show	4	
military	4	
maternity leave - did not return	3	
medical issues	3	
Fatal attraction	1	
gross misconduct	1	
Learned that he is a gangster	1	

Activate Windows