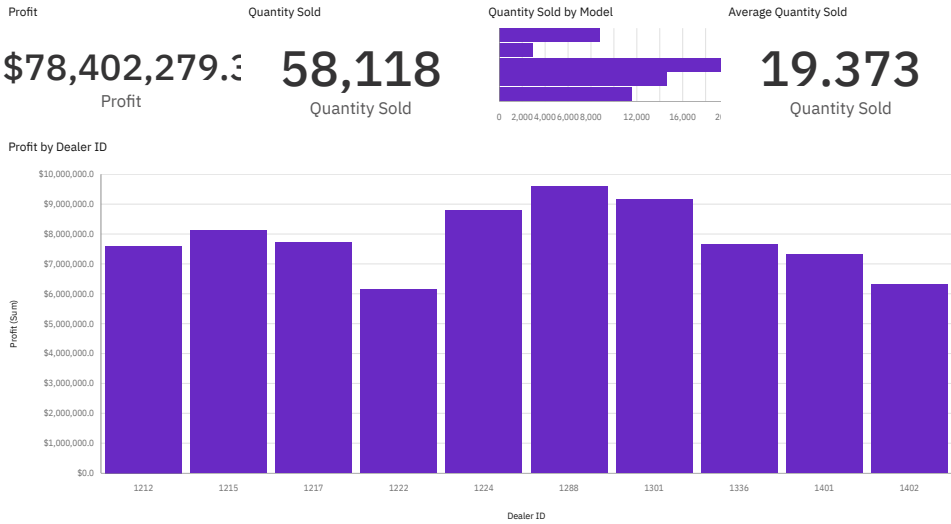


Sales

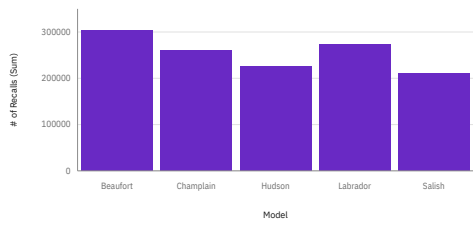


Profit by Dealer ID

Dealer ID	Profit (\$M)
1212	~7.5
1215	~8.0
1217	~7.8
1222	~6.2
1224	~8.8
1288	~9.5
1301	~9.2
1336	~7.8
1401	~7.5
1402	~6.5

Service

Number of Recall per Car Model

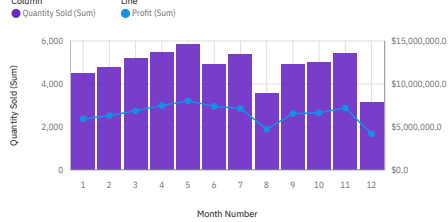


Sentiment Range for Sentiment hierarchy

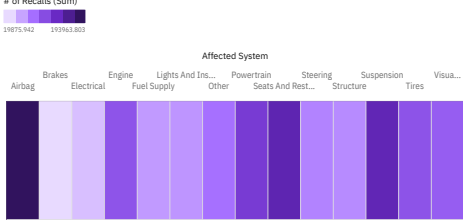


1

Profit and Quantity Sold by Month Number



No of Recall by Model and Affected System



Filter(s) applied to the visualization(s):

Widget 1

Sentiment Includes: Positive