

# studentblog

**Report by:**

Project No. - 18		Group No. - 18	
Name	Registration No	Roll No	Section
B.Rohith	12218025	B-61	koc-30
Arshaque	12219354	B-45	koc-30
Devaraj	12217447	B-69	koc-30



## Description of Work of Each Member

This project is made possible by **Rohith**, **Arshaque** and **Devaraj**. **Every contribution is** important to this project.

**Rohith:** HTML : Code for Home Page and Support page. CSS : Design for Home Page and Support page.

**Arshaque:** HTML : Code for Login and portfolio . CSS : Design for Login and portfolio.

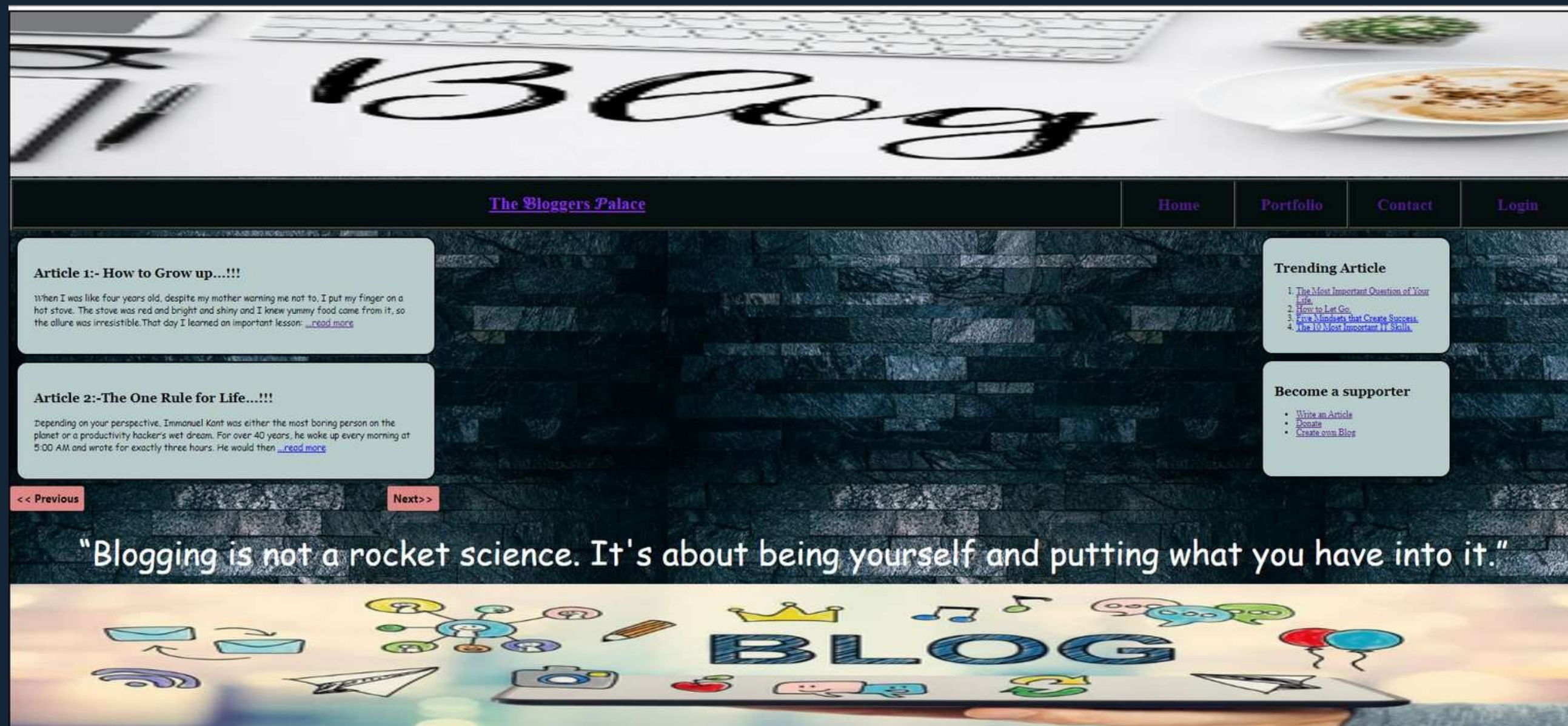
**Devaraj:** HTML : Code for contact.  
CSS : Design for Contact.



It is Home page of our Website.

- From here one can see and feel the experience of other's blog.

Tag used: html, head, title, style, body, div, p, table, ol, ul, li, a, button, center, img, br.





- It is the LOGIN PAGE of our Website.
- From here one can LOGIN to his/her account.
- you have to LOGIN to see the PORTFOLIO
- Tag used: html,head,title ,style,body,div,h2,button, input,form,img.



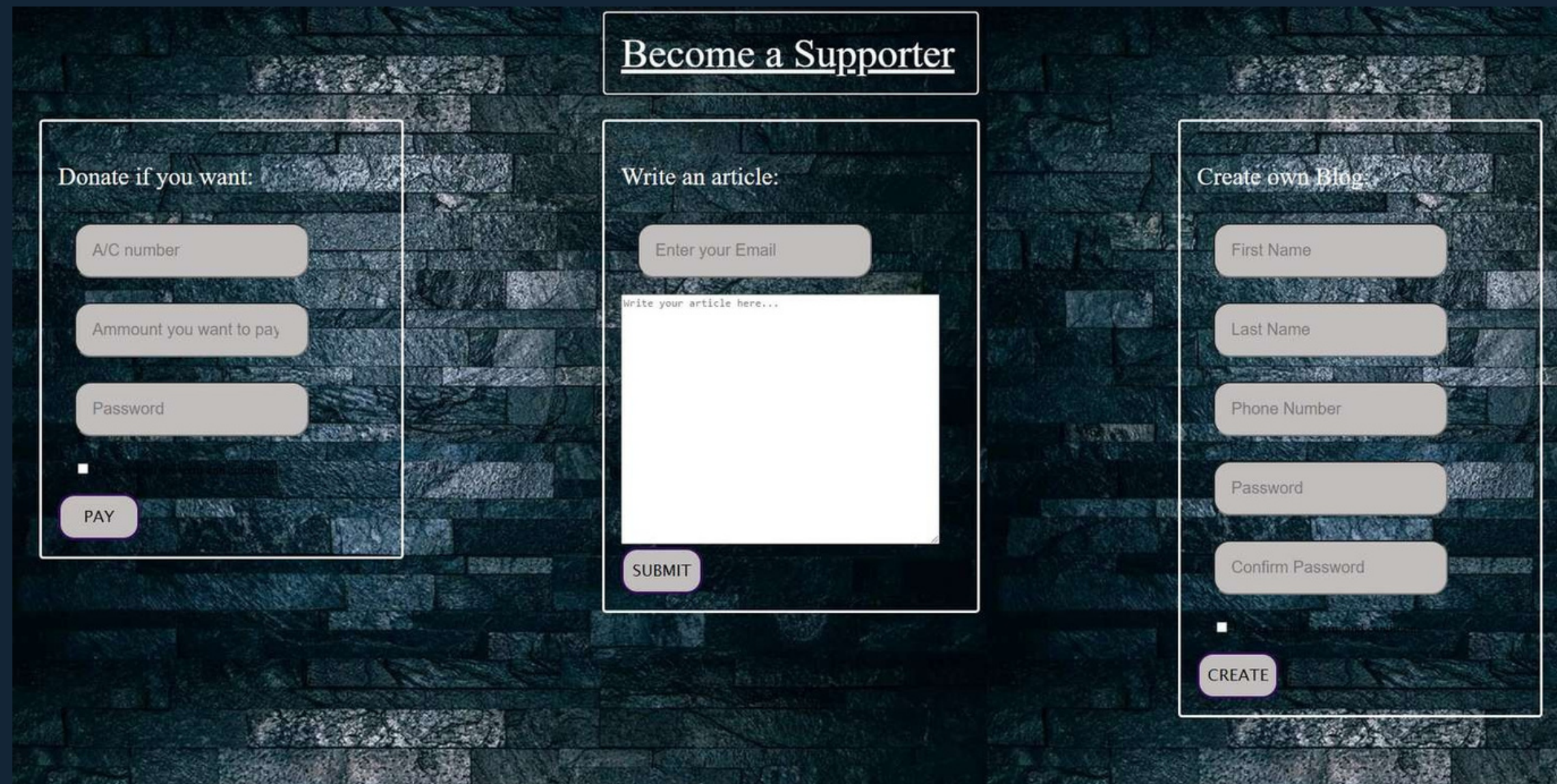
The screenshot displays a login interface for a website titled "The Bloggers Palace". At the top, a welcome message reads "Welcome to the 'The Bloggers Palace'". Below this, a decorative image shows a desk setup with a keyboard, a pen, a small potted plant, and a cup of coffee, with the word "Blog" written in a large, cursive font. The login form consists of four input fields: "Username", "E-mail", "Password", and a checkbox labeled "I agree with the term and conditions.". A "LOGIN" button is positioned at the bottom of the form. The entire form is set against a light gray background, which is itself centered on a dark, textured background.



This is the supporter page of our Website.

- From here one can register himself and see the portfolio.

Tag used:html,head,title,style,body,div,  
h2,button,input,textarea.



Become a Supporter

Donate if you want:

A/C number

Ammount you want to pay

Password

☐

PAY

Write an article:

Enter your Email

Write your article here...

SUBMIT

Create own Blog:

First Name

Last Name

Phone Number

Password

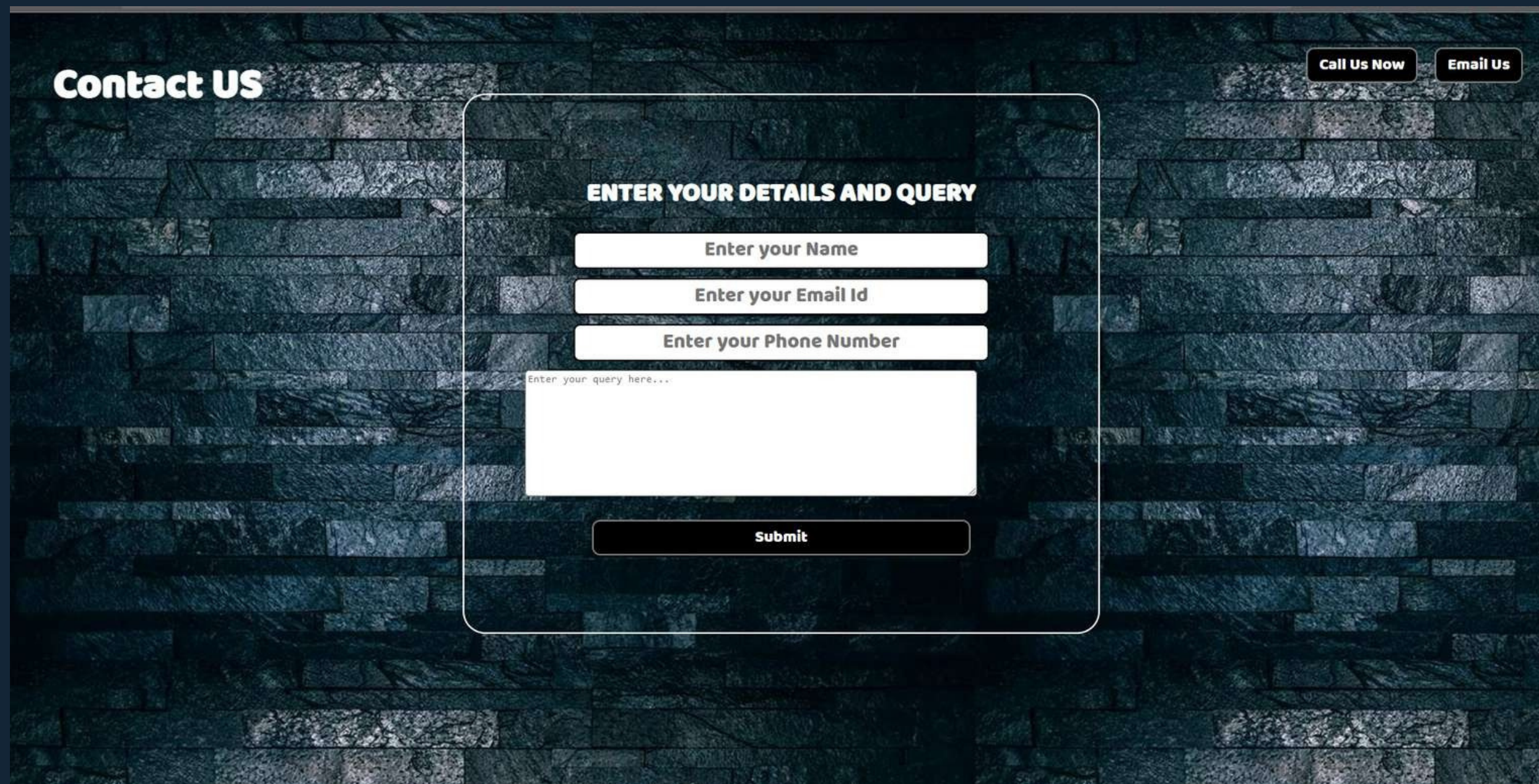
Confirm Password

☐

CREATE



- It is the contact page of our Website.
- If you have any query or complain you can contact us from here.
- You can submit your query in given form or you can mail us on given email
- address. Tag used:html,head,title,style,body,div, h2,button,img,input,textarea.



The image shows a 'Contact Us' web form. The background is a dark, textured stone wall. In the top left corner, the text 'Contact US' is displayed in a bold, white, sans-serif font. In the top right corner, there are two small, dark rectangular buttons with white text: 'Call Us Now' and 'Email Us'. The main form is a white rounded rectangle centered on the page. It has a title 'ENTER YOUR DETAILS AND QUERY' in bold black text. Below the title are three input fields: 'Enter your Name', 'Enter your Email Id', and 'Enter your Phone Number', each with a light gray placeholder text. Below these is a larger text area with the placeholder text 'Enter your query here...'. At the bottom of the form is a dark rectangular button with the white text 'Submit'.

## Contact US

Call Us Now Email Us

**ENTER YOUR DETAILS AND QUERY**

Enter your Name


Enter your Email Id

Enter your Phone Number

Enter your query here...

Submit





Thank you!

