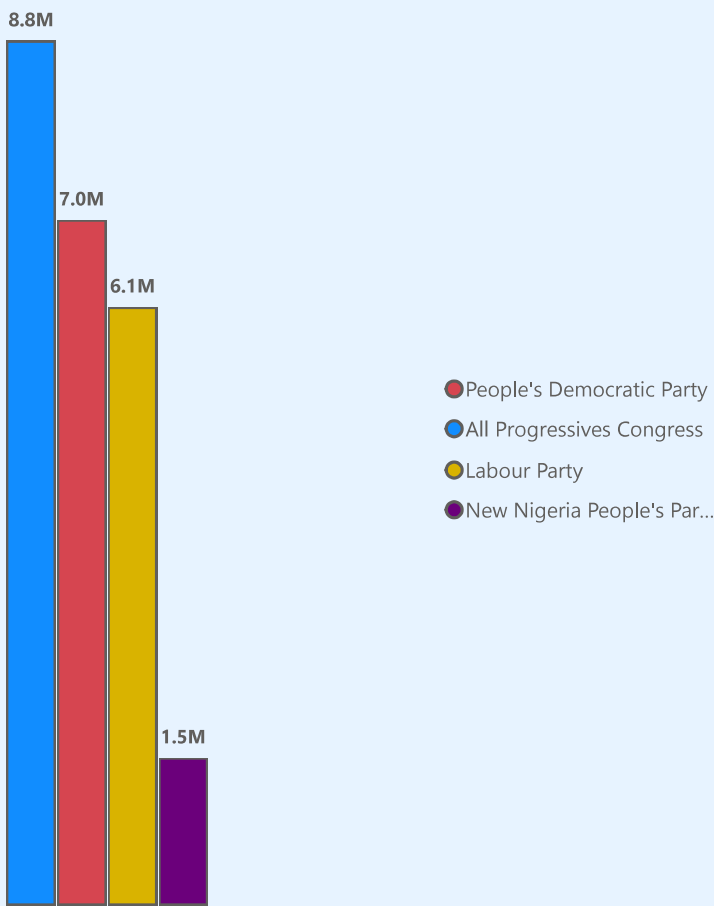


OVERVIEW OF 2023 GENERAL ELECTION

2023 General Election Results



Total Valid Votes

24,026,730

Top Three States

Kano
1,702,005
Total Valid Votes

Kaduna
1,360,153
Total Valid Votes

Lagos
1,271,451
Total Valid Votes

Bottom Three States

Bayelsa
165,325
Total Valid Votes

Ekiti
308,171
Total Valid Votes

Ebonyi
325,351
Total Valid Votes

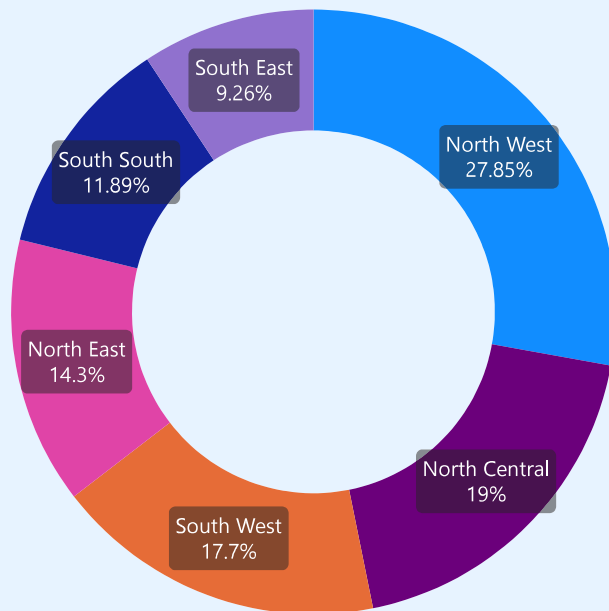
Winner of Election

Candidate: Bola Ahmed Tinubu
Political Party: All Progressives Congress (APC)
State: Lagos State (South West)
Votes: 8,805,420
Runner-Up: Atiku Abubakar (PDP)

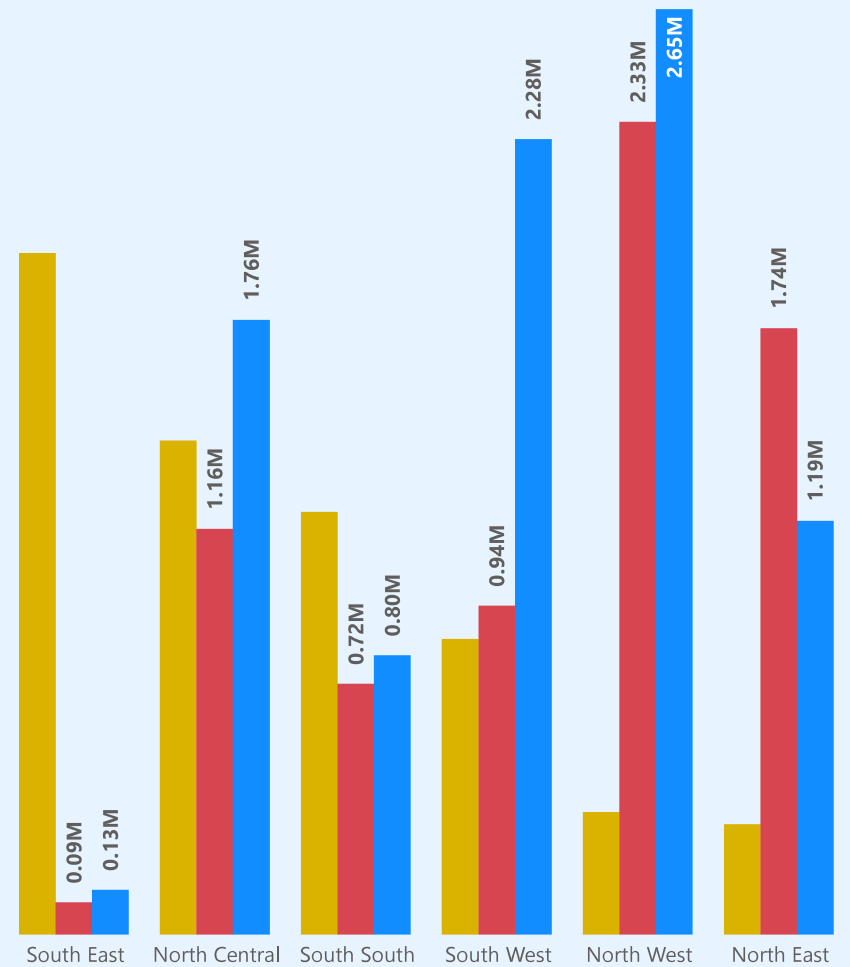
Number of States Won

All Progressives Congress (APC)
12
People's Democratic Party (PDP)
12

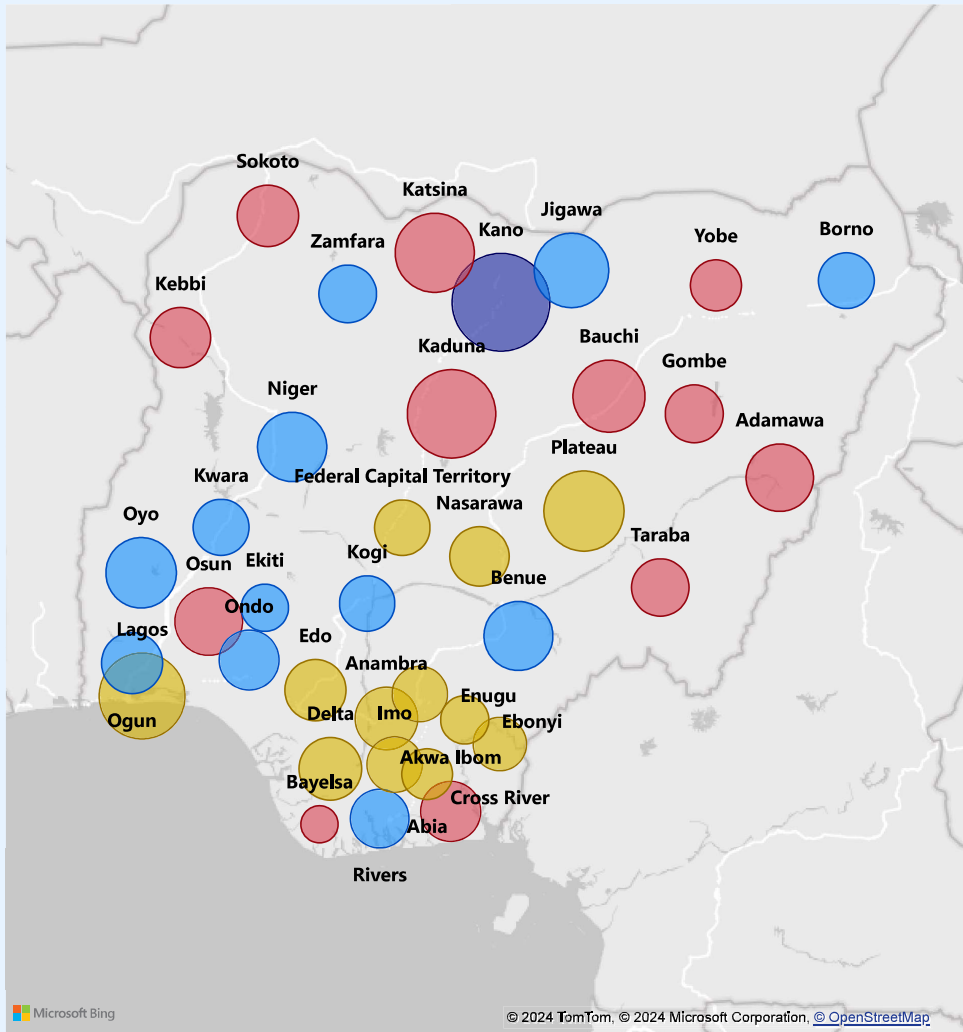
Distribution of Votes by Geopolitical Zone



● Peter Obi(LP) ● Atiku Abubakar(PDP) ● Bola Ahmed Tinubu(APC)



Result by State



Result in Candidate's State

Adamawa

182,881

All Progressives Congress

417,611

People's Democratic Party

Lagos

572,606

All Progressives Congress

75,750

People's Democratic Party

Large Margin of Victory

Anambra

State

575,585

Margin

Labour Party (LP)

Winner

Kano

State

479,938

Margin

New Nigeria People's Part...

Winner

Enugu

State

412,891

Margin

Labour Party (LP)

Winner

Slim Margin of Victory

Katsina

State

6,762

Margin

People's Democratic Party...

Winner

Sokoto

State

3,235

Margin

People's Democratic Party...

Winner

Benue

State

2,096

Margin

All Progressives Congress...

Winner