



# Credit Card Transaction Report

Revenue

55M

Interest

8M

Amount

45M

Count

656K

Q4

Q3

Q2

Q1

Week\_Start\_Date

All

low

Medium

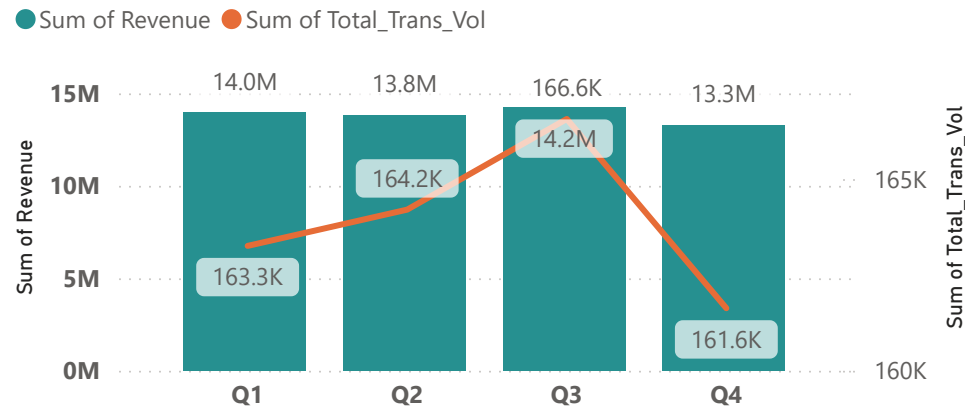
High

F

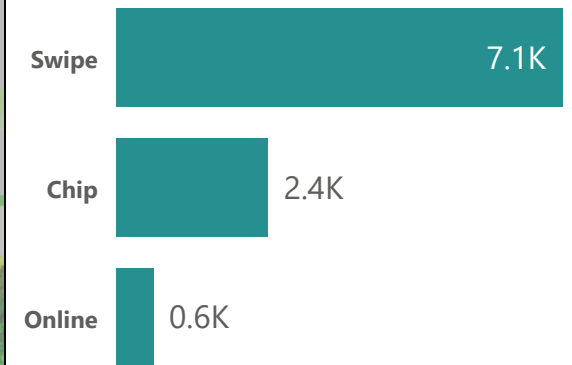
M

Card_Category	Sum of Revenue	Sum of Total_Trans_Amt	Sum of Interest_Earned
Platinum	1135608	953314	161629
Gold	2454072	2024078	373784
Silver	5586332	4586746	812081
Blue	46139398	36957875	6495888
<b>Total</b>	<b>55315410</b>	<b>44522013</b>	<b>7843382</b>

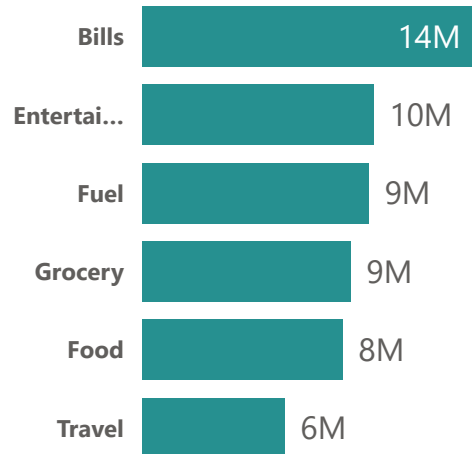
## QTR Revenue and total trans count



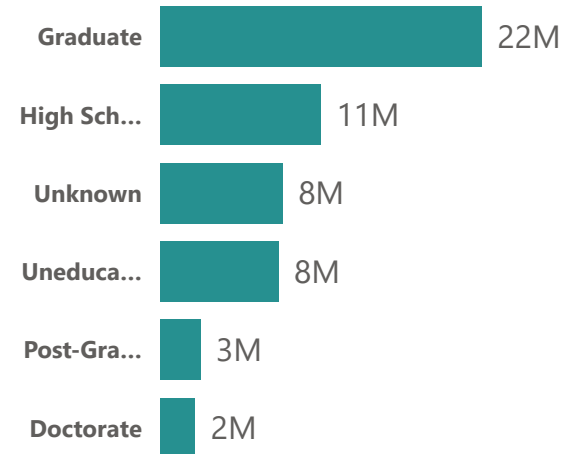
## Revenue by Use Chip



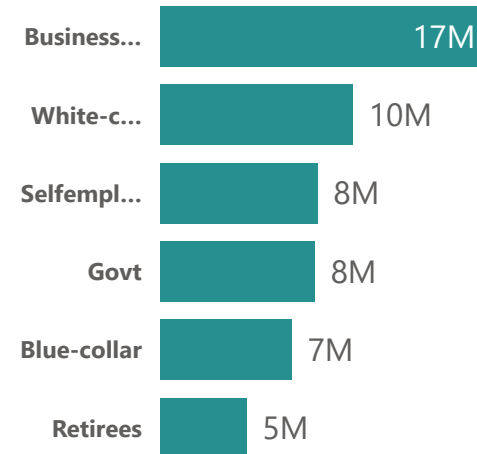
## Revenue by Expenditure type



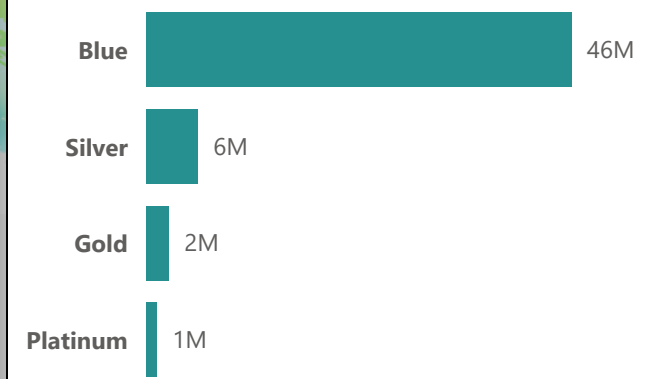
## Revenue by Education type



## Revenue by Customer Job



## Revenue by Card





# Credit Card Customer Report

Q4

Q3

Q2

Q1

Week\_Start\_Date

All

Revenue

55M

Interest

8M

Income

576M

CCS

3.19

M

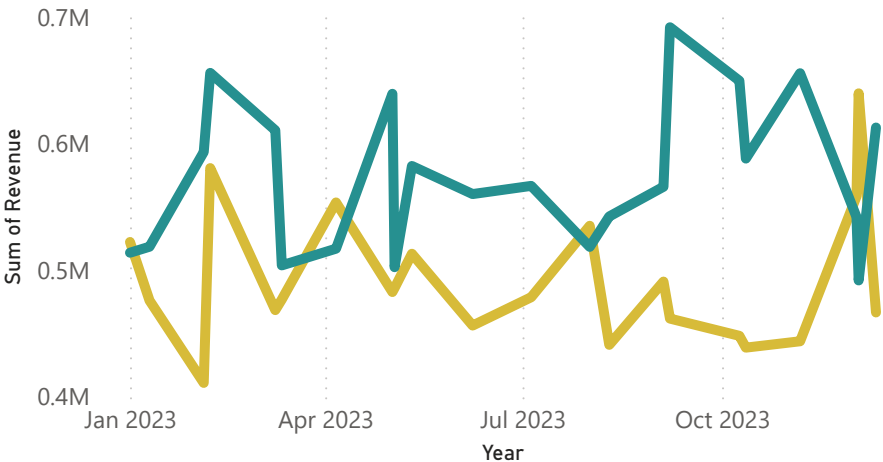
F

Swipe

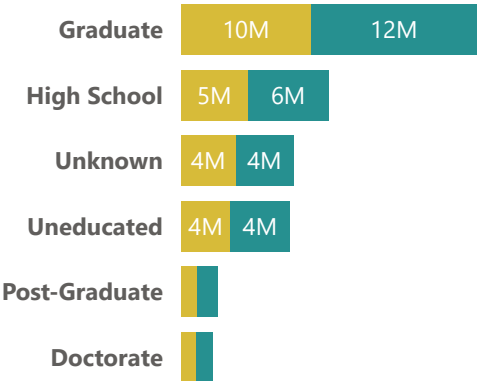
Online

Chip

Sum of Revenue by Year, Month, Day and Gender

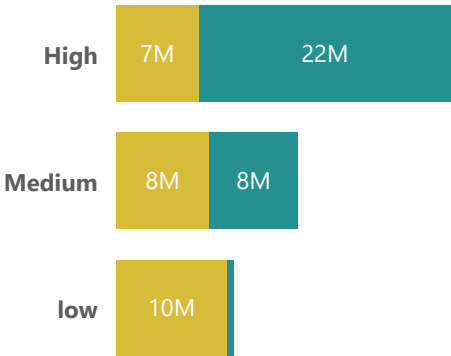


Revenue by Education

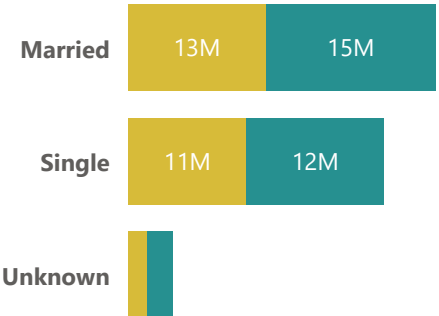


Customer_Job	Sum of Revenue	Sum of Interest_Earned	Sum of Income
Blue-collar	6904279	952801	72262158
Businessman	17387832	2539390	186959919
Govt	8111701	1160016	88773989
Retirees	4535184	630359	48675030
Selfemployeed	8261758	1119742	75313288
White-collar	10114656	1441074	103930055
Total	55315410	7843382	575914439

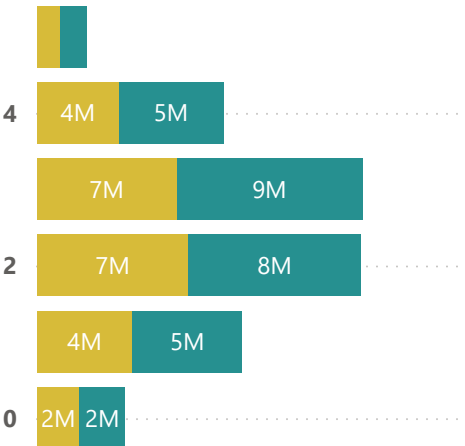
Revenue by Card type



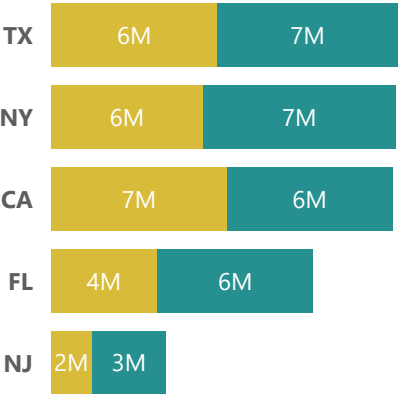
Revenue by Marital Status



Revenue by Dependent



Top 5 State



Revenue by Age Group

