

# Manual for the Nolan Wiki

Group B – Atanas Komsiyiski ID: 51985145, Aleksandra Nenkova ID:51984461, Darius Dragnea ID:51984000, Reece Tait ID:51982218, Stanislav ID:51985020

Nolan Wiki is an online wiki for reviewing movies directed by Christopher Nolan. It has a complete catalogue of all his films and users can leave as many reviews as they like on any of them. Although the admin does have the rights to delete any content made the user, there is minimal censorship as we believe users can express their honest opinions.

## System Requirements:

- Ruby
- Gems:
  - Sinatra
  - ActiveRecord
  - SQLite3
  - dm-sqlite-adapter
  - Tux
- Files:
  - Root folder:
    - cinewiki.db
    - config.ru
    - Manual.pdf
    - Movies.txt
    - name.txt
    - project.rb
    - Rakefile
    - Reviews.txt
    - TeamAssessmentContribution.pdf
    - UserLog.txt
    - Users.txt
  - db folder:
    - migrate folder:
      - 20190926192546\_create\_users.rb
      - 20190929214919\_create\_movies.rb
      - 20190930223514\_create\_review.rb
      - 20191009154604\_modify\_column.rb
    - schema.rb
  - public folder
    - movies folder
      - batman.jpg
      - dark\_night.jpg
      - dark\_night\_rises.jpg

- dunkirk.jpg
  - following.jpg
  - inception.jpg
  - insomnia.jpg
  - interstellar.jpg
  - memento.jpg
  - prestige.jpg
- banner.png
- film.png
- FilmPH.png
- footer.png
- icon.png
- moviesstyle.css
- NolanWiki.png
- passwordvalidation.js
- passwordvalidationstyle.css
- script.js
- style1.css
- user.png
- wrongusername.js
- views folder:
  - about.erb
  - admincontrols.erb
  - create.erb
  - createmovie.erb
  - createreview.erb
  - denied.erb
  - edit.erb
  - home.erb
  - layout.erb
  - login.erb
  - movie.erb
  - movies.erb
  - noaccount.erb
  - notfound.erb
  - profile.erb
  - register.erb
  - wrongaccount.erb
  - wrongusername.erb
- Users:

Username	Password
admin	pass
ManBat	ManBat12

MrMovie123	MrMovie123
Movie4Lyfe	Movie4Lyfe
NolanFan123	NolanFan123

## Run Instructions:

- Uncompress the contents from the zip file named NolanWiki-master
- Open the command prompt and navigate the '*NolanWiki-master*' directory and then start the application using the command '*ruby project.rb*'
- Open any browser, preferably Chrome or Firefox, and type in '*localhost:4567*' in the address bar to access the wiki

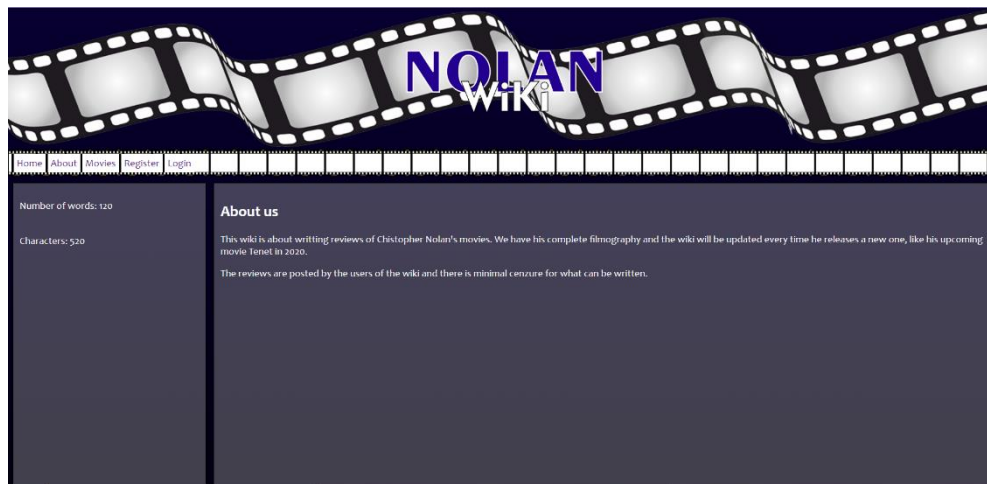
## Features:

### Main Features:

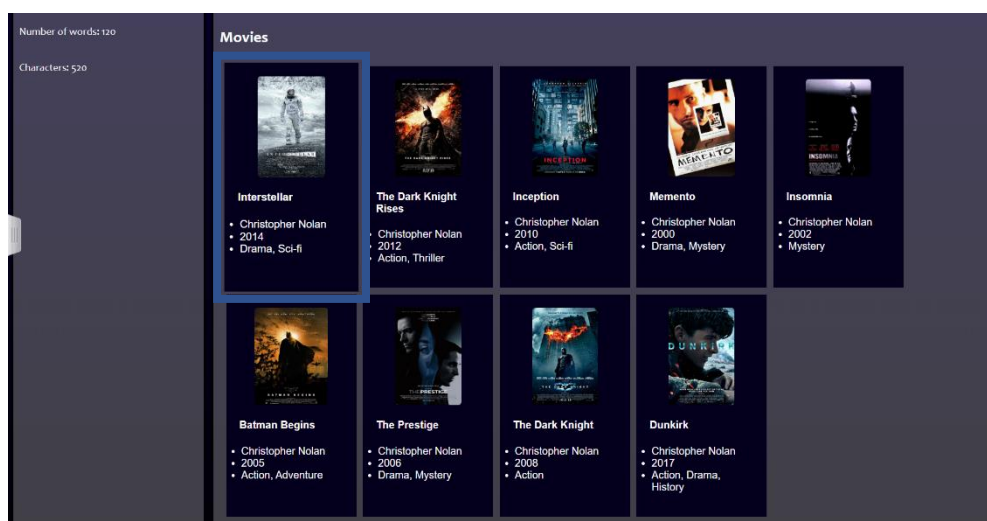
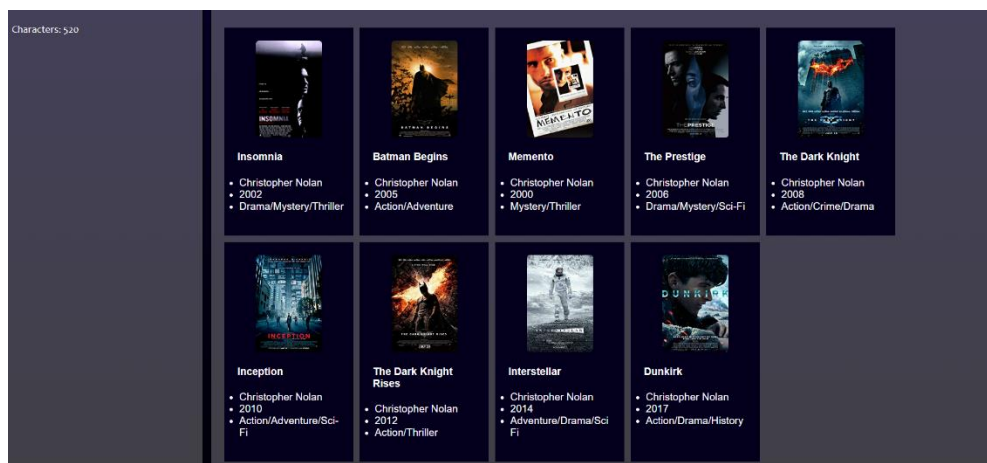
- Home Page – the welcome page of the wiki
  - Word and Character counters – count the words and characters displayed on the Home page



- About Page – A brief description of the wiki



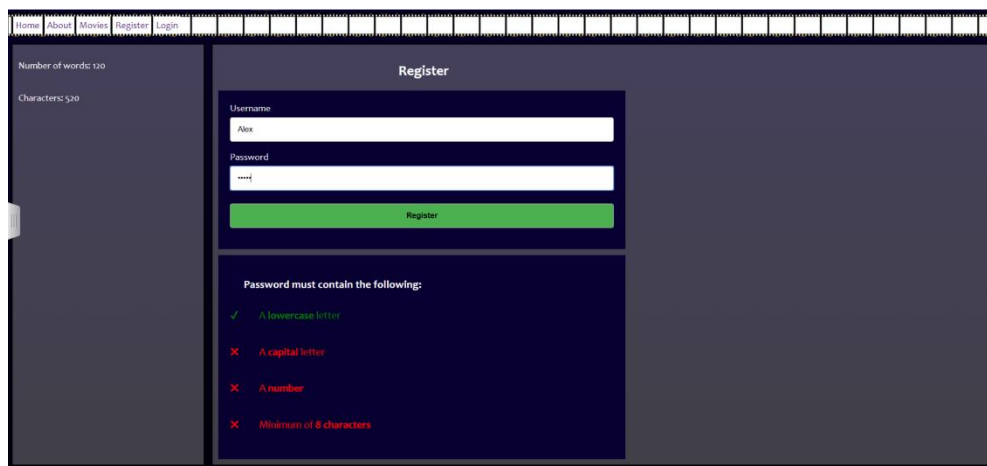
- Movies Page – a catalogue of all movies directed by Christopher Nolan. In order to view a specific movie, click on it and it'll load that page. (See '*Specific Movie Page*' below for more) If you hover over a movie tab, the tab will also expand, letting you know for sure which movie you're selecting.




- Specific Movie Page – Displays the information for the specific movie (title, genre, release date, director and poster) and the reviews for it.



- Register Page – Used for creating an account. In order to do that you must chose a username and a password.
  - Password validation form – It doesn't allow the creation of an account until the requirements are fulfilled



- Login Page – Used for accessing a created account. Note that when a user logs on, it records the username and the time and prints them to the "UserLog.txt" file



## Admin Features:

- Admin Controls Page – the controls only accessible to the admin
  - User Edit Override – gives the Admin the ability to allow users to edit the Home page information by clicking Allow Edit? button.
  - Ability to delete users – used to delete users by clicking the ‘Delete User?’ button
  - Ability to delete movies – used to delete movies by clicking the ‘Delete Movie?’ button. Note that this will also delete all the reviews link to that movie.

Number of words: 120

Characters: 520

Users

Username	Date Joined	Can Edit?	Delete
admin	2019-10-09 18:06:49 UTC		
Reece	2019-10-09 18:06:49 UTC	<input type="checkbox"/> Allow Edit?	Delete User?
Bob	2019-10-09 18:06:49 UTC	<input checked="" type="checkbox"/> Allow Edit?	Delete User?

Movies

Title	Director	Genre	Release	Poster	Delete
Interstellar	Christopher Nolan	Drama, Sci fi	2014	59446070_3070016359679003_877434158983411760_n.jpg	Delete Movie?
The Dark Knight Rises	Christopher Nolan	Action, Thriller	2012	60348686_2326371140984690_2840199643063648256_n.jpg	Delete Movie?

- Ability to delete reviews – used to delete reviews by clicking the ‘Delete Review?’

- Back up feature – Allows the admin to back up the current state of the three tables to individual text files (“Users.txt”, “Movies.txt” and “Reviews.txt”)
- Restore Feature – Allows the admin to restore the state of the three tables to the last backup made.

Reviews

Movie	Content	User	Delete
The Dark Knight Rises	<p>The Dark Knight Rises was a perfect sequel to a masterpiece. Christopher Nolan took a different direction and focused more on Bruce Wayne/Batman. This movie is filled with lots of emotions. It has such great characters and of course the dialog is so good. The performances are incredible. It was my most anticipated movie of the century. The more I watch it, the more epic it gets. Personally, I think The Dark Knight Trilogy is the greatest Trilogy of all time and this movie gives the greatest ending of all time in the movie history. I remember seeing it twice and the more I watched it the more respect it earns. Thank you Christopher Nolan, You Sir Are A Master.</p>	admin	Delete Review?

Backup

Restore

- **Create Movie Page** – Used to create the movies displayed on the Movie Page. Only the admin has such a right and the process is as follows – you write the title, upload a poster image, and then fill in the genres as well as the release date. Once finished you click the Create Movie button.

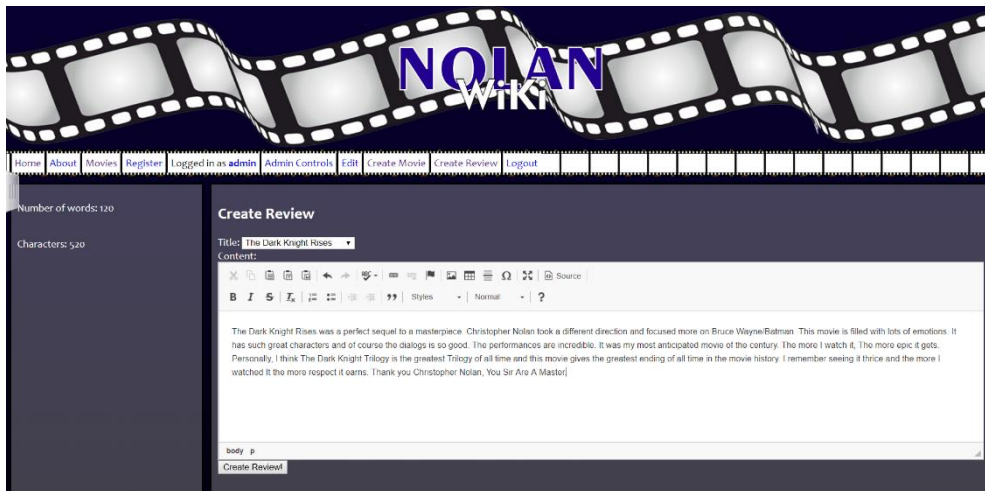
#### User Features:

- **Edit Page** – Used to make changes to the information displayed on the Home page. There is an editor that can be used to easily format the text and submitting the changes happens by pressing the Update button. The Reset button is used to complete reset the information.

- **Create Review Page** – Used to create the reviews on the movies. You first need to select the movie from the drop-down list and then you can write your review in the



content box. Finally, you press the Create Review button at the bottom, and you are done. You can use the editor to add any styling of your choice.



Number of words: 120  
Characters: 520

**Create Review**

Title:

Content:

**B I S L** [Rich Text Editor Icons] Styles: Normal

The Dark Knight Rises was a perfect sequel to a masterpiece. Christopher Nolan took a different direction and focused more on Bruce Wayne/Batman. This movie is filled with lots of emotions. It has such great characters and of course the dialogs is so good. The performances are incredible. It was my most anticipated movie of the century. The more I watch it, the more epic it gets. Personally, I think The Dark Knight Trilogy is the greatest Trilogy of all time and this movie gives the greatest ending of all time in the movie history. I remember seeing it thrice and the more I watched it the more respect it earns. Thank you Christopher Nolan, You Sir Are A Master!

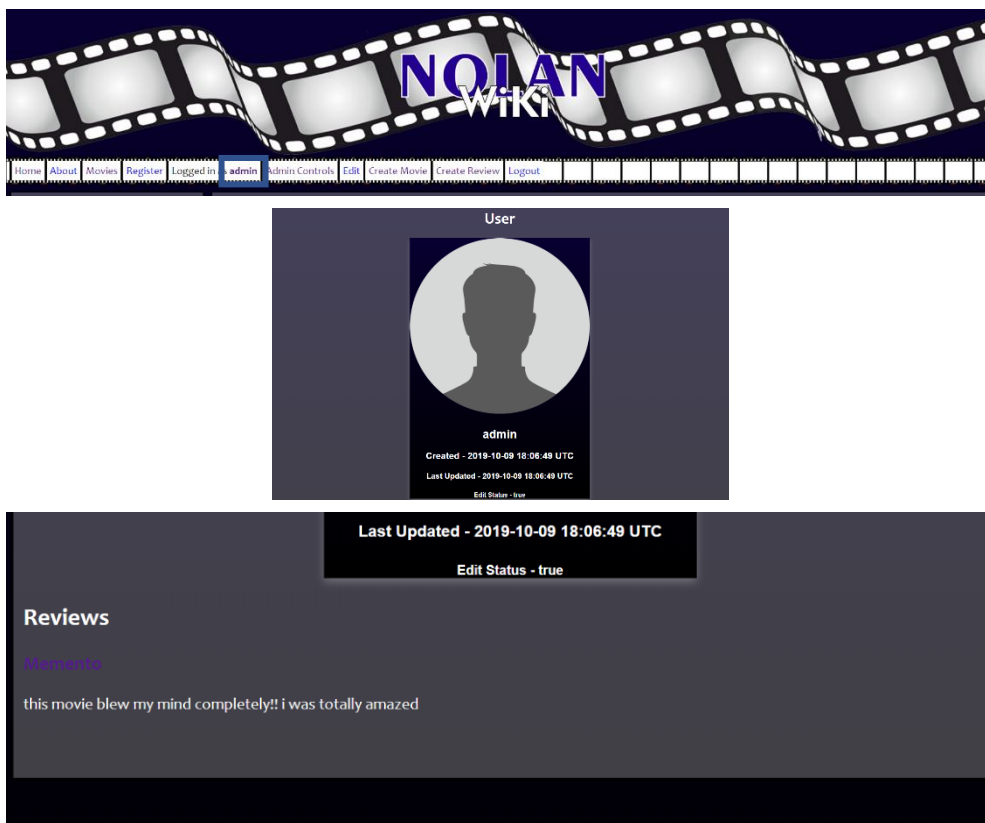
body p

Create Review

- Logout Button – used to exit the current account you are in




- User Page – displays the username, date of creating, last update and the Edit status of the user. In addition, you can see all the reviews made by that user. You can access the user page by either type `/user/` followed by a username, or by clicking on your username in the navigation bar.



NOIAN Wiki

Home About Movies Register Logged in as admin Admin Controls Edit Create Movie Create Review Logout

User



admin

Created - 2019-10-09 18:06:49 UTC  
Last Updated - 2019-10-09 18:06:49 UTC  
Edit Status - true

Last Updated - 2019-10-09 18:06:49 UTC

Edit Status - true

Reviews

Memento

this movie blew my mind completely!! i was totally amazed