

Region and State Level Analysis

Region

☐ Central

☐ East

☐ South

☐ West

State

☐ Alabama

☐ Arizona

☐ Arkansas

☒ California

Year

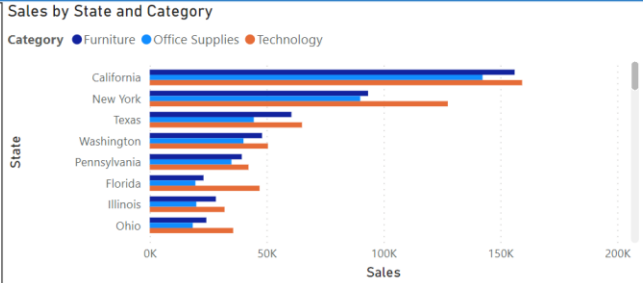
☐ 2014

☐ 2015

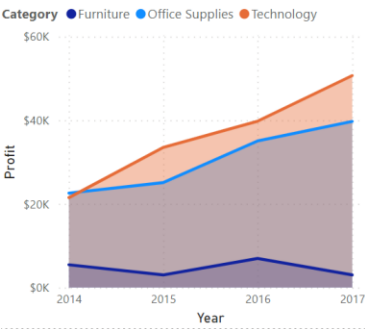
☐ 2016

☐ 2017

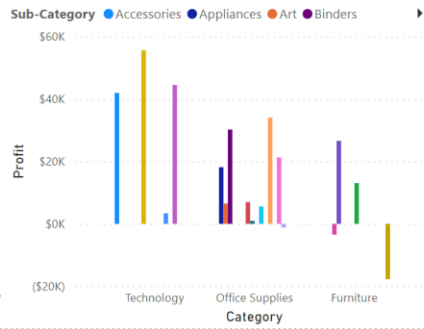
City	Quantity	Profit	#
Asheville	28	\$78	
Athens	30	\$479	
Atlanta	156	\$6,994	
Atlantic City	2	\$12	
Auburn	80	\$735	
Aurora	258	(\$2,692)	
Austin	131	(\$20)	
Avondale	30	\$76	
Bakersfield	47	\$188	
Baltimore	184	\$1,676	
Bangor	29	\$422	
Bartlett	8	\$10	
Total	37,873	\$286,397	



Profit by Year and Category



Profit by Category and Sub-Category



Sales by Segment

