

TRUE R1.00

50.00

UNLESS OTHERWISE SPECIFIED:
DIMENSIONS ARE IN MILLIMETERS
SURFACE FINISH:
TOLERANCES:
LINEAR:
ANGULAR:

FINISH:

DEBURR AND
BREAK SHARP
EDGES

DO NOT SCALE DRAWING

REVISION

	NAME	ROLL NO
DRAWN	BAPAN DATTA	22UME015

CHK'D

ROLL NO

22UME015

DATE _____

APPV'D

MFG

Q.A

MATERIAL:

TITLE:

Helical Spring

DWG NO.

A4

WEIGHT:

SCALE:1.5:1

SHEET 1 OF 1

4

3

2

1

4

1

2

3

F

F

E

E

D

D

C

C

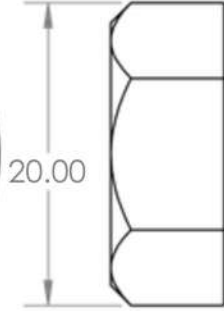
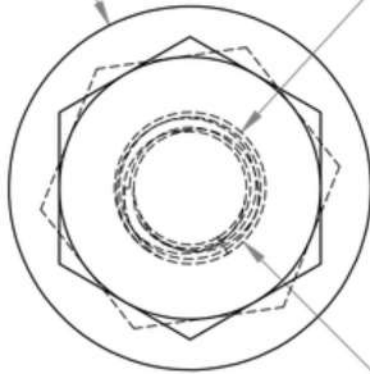
B

B

A

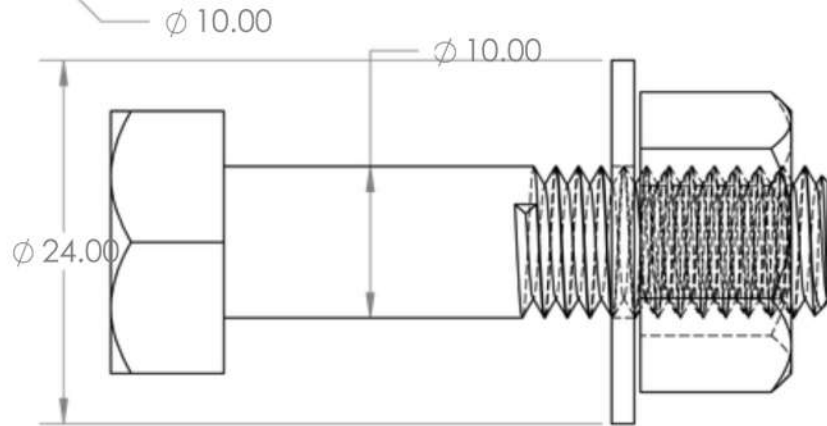
A

ϕ 24.00 ϕ 10.00 ϕ 10.00



Front View

Right



Bottom View

UNLESS OTHERWISE SPECIFIED:
DIMENSIONS ARE IN MILLIMETERS
SURFACE FINISH:
TOLERANCES:
LINEAR:
ANGULAR:

FINISH:

DEBURR AND
BREAK SHARP
EDGES

DO NOT SCALE DRAWING

REVISION

	NAME	ROLL NO	DATE
DRAWN	BAPAN DATTA	22UME015	
CHK'D			
APPV'D			
MFG			
Q.A			

MATERIAL:

WEIGHT:

TITLE:

Hexagonal Nut
and Bolt

DWG NO.

SCALE:1:1

SHEET 1 OF 1

A4

4

3

2

1

4

1

2

3

F

F

E

E

D

D

C

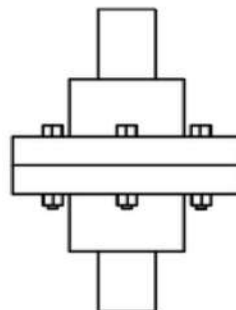
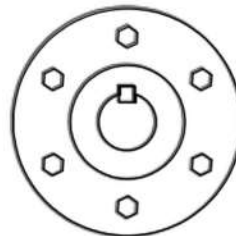
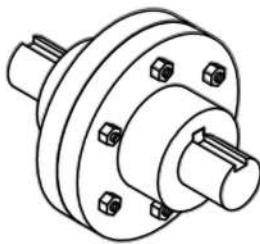
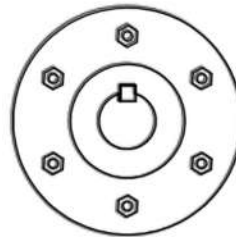
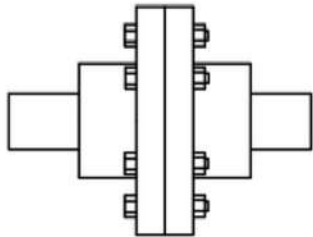
C

B

B

A

A



UNLESS OTHERWISE SPECIFIED: DIMENSIONS ARE IN MILLIMETERS SURFACE FINISH: TOLERANCES: LINEAR: ANGULAR:				FINISH:		DEBURR AND BREAK SHARP EDGES		DO NOT SCALE DRAWING		REVISION	
NAME		ROLL NO		DATE				TITLE: COUPLING ASSEMBLY			
DRAWN		BAPAN DATTA		22UME015							
CHK'D											
APPV'D											
MFG											
Q.A											
						MATERIAL:		DWG NO.			
						WEIGHT:		SCALE:1:20			
								SHEET 1 OF 1			

4

3

2

1

4

1

2

3

F

F

E

E

D

D

C

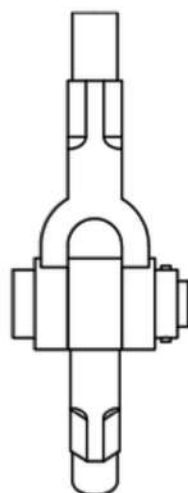
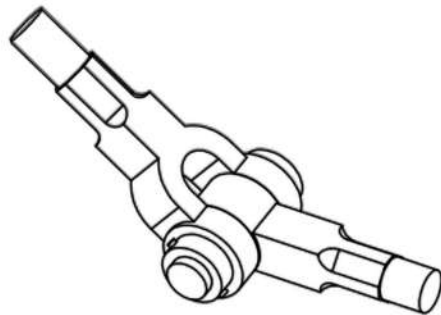
C

B

B

A

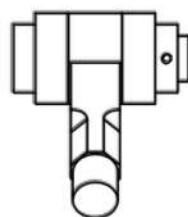
A



FRONT VIEW



RIGHT VIEW



TOP VIEW

UNLESS OTHERWISE SPECIFIED:
DIMENSIONS ARE IN MILLIMETERS
SURFACE FINISH:
TOLERANCES:
LINEAR:
ANGULAR:

FINISH:

DEBURR AND
BREAK SHARP
EDGES

DO NOT SCALE DRAWING

REVISION

	NAME	ROLL NO	DATE
DRAWN	BAPAN DATTA	22UME015	
CHK'D			
APPV'D			
MFG			
Q.A			

MATERIAL:

WEIGHT:

TITLE:

KNUCKLE JOINT ASSEMBLY

DWG NO.

SCALE:1:5

SHEET 1 OF 1

A4

4

3

2

1

4

1

2

3

F

F

E

E

D

D

C

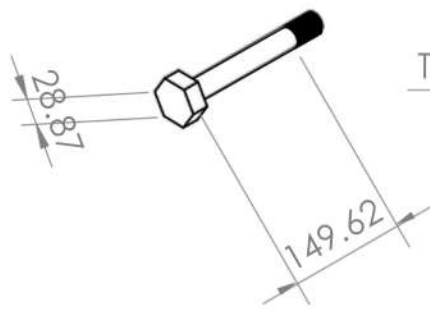
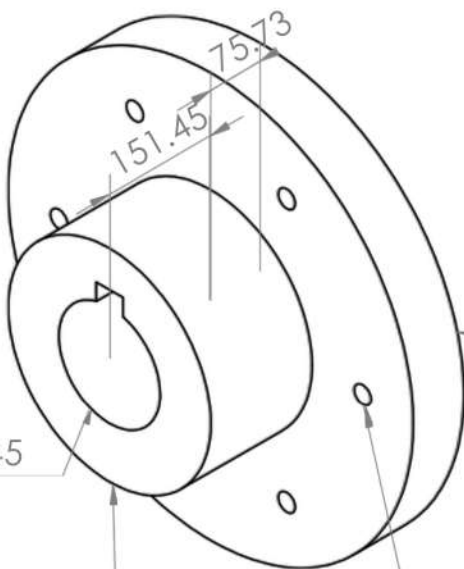
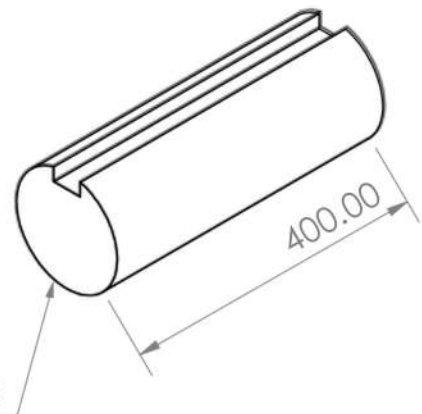
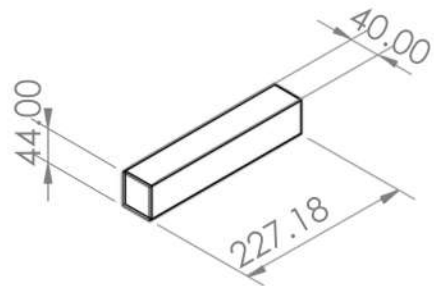
C

B

B

A

A

TRUE ϕ 25.24TRUE ϕ 51.45TRUE ϕ 25.24TRUE ϕ 302.90TRUE ϕ 5.80TRUE ϕ 151.45

UNLESS OTHERWISE SPECIFIED:
DIMENSIONS ARE IN MILLIMETERS
SURFACE FINISH:
TOLERANCES:
LINEAR:
ANGULAR:

FINISH:

DEBURR AND
BREAK SHARP
EDGES

DO NOT SCALE DRAWING

REVISION

	NAME	ROLL NO	DATE
DRAWN	BAPAN DATTA	22UME015	
CHK'D			
APPV'D			
MFG			
Q.A			

MATERIAL:

WEIGHT:

TITLE:

Flange Coupling

DWG NO.

SCALE:1:8

SHEET 1 OF 1

A4

4

3

2

1

