



Summary

Region Wise

Order Wise

Year

All

Month

All

Sub-Category

All

Zone

All

Segment

All

10K

Total Orders

794

Total Customers

2,297K

Total Sales

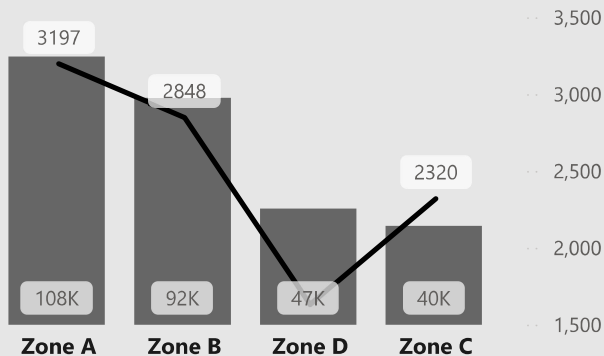
1863

Total Products

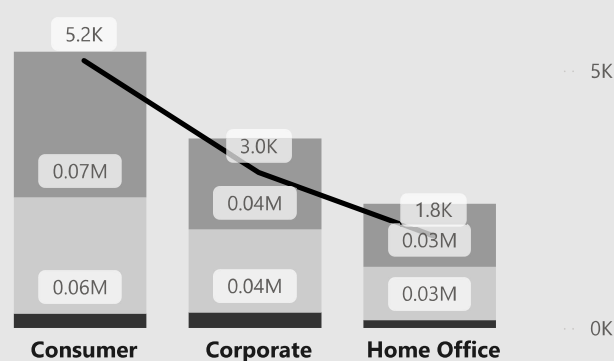
1,801K

Sales with Profit

Sum of Profit Count of Order ID



Category Furniture Office S... Technol... Count of ...





Summary

Region Wise

Order Wise

Year

All

Month

All

Sub-Category

All

Zone

All

Segment

All

Segment ● Consumer ● Corporate ● Home Office



Category Region	Furniture			Office Supplies		
	Total Sales	Sum of Profit	Total Orders	Total Sales	Sum of Profit	Total Orders
<div>☐</div> Central	1,63,797.16	-2,871.05	CA-2016-100678	1,66,289.18	8,994.34	CA-2016-100678
Illinois	28,274.52	-9,076.29	CA-2016-106229	19,907.91	-8,354.16	CA-2016-101147
Indiana	11,496.71	2,181.28	CA-2016-109491	15,735.40	5,200.78	CA-2016-103100
Iowa	2,642.31	520.04	CA-2017-153381	783.15	345.41	CA-2017-115924
Kansas	111.12	36.97	CA-2018-122017	1,954.15	624.49	CA-2018-122017
Michigan	22,321.10	4,675.55	CA-2016-121006	37,723.76	15,005.33	CA-2016-100762
Minnesota	7,611.35	2,023.89	CA-2016-131926	19,406.54	7,780.50	CA-2016-106803
Missouri	2,936.45	625.22	CA-2016-168368	12,182.18	2,796.27	CA-2016-111150
Nebraska	1,944.70	518.44	CA-2017-140921	2,234.49	557.14	CA-2016-125514
North Dakota				919.91	230.15	CA-2019-111332
Oklahoma	8,284.10	2,153.86	CA-2016-117765	5,030.84	1,119.19	CA-2016-117765
South Dakota	324.90	67.19	CA-2016-167997	597.72	193.74	CA-2016-115980
Texas	60,593.29	-10,436.14	CA-2016-100678	44,419.18	-18,456.97	CA-2016-100678
Wisconsin	17,256.61	3,838.95	CA-2016-120474	5,393.96	1,952.46	CA-2016-120278
<div>⊕</div> East	2,08,291.20	3,046.17	CA-2016-102869	2,05,516.06	41,014.58	CA-2016-100328
<div>☐</div> NorthEAST	2,000.34	-107.37	CA-2016-115812	36.99	9.39	CA-2018-138688
California	48.86	14.17	CA-2016-115812	14.62	6.87	CA-2018-138688
Florida	957.58	-383.03	US-2017-108966	22.37	2.52	US-2017-108966
Kentucky	993.90	261.50	CA-2018-152156			
<div>⊕</div> South	1,15,347.21	6,892.74	CA-2016-100706	1,25,613.39	19,978.43	CA-2016-100293
<div>⊕</div> SouthWEST				1,224.82	36.15	CA-2016-105893
<div>⊕</div> West	2,52,563.88	11,490.78	CA-2016-100090	2,20,366.59	52,457.91	CA-2016-100090
Total	7,41,999.80	18,451.27	CA-2016-100090	7,19,047.03	1,22,490.80	CA-2016-100090



Summary

Region Wise

Order Wise

Year

All

Month

All

Sub-Category

All

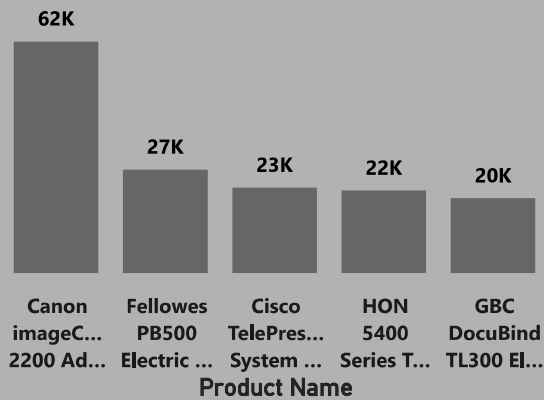
Zone

All

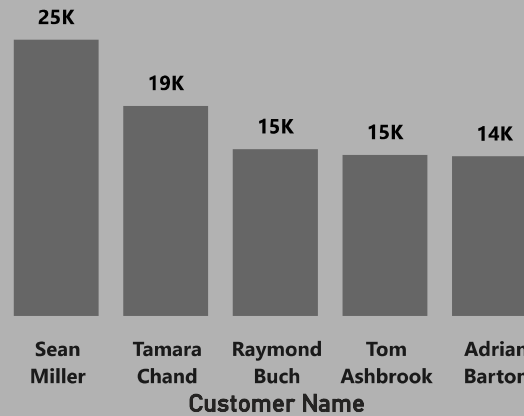
Segment

All

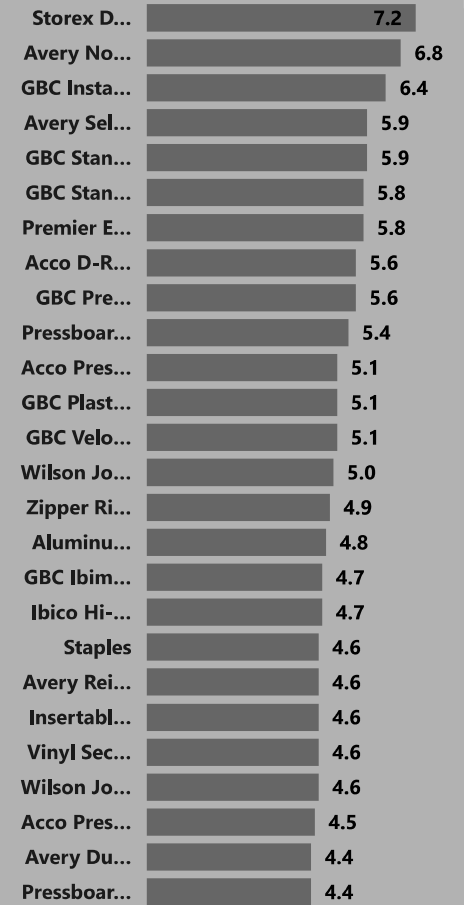
Sum of Sales by Product Name



Sum of Sales by Customer Name



Sum of Discount by Product Name



Product Name

Sum of Quantity

Sum of Sales

"While you Were Out" Message Book, One Form per Page	8	25.23
#10- 4 1/8" x 9 1/2" Recycled Envelopes	37	286.67
#10- 4 1/8" x 9 1/2" Security-Tint Envelopes	21	146.69
#10 Gummed Flap White Envelopes, 100/Box	11	41.30
#10 Self-Seal White Envelopes	10	108.68
#10 White Business Envelopes,4 1/8 x 9 1/2	32	488.90
#10-4 1/8" x 9 1/2" Premium Diagonal Seam Envelopes	13	176.29
#6 3/4 Gummed Flap White Envelopes	9	71.28
1.7 Cubic Foot Compact "Cube" Office Refrigerators	14	2,706.08
1/4 Fold Party Design Invitations & White Envelopes, 24 8-1/2" X 11" Cards, 25 Env./Pack	7	49.98
12 Colored Short Pencils	8	18.20
12-1/2 Diameter Round Wall Clock	36	551.45
Total	37873	22,97,200.86