

DO NOT SHARE USERNAME & PASSWORD.


Viewing of Video Lessons by Unauthorized Person other than the Person (or) Person(s) intended to shall not be entertained.

Instructions

- 1) The App is Accessible through Mobile (Chrome Browser) & Desktop PC (Chrome or Mozilla).
- 2) If using **Mobile** install **Chrome browser**. **Update browser if not updated**.
- 3) If using **PC** Install **Chrome Browser or Mozilla Firefox**. If already installed use the link directly.
- 4) Link to access online class is <https://bharathi.schoolbuddyerp.in>
- 5) Login with Username & Password Provided by School.
- 6) **Do Not Change Password (or) Share Username & Password**.

Step :- 1

- a) Open Chrome Browser and in the address bar type <https://bharathi.schoolbuddyerp.in>
- b) First screen will be the login screen



The screenshot shows a mobile browser interface with the address bar displaying <https://bharathi.schoolbuddyerp.in/ir>. The page features the Bharathi MAT. HR. SEC. SCHOOL logo and name, along with the address 307, Thadagam Road, Coimbatore-13. Below the header, there is a 'Log In' section with the instruction 'Enter your credentials below'. This section contains two input fields: 'Username' and 'Password'. Below these fields are two buttons: a blue 'Sign in' button and a 'Sign in with Google' button featuring the Google logo. At the bottom of the page, there is a copyright notice '© 2018.'.

- c) Enter Username & Password provided by the school and click **Sign In**.

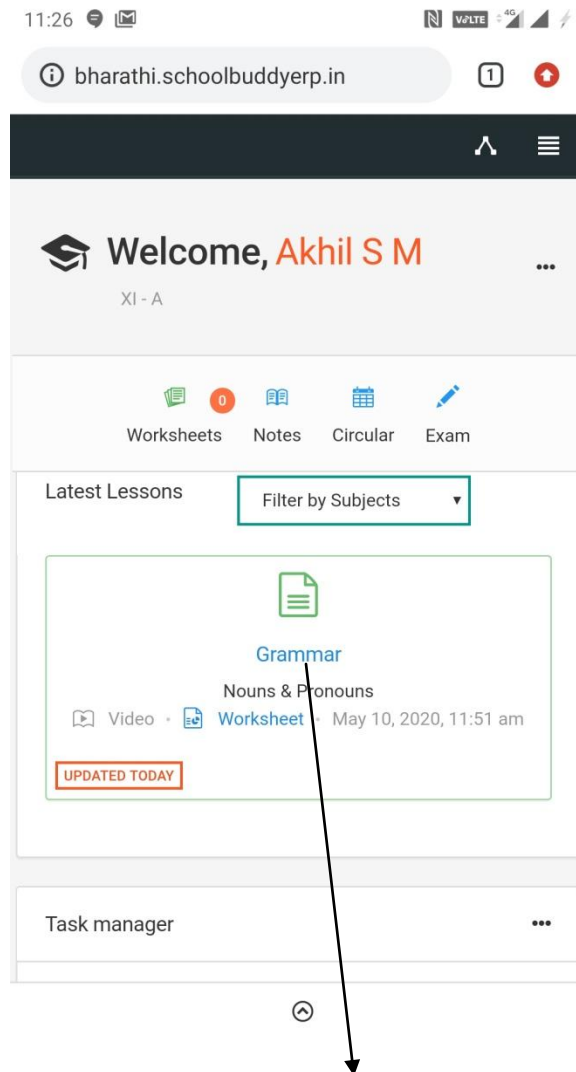
DO NOT SHARE USERNAME OR PASSWORD

DO NOT SHARE USERNAME & PASSWORD.

Viewing of Video Lessons by Unauthorized Person other than the Person (or) Person(s) intended to shall not be entertained.

Step :-2

- a) Dashboard with Learning Content or the Lesson Plan will appear.



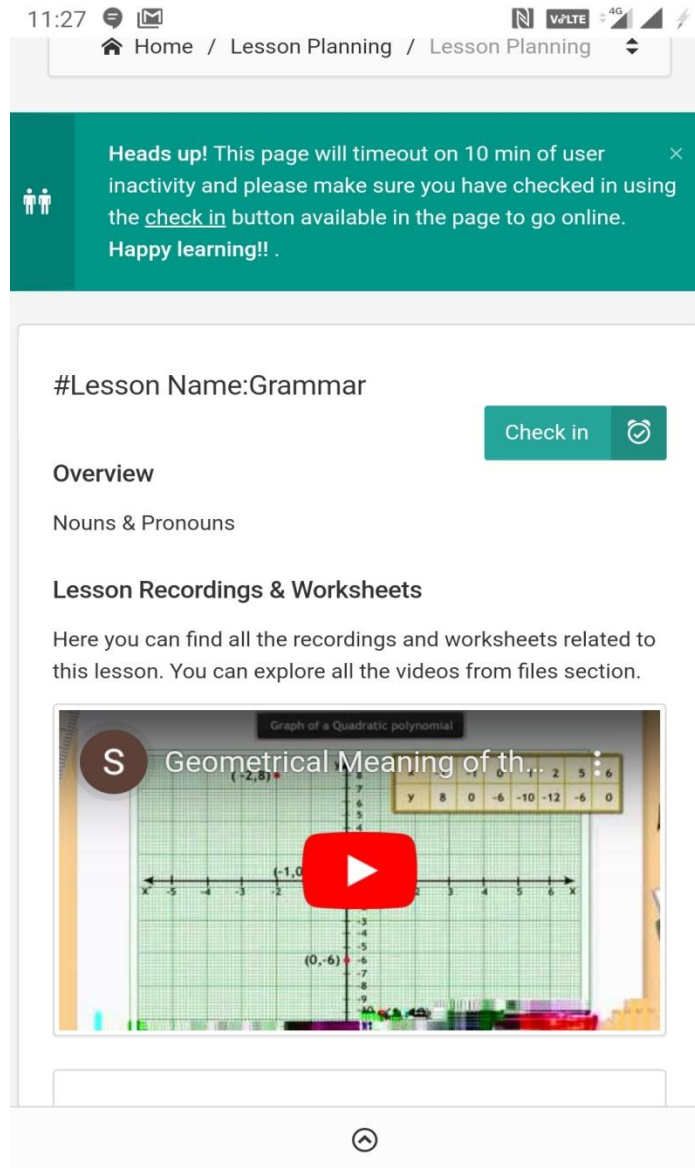
- b) Click on the Lesson or Content to Open the Lesson Video.

DO NOT SHARE USERNAME & PASSWORD.

Viewing of Video Lessons by Unauthorized Person other than the Person (or) Person(s) intended to shall not be entertained.

Step :-3

- a) Play the video to go through the lesson or lecture.



- b) Do not Click on the Check In Button Until Further Instructions from the School.

DO NOT SHARE USERNAME OR PASSWORD

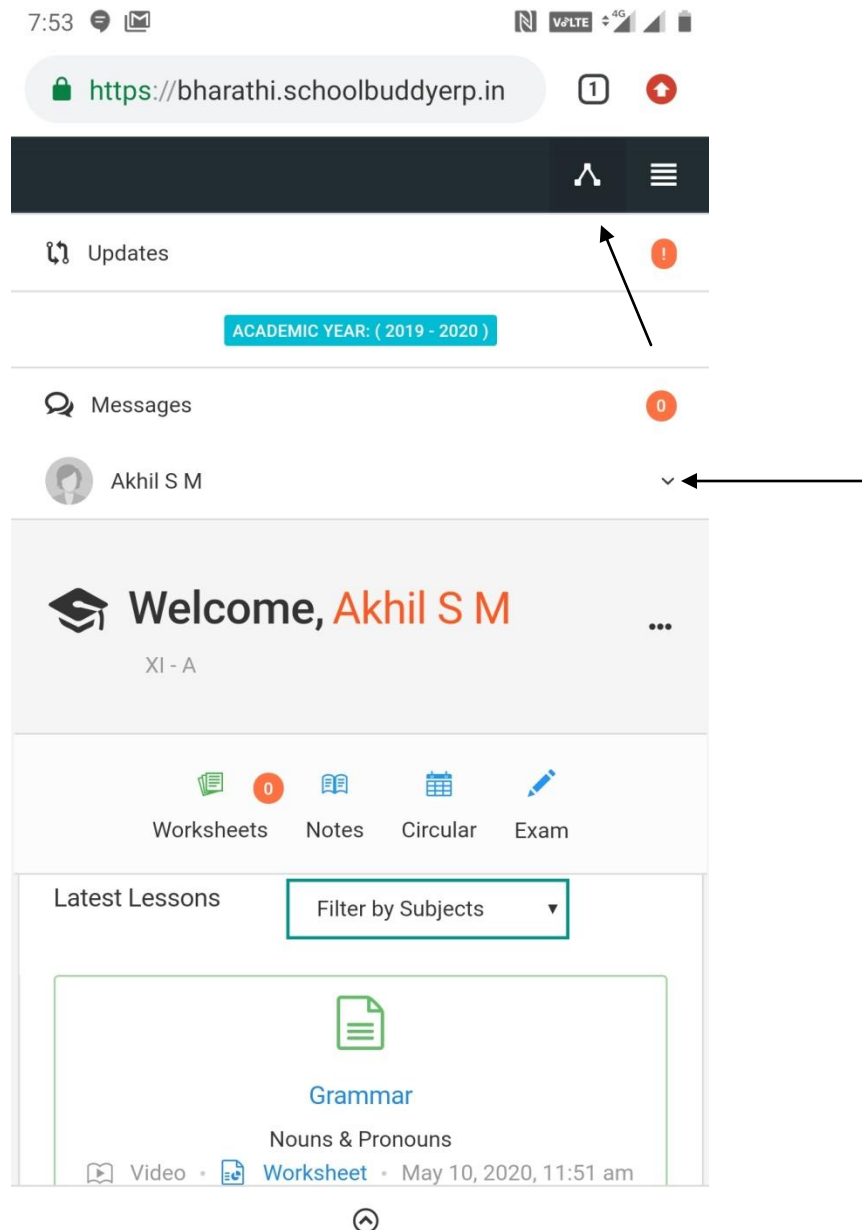
DO NOT SHARE USERNAME & PASSWORD.

Viewing of Video Lessons by Unauthorized Person other than the Person (or) Person(s) intended to shall not be entertained.

Step :-4

- a) After Completion of the Video Lesson. Please **Logout**. Logout Option & Menu is shown in the Screenshot.

Note : Clicking the inverted “V” Symbol will reveal the Logout Option

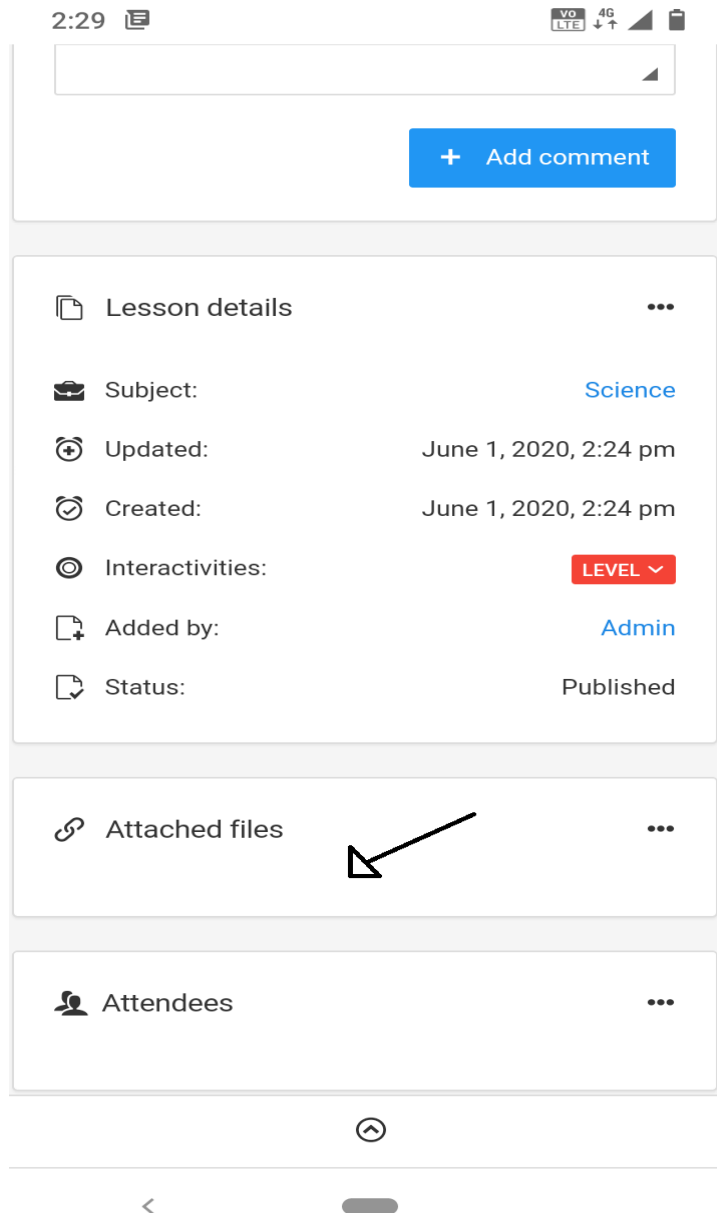


DO NOT SHARE USERNAME OR PASSWORD

DO NOT SHARE USERNAME & PASSWORD.

Viewing of Video Lessons by Unauthorized Person other than the Person (or) Person(s) intended to shall not be entertained.

Attachments



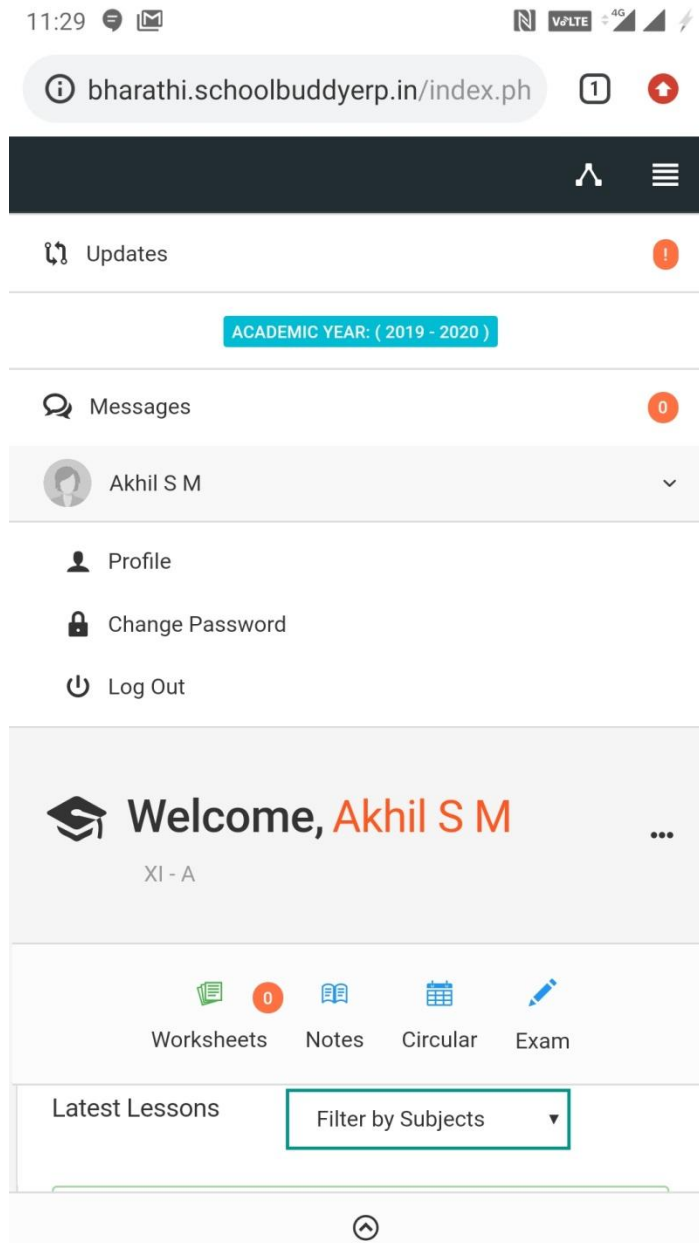
Attachments if any sent shall reflect in the area as shown above.

Please Check For Attachments Daily.

DO NOT SHARE USERNAME OR PASSWORD

DO NOT SHARE USERNAME & PASSWORD.

Viewing of Video Lessons by Unauthorized Person other than the Person (or) Person(s) intended to shall not be entertained.



DO NOT FORGET TO LOGOUT FROM THE APPLICATION

SCREENSHOTS SHOWN IS FOR MOBILE USERS

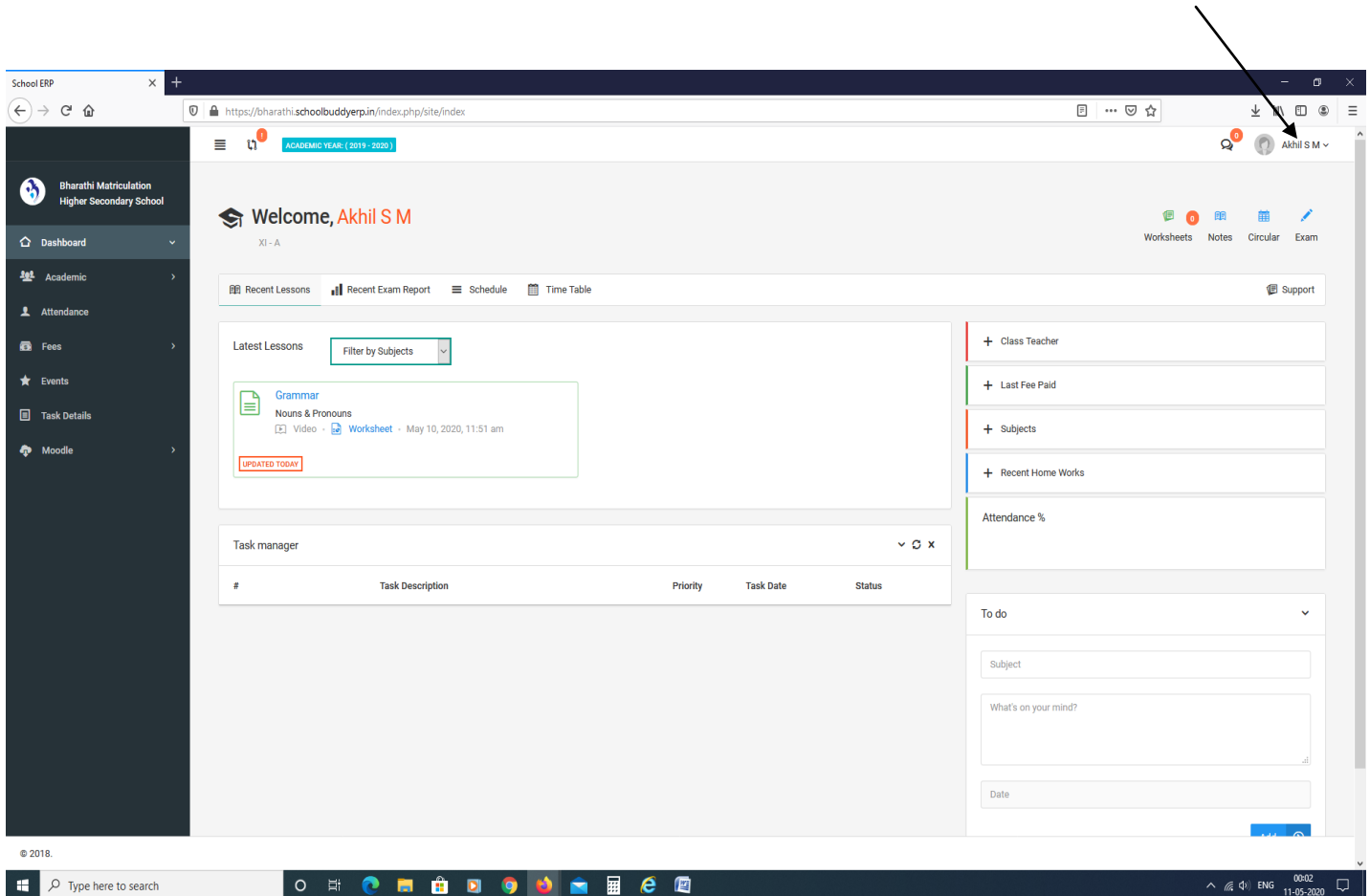
DO NOT SHARE USERNAME OR PASSWORD

DO NOT SHARE USERNAME & PASSWORD.

Viewing of Video Lessons by Unauthorized Person other than the Person (or) Person(s) intended to shall not be entertained.

DESKTOP COMPUTER / LAPTOP USERS

PC USERS WILL BE ABLE TO VIEW ALL OPTIONS ON THEIR MONITOR & WILL HAVE LOGOUT OPTION ON THE RIGHT HAND TOP CORNER OF SCREEN WITH PROFILE PHOTO.



Viewing of Video Lessons by Unauthorized Person other than the Person (or) Person(s) intended to shall not be entertained.

DO NOT SHARE USERNAME OR PASSWORD