

Dashboard

*Barbara Cordonnier
Théo Boulanger*

Le projet

*Créer un dashboard inspiré de Netvibes
disposant de différents services proposant
différents widgets*

CRUD Admin

CRUD Utilisateurs



FRONTEND

Choix de VueJS avec Javascript

BACKEND / Users :

- Utilisation de Laravel Sanctum
- Définition des routes adéquates pour la récupération de données
- Lien avec la bdd microuusers



FRONTEND : partie Utilisateur

- Authentification
- page pour ajout des widgets
- Page profil
- Home avec widgets



BACK END / Services:

- Meteo, Movies, Chuck: Express
- Google Mail: Express + authentification OAuth
- TodoList: Laravel + bdd todolist



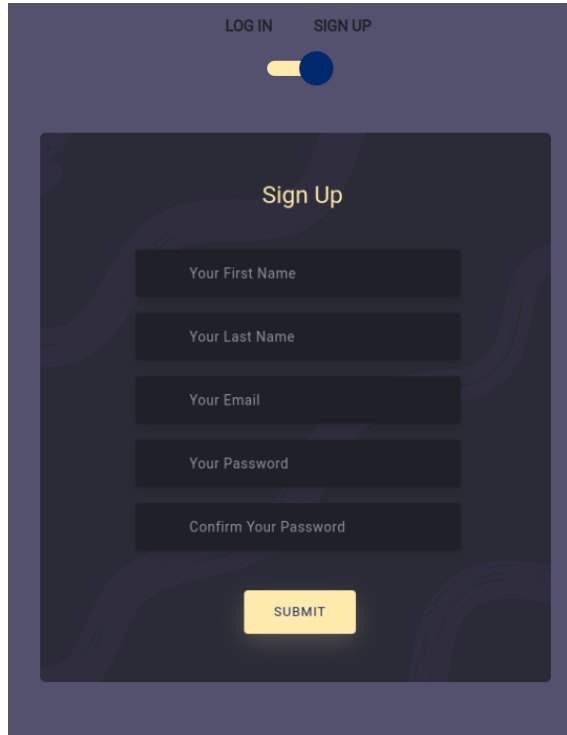
FRONTEND : partie Administrateur

- Authentification
- CRUD user



DEMARCHE

Login / Register



LOG IN SIGN UP

Sign Up

Your First Name

Your Last Name

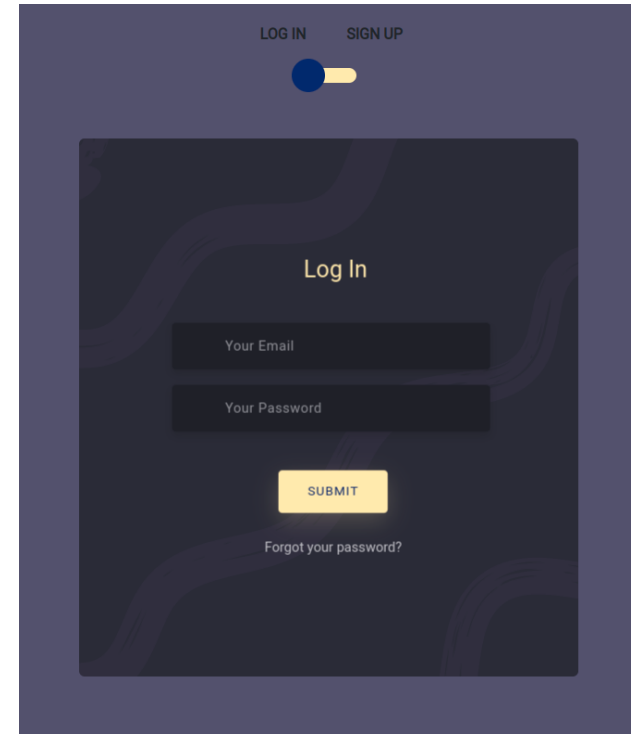
Your Email

Your Password

Confirm Your Password

SUBMIT

This is a dark-themed mobile app interface for a 'Sign Up' form. At the top, there is a toggle switch with 'LOG IN' on the left and 'SIGN UP' on the right; the switch is currently set to 'SIGN UP'. Below the toggle, the title 'Sign Up' is centered. The form consists of five stacked input fields: 'Your First Name', 'Your Last Name', 'Your Email', 'Your Password', and 'Confirm Your Password'. At the bottom of the form is a yellow 'SUBMIT' button.



LOG IN SIGN UP

Log In

Your Email

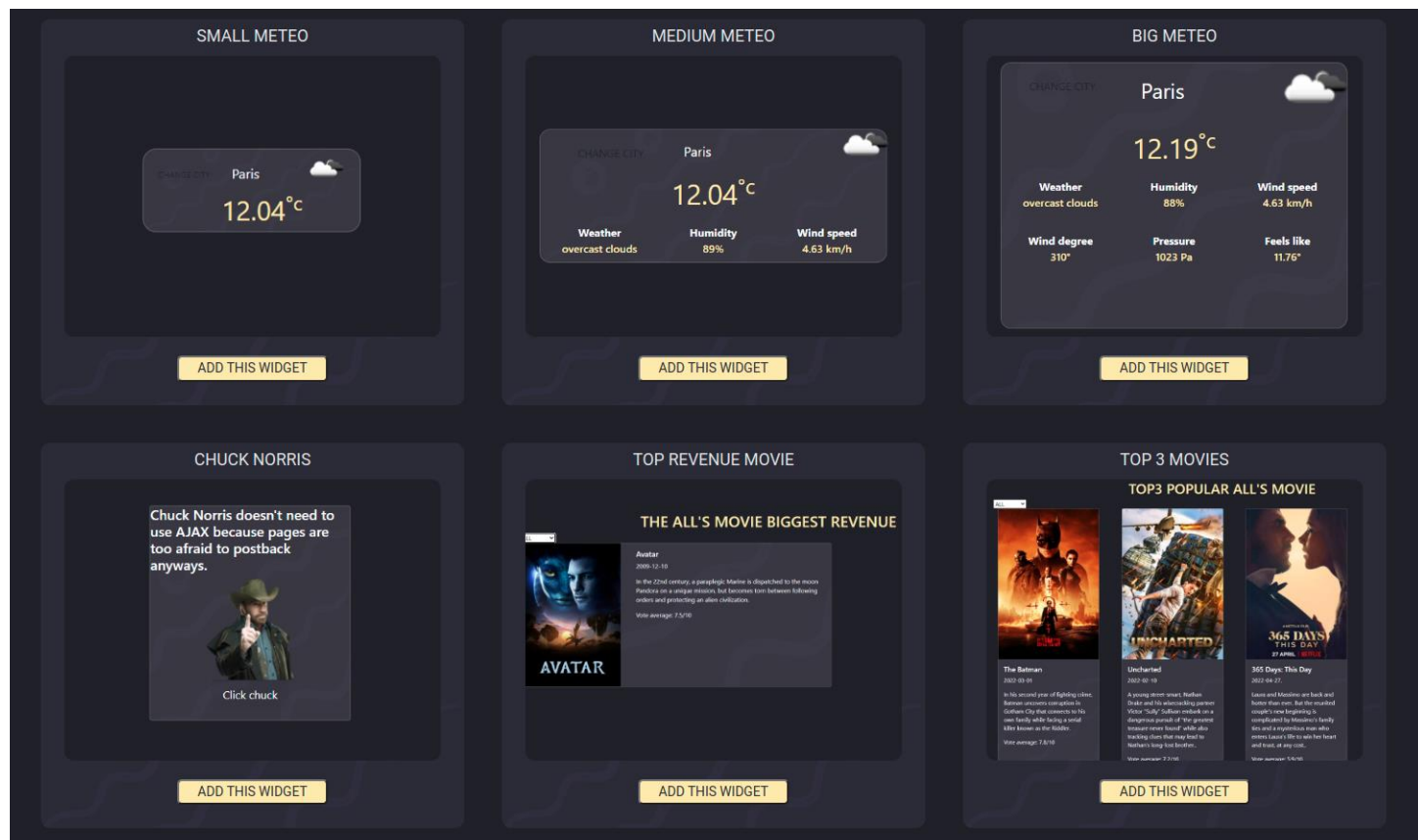
Your Password

SUBMIT

Forgot your password?

This is a dark-themed mobile app interface for a 'Log In' form. At the top, there is a toggle switch with 'LOG IN' on the left and 'SIGN UP' on the right; the switch is currently set to 'LOG IN'. Below the toggle, the title 'Log In' is centered. The form consists of two stacked input fields: 'Your Email' and 'Your Password'. Below these fields is a yellow 'SUBMIT' button. At the bottom of the form, there is a link that says 'Forgot your password?'.

Card double face
Signup / Signin



Ajout d'un Widget

Page Utilisateur

First Name : Théo

Last Name : BOULANGER

Email : theo.hortensys@gmail.com

Update your informations

Update your password

Delete your account

- Affichage des informations du user
- L'utilisateur peut modifier ses informations et / ou son mot de passe
- Il peut également supprimer son compte

Page Administrateur

- Visualisation de 3 KPI
- Affichage des utilisateurs
- Possibilité de modifier les informations et/ou le mot de passe des utilisateurs
- Suppression d'un utilisateur disponible
- Possibilité de créer un nouvel utilisateur

The screenshot displays the Admin Page interface. At the top, there are three KPI cards: 'TOTAL OF USERS' with a value of 2, 'TOTAL OF WIDGETS' with a value of 0, and 'AVERAGE WIDGETS NUMBER PER USER' with a value of 0.0. Below these is a 'USERS LIST' section with a 'Create New User' button. The table lists two users: 'Théo BOULANGER' (ID 1) and 'Admin ADMIN' (ID 2). Each user has an 'UPDATE PASSWORD' button and 'UPDATE' and 'DELETE' action buttons.

ID	FIRST NAME	LAST NAME	EMAIL	PASSWORD	ROLE	ACTIONS
1	Théo	BOULANGER	theo.hortensys@gmail.com	UPDATE PASSWORD	0	UPDATE DELETE
2	Admin	ADMIN	admin@admin.fr	UPDATE PASSWORD	1	UPDATE DELETE