

Just Stores Financials Analysis Report

Key Performance Indicators

Sales Current vs Last Year

92.31M✓

Last Year: 26.42M (+249.46%)
2014

Profit Current vs Last Year

387.85M%!

Last Year: 13.02M (-70.2%)
2014

Discount Current vs Last Year

387.85M%•

Last Year: 7.06M, 2.15M
2014

Profit Margin Current vs Last Year

14%!

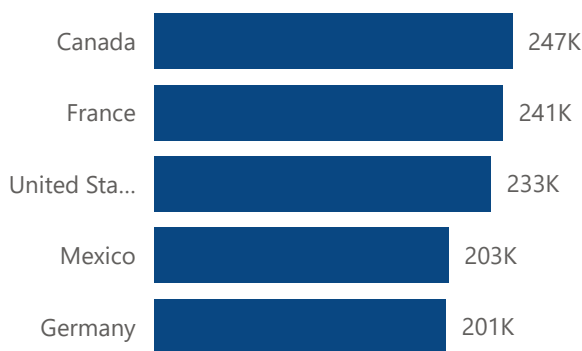
Last Year: 0.15 (-3.97%)
2014

Orders Current vs Last Year

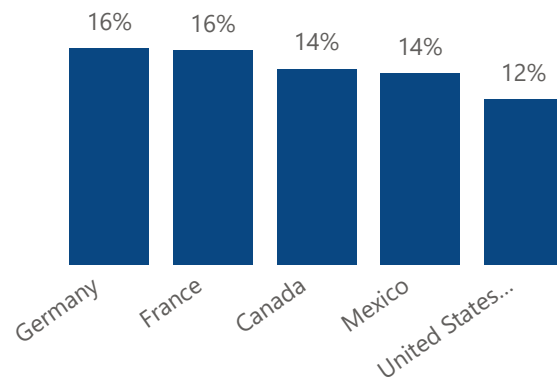
861132✓

Last Year: 264674 (+225.36%)
2014

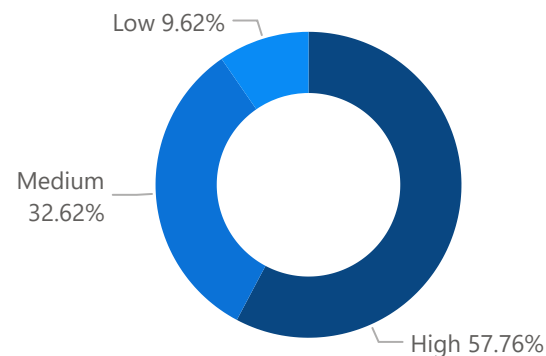
Orders by Country



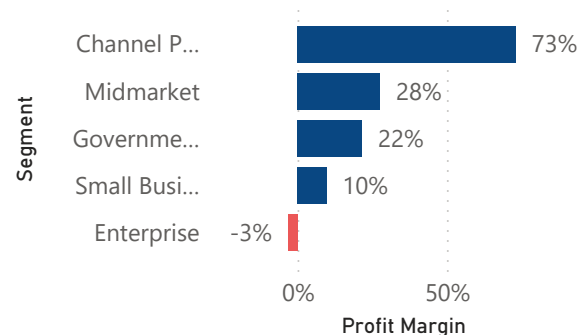
Profit Margin by Country



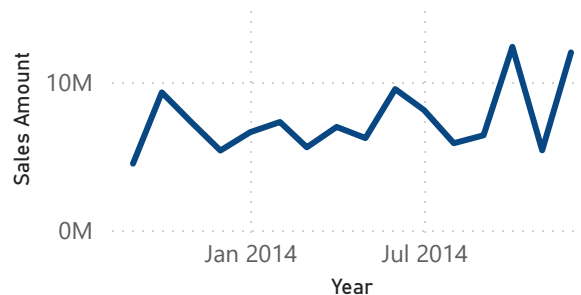
Discount offered by Discount Band



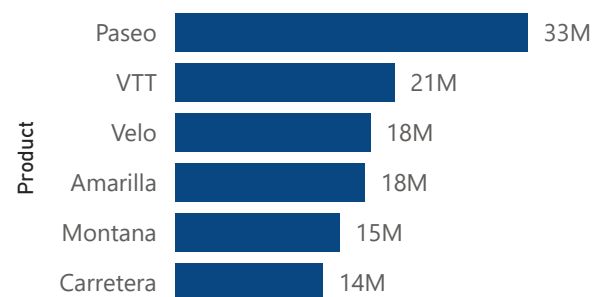
Profit Margin by Segment



Sales Amount by Year, Quarter, Month and Day



Sales Amount by Product



Segment	Profit Margin
Small Business	10%
VTT	11%
Velo	7%
Paseo	11%
Montana	11%
Carretera	9%
Amarilla	9%
Midmarket	28%
VTT	27%
Velo	26%
Paseo	29%
Montana	29%
Carretera	28%
Amarilla	26%
Government	22%
VTT	22%
Velo	22%
Paseo	21%
Montana	20%
Carretera	23%
Amarilla	22%
Total	14%