

COMPREHENSIVE ORDER TRACKER

Total Revenue

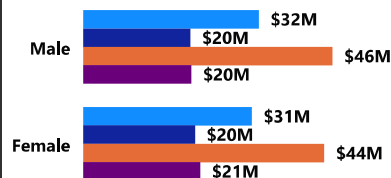
Total Price

Total Items

Total Discount

REGIONAL GENDER ANALYSIS

Midwest Northeast South West

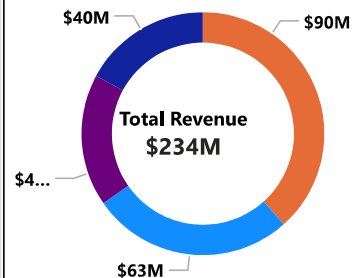


MONTHLY ANALYSIS


order_month	Total Revenue
April	\$36,698,561
August	\$20,521,811
December	\$57,666,990
February	\$4,404,198
January	\$7,141,194
July	\$19,037,457
June	\$24,645,104
March	\$25,161,516
May	\$10,056,620
November	\$11,485,010
Total	\$233,650,194

REGIONAL OUTCOMES

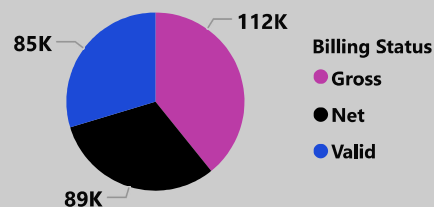
South Midwest West Northeast



DAILY ANALYSIS



Total Items by Billing Status



TOTAL PRICE

\$244M

TOTAL ITEMS

286K

TOTAL DISCOUNT

\$20M

TOTAL REVENUE

\$234M

Regional Price Trends by Payment Method

payment_method	Midwest	Northeast	South	West	Total
Easypay	\$15,719,312	\$9,899,693	\$20,980,639	\$9,885,963	\$56,485,607
easypay_voucher	\$14,087,797	\$9,062,813	\$19,502,804	\$9,879,819	\$52,533,233
bankalfalah	\$11,309,150	\$7,462,206	\$16,823,365	\$7,486,008	\$43,080,729
Payaxis	\$9,375,858	\$6,621,954	\$14,309,692	\$6,608,241	\$36,915,745
cod	\$8,454,385	\$4,935,886	\$11,684,672	\$5,523,753	\$30,598,696
Total	\$65,585,104	\$42,109,378	\$92,473,822	\$43,661,621	\$243,829,925

Total Revenue by age bracket

